# BARODA UTTAR PRADESH GRAMIN BANK

# TENDER DOCUMENT

### FOR

# INTERIOR FURNISHING ELECTRICAL, DATA WORK FOR BRANCHES KURRIYA, CHURRASAKATPUR, BISALPUR AT DISTRICT PILIBHIT

## **REGIONAL OFFICE**

SHAJHANPUR(Dist) UTTAR PRADESH.

Date of Issue : - 28/02/2020.

**Date of Submission** :- 14/03/2020 Up to 3:00 PM.

#### **ARCHITECTS**

M/S MOHIT & ASSOCIATES
L-2/554 VINEET KHAND, GOMTI NAGAR, LUCKNOW

MO-9582218092

NOTE- FOR FURNITURE WORK ONLY BANK'S EMPANELED CONTRACTOR'S CAN PARTICIPATE IN THIS TENDER

#### IMPORTANT SCHEDULES

DATE OF ISSUE OF TENDER : 28.02.2020

LAST DATE OF RECEIT OF

TENDER : 14.03.2020 till 15.00 hrs

DATE OF OPENING OF TENDER: 14.03.2020 at 16.00hrs at RO, Shajhanpur.

EARNEST MONEY : Branches

Kurriya-Rs-4000 ,Churra Shakatpur

Rs-3500,Bisalpur Rs-4000

INITIAL SECURITY DEPOSIT : 2.5% of the accepted Value of the Tender,

Including Earnest Money.

SIGNING OF AGREEMENT : Within 2 days of issue of letter of intent/ order

COMMENCEMENT OF WORK : Within 5 days of issue of letter of intent/ order

PERIOD OF COMPLETION : 30 days from the date of issue of letter of

Intent /order (Including holiday & Sunday)

LIQUIDATED DAMAGES : RS 5,000 per week, subject to a max. of 7.5%

Of the accepted Contract Sum.

PERIOD OF RUNNING BILL : Fortnightly

RETENTION MONEY/DEPOSIT : 10 % of Gross Value from Each running Bill

**REFUND OF SECURITY & RETENTION** 

DEPOSIT : a) Initial Security Deposit- to be released within

14 days of requesting the bank after obtaining the

certificate of completion.

b) Retention Money – to be refunded 14 days

after giving in writing a request after End of Defects

Liability Period.

INCOME TAX DEDUCTION : At the Prevailing Rates from each bill

DEFECTS LIABILITY PERIOD : 12 months after completion of Works

PERIOD OF FINAL MEASUREMENT 3 weeks from completion/ date of submission of Final

Bill, whichever is later.

#### SECTION - I

### INVITATION TO TENDERERS SECTION- I

Sealed tenders on item rate basis are invited in the prescribed form by the R.M, Baroda Uttar Pradesh Gramin Bank.

Tender No.	Name of Work	<b>Earnest Money Time of Completion</b>
CON/BGB/SPN/FUR-	Furnshing work	Branches - 30 days (Including holiday & Sunday)
		Kurriya-Rs-4000,
		Churra Shakatpur Rs-3500 ,Bisalpur Rs-4000

1.2 The work as detailed in this tender shall be executed and completed in all respects within the stipulated period in accordance with the Tender Document, Bill of Quantities, Drawings and Instructions, to the satisfaction of the Architects and the Employers.

The tenders is required to deposit for branches at **Kurriya-Rs-4000**, **Churra Sakatpur Rs-3500**, **Bisalpur Rs-4000** - as **Earnest Money** along with the tender in the form of crossed<sup>n</sup>Demand draft payable at **Shajhanpur**, in favor of **Baroda UttarPradesh Gramin Bank**. The earnest money will be refunded without any interest to the unsuccessful tenderers.

- 1.3 Tenders filled in the prescribed form should reach the office of RM, Baroda Uttar Pradesh Gramin Bank latest by Date -14.02.2020, 15.00 hrs., in sealed covers and super scribed with the name of the work and the tender No. They would be opened on the same day at 16.00 hrs. in the presence of contractor/ Authorized representative with Bank officers.
- 1.4 Rates must be quoted for complete work at site, inclusive of all costs, taxes, any other charges etc. All charges like Sales tax, Works Contract tax, E.S.I charges etc would be borne by the contractor and Employer will not entertain any claim whatsoever in this respect.
- 1.5 The tenders shall remain valid for acceptance by the Employer for a period of 3 months from the date of opening the tenders.

1.6

- The Security amount and The Retention Money will be refunded without any interest. As per the schedule mentioned.
- 1.7 The **Defects liability period** will be 12 months from the date of completion of Work. Any defects found during this period in the various jobs executed by the contractor will have to be rectified by him, without any extra charges. Incase the Employer finds that the contractor has not carried out the rectification, then he is at a liberty to get the same executed by another contractor and adjust the amount spend from the Security Deposit of the main contractor.

- 1.8 The earnest money of the successful tenderers will be forfeited in the event of his refusal/delay in starting the work. The Decision of RM, Baroda Uttar Pradesh GraminBank will be final in this.
- 1.9 Tender documents (complete) duly filled and signed by the tenderers shall be submitted as the tender for the work.
- 1.10 The Baroda Uttar Pradesh Gramin Bank and the Architects, M/s Mohit& Associates do not bind themselves to accept the lowest or any tender, or to assign any reason thereof and also reserves the right of accepting the whole or part of the tender. The tenderers in such an event will be bound to perform the contract at the same rates as quoted in the tender for various works. Any item is liable for alteration at the discretion of the Architect & the Employer, if required.
- 1.11 Canvassing in any form in connection with the tender is strictly prohibited and the tenders submitted by the contractor who resorts to canvassing in any form will be liable for rejection.
- 1.12 The tendering firms, in case the tenderers is a partnership firm, shall submit the tender signed by all the partners.
- 1.13 On acceptance of the Tender, the Contractor shall intimate the name of his accredited representative who would be responsible for taking instructions from the architects and carrying out the works.
- 1.14 The successful tenderers will extend full co-operation with other contractors appointed by the employer, so that the work shall proceed smoothly. The main responsibility of the overall completion of the work in time will lie with the Furnishing Contractor.
- 1.16 The successful tenderers will need to sign the agreement, three sets, on stamp paper of Rs 100/- only. Tenderers failure to make such an agreement within the stipulated timeframe will amount to non- acceptance on his part. In this case the Employer will have the right to revoke the acceptance of tender without any further notice to the tenderers.

#### **SECTION – II**

#### INSTRUCTIONS TO TENDERERS

#### SECTION \_ II

2.1 The tenderers are advised to visit and inspect the site at his own cost and responsibility and to secure all necessary information which may be required for completing the tender. Ignorance

of site conditions or local information shall not be considered as an excuse for non-performance of the contract or any increase in the rates quoted by him.

- 2.2 The tenderers shall examine carefully all the tender documents consisting of :
  - Invitation to Tenderers
  - Instructions to Tenderers
  - General and Special Conditions of Contract
  - Bill of Quantities
  - Set of Drawings

All the above shall form Part of the agreement.

- 2.3 Time is the essence of contract and the tenderers are required to complete the works in all respects to the satisfaction of the Architect & the Employer within the stipulated time.
- 2.4 The tender should contain the rates & the amount (both in figures and words), in the prescribed column of the BOQ. All the items should be totaled up in the end. All corrections should be duly attested by the tenderers. Incase of any discrepancy between rates and amounts, the lower value will be taken for the finalizing of the tender amount.
- 2.5 It shall be clearly understood that the rates quoted in the tender are to be, for complete work at site, as per the instructions to Tenderers, Conditions of Contracts, Specifications and Drawings and also for all such works as become necessary for proper completion of works, although specific mention thereof may not have been made in the specifications or drawings of tender documents. The rates shall be firm and not subject to cost escalation on account of labor and material conditions or any other reason whatsoever.
- 2.6 The tenderers shall use only the form issued with this tender to fill up the rates.
- 2.7 Every page of the tender shall be signed on the left hand side bottom corner.
- 2.8 The Contract will be governed by the Indian Contract Act, Indian Sale of Goods Act and all other relevant Laws. All payments due to the contractor under the contract will be made in Indian Rupees Currency.

#### **SECTION -III**

#### FORWARDING LETTER

SECTION III	- FORWARDING LETTER
FROM	

-----

-----

TO. RM

Baroda Uttar Pradesh Gramin Bank Regional Office

Raibareli

Ref: Tender No. CON/BGB/ SPN /FUR

Dear Sir,

With reference to the tender invited by you, I/we hereby offer to perform, provide, execute and complete the works in conformity with conditions of contract, drawings and specifications for the respective items of schedule of quantities attached hereto.

I/we have satisfied ourselves as to the location and prevailing conditions of the site, and have read carefully the Articles of Agreement, Conditions of Contract, Specifications, General and Special Conditions, Technical Specifications, etc. I/we understand that the works are to be completed within ---days from the date of issue of letter of Intent/ Order and fully understand that time will be the essence of the contract.

I/ we enclose a demand draft for branches at Kurriya-Rs-4000, Churra Shakatpur Rs-3500,Bisalpur Rs-4000, drawn on ------, payable at Shajhanpur, in favor of Baroda Uttar Pradesh Gramin Bank as Earnest Money and fully understand that this amount will not bear any interest.

I/we agree to keep the offer open for 90 days from the date of opening the tender.

Should this tender be accepted in whole or part, I/we herby agree to abide by and fulfill all the terms and conditions annexed hereto.

All the terms and conditions of tender have been fully read by me/us. I/we accept the same and sign hereunder in token of their acceptance.

We further enclose the following documents:-

- i) Partnership deed, Article of Association and Power of Attorney, as applicable. We agree that no change will be made in these documents without prior approval of Baroda Uttar Pradesh Gramin Bank
- ii) Tender document Duly signed.
- iii) Details of my firm
- iv) Latest ITCC

Name of Partners/ Directors Yours Faithfully	
Signature of Tenderers wi	th
Official Stamp.	
Date	

## SECTION -IV

## GENERAL CONDITIONS OF CONTRACT

## **SECTION IV**

## 4.1 <u>DEFINATIONS</u>

In this contract, the following words and expression shall have the meaning thereby assigned to them unless the contract ascribed a different meaning

- a) **Employer** means Baroda Uttar Pradesh Gramin Bank and includes their authorized representatives to deal with any matter on their behalf.
- b) **Employer- in charge** means the person appointed by the Employer and notified to the Contractor to be in charge of the project
- c) Clerk of Works means any Engineer appointed by the Employer to perform the duties of Resident Engineer, limited to Supervision of Work and notified to the Contractor to be in charge of the project
- d) **Architects** means the Architects Employed by Baroda Uttar Pradesh GraminBank to give consultancy.
- a) **Contractor** means the individual, firm or Company with whom the contract is entered into and includes the heirs, executors, or successors.
- b) The expression **Contract** means the document forming the Tender and acceptance thereof and included all the sections of the tender including BOQ and set of drawings.
- c) **Tender** means the offer made by an individual or firm or company for execution of the works.
- d) **Acceptance of Tender** means the letter from the Employer communicating to the tenderer the acceptance of this tender and include the advance acceptance of his tender.
- e) **Drawings** means the drawings referred to in the tender documents including any modifications of such drawings approved in writing by the Architect or his representative and such other drawings as are made from time to time and furnished by the contractor and approved by the Architect.
- f) **Site** means the actual lace as described in the tender at which the execution of works is to be done with the surrounding areas.
- g) **A Week** shall mean 7 days without regard to the number of Hrs worked in a day in that week.
- h) **Specifications** means standard specifications for works and materials brought out in the tender, and added to or superseded by special specifications. In absence of any specifications for any item of work the relevant specifications in CPWD or IBA works Manual shall be followed and work be executed accordingly.

#### 4.2.1 EXTENT OF CONTRACT

The contractor shall supply at his own cost all the materials like ladders, scaffoldings, temporary works that may be required for the proper execution of the works, whether original, altered or substituted works. The contractor shall also supply survey instruments and other materials necessary for purpose of setting out of works and assisting to the measurements or examination at any time.

The contractor shall also provide a sufficient portion of fencing and lights required to protect the public from accidents and shall be bound to bear any expenses of defense brought by any person for injury sustained owning to neglect of the above precautions, and to pay any damages and costs which may be awarded in any such suit, action or proceedings to any such person. In no case the Employer shall be a party to any such claim and the Contractor shall indemnify the Employer against any claim for any person on this account.

#### 4.2.2 Sufficiency of Tender

The Contractor shall be deemed to have satisfied himself before tendering as to the correctness and sufficiency of his tender for the works and his prices for the work which shall cover all his obligations under the Contract and all matters and things necessary for the proper completion and maintenance of the work.

#### 4.2.3 **Sub- Letting of Contract**

The contractor shall not assign the contract or any part thereof to any other party without the prior written consent of the Employer.

#### 4.2.4 Power to Make alterations

Architect shall have the powers to make any alterations or additions to the stipulated specifications, drawings, designs and instructions that he may feel necessary or advisable during the progress of the work. The contractor shall have no claim for compensation on account of such alterations or additions. The contractor shall be bound to carry out the work in accordance with any instructions which may be given to him in writing signed by the Architect and such alterations shall not invalidate the Contract, and any additional work which the Contractor may be directed to do in the manner above specified as part of the work shall be carried out by the contractor.

The time for completion and Costs of such additional works shall be extended in proportion to the original contract. The certificate of the Architect shall be conclusive as to such proportions.

#### 4.2.5 Works subject to approval of Architect

All works to be executed under the contract shall be subject to approval of the Architect who shall be entitled to direct at what points and in what manner they are to be commenced.

#### 4.2.6 Urgent repairs and Urgent Works

If by any reason, during the execution of the work or during the defects liability period, any works or repair become urgently necessary and the Contractor is unable / unwilling to do such work immediately, then the Employer may get the same done on their own and deduct the cost thus incurred from the funds due to the contractor.

#### 4.2.7 Clearance of Site

The Contractor shall have to remove all Malbaa from site of work, dirt and dust, etc. before handing over the works to the Employer. The works shall not be treated as complete in all respects unless these requirements are fulfilled.

In the event the Contractor failing to do so the architect and the employer shall have the right to get the site cleared at the contractors risk and cost.

#### .4.2.8 Protection of Trees and Shrubs

Trees and Shrubs designated by the Architect shall be protected from damage during course of the work and the earth level shall not be changed within three feet of such trees.

#### 4.3 <u>ARCHITECTS STATUS AND DECISIONS</u>

- a) The Architect shall have General supervision & direction of Works. He has authority on behalf of the Employer to stop the work whenever such stoppage may be necessary to ensure proper execution of the works. The Architect shall be the interpreter of the conditions of Contract and the judge of its performance.
- b) The Architect within reasonable time make decisions of all claims of the contractor and all other matters related to the execution ands progress of work.

The decision of the Architect with respect to all or any of the following matters shall be final

- i) Variation/ Modification of the Design
- ii) Quality and Quantities of Works Executed
- iii) Discrepancies in the drawings and Specifications
- iv) Opening up for inspection of any work covered up.
- v) Amending of any defects occurring under Defects Liability Period
- c) The Contractor shall on the report of the Architect immediately dismiss from the works within 24 hrs any person employed thereof by him who may in the opinion of the Architect/ Employer be incompetent/ misconducts himself.

#### 4.4 DIRECTIONS REGARDING DRAWINGS & DESIGN

- a) After signing the Contract, the Contractor will be given three sets of drawings free of charge. Additional copies if required would be made at his own costs. One set of the drawings shall be kept at the site by the contractor and available to Architect/ his representative at all times.
- b) Further drawings and Instructions including revisions, as the Architect may furnish to the contractor shall form part of this contract.
- Only figured dimensions and detailed drawings shall be followed. The
   Contractor shall verify all dimensions in the field before any work is
   Commenced and obtain instructions of the Architect incase of any discrepancy.

#### 4.4.2 Action where no specifications

In case of any work for which there are no specifications in the contract, such works shall be carried out in accordance with the directions of the Architect.

#### 4.5 DIRECTIONS FOR EXECUTION OFWORKS

#### 4.5.1 **Setting Out**

The Contractor shall be responsible for the true and proper setting out of works. If at any time during the progress of the work any error shall appear in any part of the work, the Contractor shall rectify the errors. The checking of any setting out by the Employer/ Architect shall not in any way relieve the contractor of his responsibility for the correctness thereof.

#### 4.5.2 Engagement of labor

The Contractor shall employ labor in sufficient numbers to maintain the required rate of progress and Quality of work. No child labor will be employed by the Contractor.

The contractor shall comply with all the provisions of Minimum wages Acts, Industrial Disputes Acts, ESI Acts.

The Contractor shall indemnify the Employer against any payment to be made under And for observance of the Regulations aforesaid without prejudice to his right to claim Indemnity from his sub- contractors.

The contractor shall provide at his own cost for the protection of the works and for the Safety of those employed on works or the Public.

#### 4.5.3 Water and Power Requirements

All arrangements for water and Power required shall be made by the Contractor at his own costs and nothing extra on this account shall be paid to him. Similarly filtered water required for drinking purposes for the laborers shall also be arranged by the Contractor at his own cost.

The contractor shall make necessary arrangements for procuring petrol/ diesel for machinery or for Power generation to ensure uniform progress of work in the event of Power failure.

No extension of time of completion of the contract shall be allowed on account of Power failure.

### 4.5.4 **Disruption of Progress**

The Contractor shall give written notice to the Architect whenever progress of work likely to be delayed. The notice shall include details of the drawings or order required and of why and when it is required and of any delay likely to be suffered if it is late.

If for any reason, within reasonable time, the Architect is unable to give directions, and the work suffers, then the Architect shall take such delay into account in determining any extension of time to which the Contractor is entitled.

#### 4.5.5 **Rectification of Defects**

If it appears to the Architect that any work has been executed with imperfect workmanship or inferior material, then the Contractor shall rectify/ reconstruct the part so specified.

#### **4.5.6 Samples**

Samples of all materials to be used in works, shall be submitted for approval to the Architects, within four days of commencement of Contract.

The costs for preparing samples will be borne by the contractor.

#### 4.5.7 **Inspection Of Works**

All works in execution stage or executed shall be open to inspection and supervision of the Architect/ his representatives. During the Visit of the Architect, the Contractor or his representative should be available on site.

#### 4.5.8 **Preparation of Program Schedule**

The contractor, in consultation with the Architect shall prepare a program schedule of the various activities, before commencing of the works.

#### 4.5.9 Extension of Time for Completion

If the contractor shall desire an extension of the time for completion of the work, on his having been unavoidably hindered in its execution or on any other ground, he shall apply in writing to the Architect within 3 days of occurrence of such hindrance and the extension he so desires.

The Architect, in consultation with the Employer shall, if, in his opinion will authorize such extension of time as may be proper.

#### 4.5.10 Liquidated Damages For Delay

The time and Date stipulated in the contract for the completion of the work shall be deemed to be the essence of the contract. If the contractor fails to carry out the works within the stipulated time or the extended time if given, then he shall pay to BARODA UTTAR PRADESH GRAMIN BANK a sum of Rs 5,000/- per week as Liquidated damages, for the period the works remain unfinished. The total amount of such a penalty shall not exceed 7.5% of the total Contract Price.

#### 4.5.11 **Defects Liability Period**

The Contractor shall be responsible to make good and remedy at his own expense within such period as may be stipulated by the Employer any defects which may develop or may be noticed before the end of 12 months from the Certified Completion date and intimation of which has been send to the contractor within 7 days of the expiry of the said period.

If the Contractor, while rectifying the above defects, damages any other area of the site, will make good the related defects also at his own expense. In case he does not do so then the same would be got done by the Employer and expenses would be deducted from the amount due to the contractor.

#### 4.6 MEASUREMENTS AND PAYMENTS

4.6.1 A bill supported with measurement details shall be submitted by the contractor Fortnightly to the Architect for all works executed and the Architect or his Representative shall verify the requisite measurements. All bills shall be submitted in Triplicates.

All such intermediate payments to the contractor shall be regarded as payments by way of advance against the final payment and not as payments for works actually done and completed and shall not preclude the requiring of bad and imperfect work to be rectified or considered as an admission of due performance of the contract.

Income tax deductions will be made as per the prevailing rates from the contractor's on account bills.

#### 4.6.2 Final Bill

Final bill supported with consolidated measurements of the full work executed shall be submitted by the contractor, the same will be verified by the Architect within Three weeks of Completion of Works.

After Verification, the Architect will give seven days notice to the Contractor to Countersign the bill as a token of acceptance or intimate in writing his intention to dispute. If the Contractor fails to take appropriate action within the prescribed period as above, then the bill finalized by the Architect shall be final and binding on the Contractor.

#### 4.6.3 Claim for Interest

No Claim for interest will be entertained by the Employer, with respect to any money balances as lying with the Employer.

#### 4.6.4 Rates For Extra, Additional, Altered or Substituted works.

The rates for additional, altered or substituted work shall be worked out in accordance with the following provisions, in their respective order.

- i) If rates for similar works are directly available in the Contract for the work, the contractor is bound to carry out at the same rates as available in the contract.
- ii) If rates are not directly available in the contract, then they will be derived from the rates for a similar class of works as are specified in the contract.
- iii) If the rates cannot be determined, then the Contractor shall submit a detailed cost analysis as per market rates for same. The Architect will settle such claims.

#### 4.7 GUARANTEES

#### 4.7.1 Quality Of Work

The Contractor shall guarantee that the materials and workmanship are the best of their respective kinds for the service intended and that all items of work will be free from all inherent defects in workmanship and materials. He shall also guarantee that the works will not fail in any respect due to quality of materials, workmanship and method of construction.

The Specifications assume a proper degree of Skill on the part of the Contractor and Workmen Employed. The Contractor shall consult the Architect, whenever in his judgment variation in the methods of Construction or in the quality of material would be beneficial or necessary to fulfill the guarantee called for. Such variations may be made by the Contractor, only when authorized by the Architect.

#### 4.7.2 Cost of Execution of work or repair, etc.

All works of repair shall be carried out by the contractor at his own expense if the necessasity thereof shall in the opinion of the Architect be due to the use of materials or workmanship not in accordance with the contract or on account of neglect or failure on the part of the contractor to comply with any obligation expressed or implied on the contractor's part under the contract.

#### 4.7.3 Remedy on Contractor's failure to carry out the works required.

If the contractor shall fail to do any such work as the aforesaid required by the Architect. The Employer shall be entitled to carry out such works at the contractor's own cost and recover the same from any money that may become due to the contractor.

#### 4.7.4 Contract Valid during Guarantee Period

This contract shall remain valid and in force until the expiry of Guarantee Period.

### 4.8 <u>RESCINDING/ TERMINATE CONTRACT</u>

- 4.8.1 In any case under any clause of this contract, the contractor has rendered himself liable to pay compensation amounting to whole of his retention deposit in hands of Employer, the Architect in consultation with the Employer, on his behalf shall have power to adopt any of the following courses
  - a) To rescind the contract (of which rescission notice in writing to the contractor shall be conclusive evidence)
  - b) To employ a contractor paid by the Employer and to supply materials to carry out the work or any part of the work, debiting the contractor with the cost of the labor and the price of the materials.
  - c) To measure up the work of the contractor and to take such part of the work of the contractor as shall be unexecuted out of his hands and to give it to another contractor to complete. In this case any expense which may incur in excess of the sum which would have been paid to the original contractor, if the whole work had been executed by him, shall be borne and paid by the original contractor and may be deducted from any money due to him by the Employer.

In the event of any of the above courses being adopted by the Architect, the Contractor will have no claim to compensation to any loss sustained by him.

#### 4.8.2 **Termination Of the Contract**

If at any time after the commencement of the work the Employer for any reason whatsoever not require the whole or part thereof as specified in the tender to be carried out, Architect shall give notice in writing of the fact to the Contractor who

shall have no claim to any payment or compensation whatsoever on account of any profit or advantage which would have derived from the execution of the work.

#### 4.8.3 Jurisdiction

The contract and its operation shall be governed by the laws of India, for the time being in force. The contract shall deemed to have been entered into at R.O. Shajhanpur.

#### 4.8.4 **Bye Laws and Local Authorities**

The contractor shall conform to the provisions of any Govt. Acts and regulations of Local Authorities. Contractor would pay all charges and fees for towards Stacking, etc. The Contractor shall keep the Employer indemnified against all penalties and liabilities incurred in connection with the said contract.

The contract will be governed by the Indian Contract Act, Indian Sales Act and all other relevant laws.

#### 4.8.5 **Arbitration**

All disputes related to the said contract shall be referred to the arbitration of the person appointed by the Employer. All rules will be subject to Arbitration Act 1940, or any statutory modification or re- enactment thereof.

It is a term of the contract that if the Contractor does not make any demand for arbitration in writing within 30 days of receiving the intimation from the Employer that bill has been certified for Payment, the claim of the contractor will deemed to have been waived absolutely bared and the Employer shall be discharged and released of all liabilities under the contract.

#### **SECTION -V**

#### FORM OFAGREEMENT

Made at... day of..... between Baroda Uttar Pradesh Gramin Bank, Regional Office, Shajhanpur (hereinafter referred to as the Employer which expression shall include their heirs, executors, administrators and assigns) of the one part and

which expression shall include their heirs, executors, administrators and assigns) of the other part.

Employer is desirous of furnishing Works for branches at **Kurriya-Rs-4000, Churra Shakatpur Rs-3500, Bisalpur Rs-4000 District Pilibhit** R.O- Shajhanpur

has caused drawings and specifications describing the work to be done to be prepared by M/s Mohit& Associates

as their Architects.( hereinafter referred to as the Architects)

The said drawings and Specifications and the Price Schedule of Quantities have been signed by both the parties and the contractor has agreed to execute upon.

#### NOW IT IS HEREBY AGREED AS FOLLOWS

- In consideration of the said contract, payments to be made to the contractor as hereinafter
  provided he shall upon and subject to the said conditions execute and complete the works
  shown upon the said drawings and such further detailed drawings as may be furnished to
  him by the said Architects and described in the specifications and the said Priced Schedule
  of Quantities.
- 2. The Employer shall pay the Contractor such sums as shall become payable hereunder at the times and in the manner specified in the said conditions.
- 3. The said Contract comprises the building above mentioned and all subsidiary works connected there within the same site as may be ordered to be done from time to time by the said Architects even, though such works may not be shown on the Drawings or described in the said Specifications or the Priced Schedule of Quantities.
- 4. The Employer through the Architect reserves to himself the right of altering the drawings and nature of the work and adding to or omitting any items of work or of having portions of the same carried out otherwise and such alterations shall be carried out without prejudice to this contract.
- 5. The Employer in consultation with the Architect reserves the right to exercise control on quality of work, check the measurements, approval of rates of extra or substituted items. The decision of the Architect shall be final and binding in this regard.
- 6. The following documents shall be deemed to form and construed as part of this agreement along with the amendments, negotiated and confirmed in various subsequent letters exchanged as mentioned hereinafter and parties hereto will respectively abide by and submit themselves to the Conditions and Stipulations and perform the agreement on their parts respectively in such conditions contained
  - a) Notice inviting Tender
  - b) Instructions to Tenderers
  - c) General Conditions of Contract

	<ul> <li>d) Special Conditions of Contract</li> <li>e) Technical Specifications</li> <li>f) Schedule of Quantities</li> <li>g) Employers letter dated To the Contractor awarding the Contract</li> <li>h) Contractors letter dated to the Employer in acceptance of the award of Contract</li> </ul>
7.	All dispute arising out of or in anyway connected with the agreement shall be deemed to have arisen at Shajhanpur, the Court in Shajhanpur shall have jurisdiction to determine the same.
8.	The several parts of this contract have been read to us and fully understood by us.
	Witness our hand this day of2020
Witness 1)	SIGNED BY THE SAID EMPLOYER
2)	
Witness 1)	SIGNED BY THE SAID CONTRACTOR
2)	
SECTION	N –VI SPECIAL CONDITIONS OF CONTRACT
SECTION	

6.1

**Insurance for Works** 

The contractor before commencing on execution, without limiting his obligation shall insure the works against all acts of God, at his own costs and keep them insured till the completion of the project, in the joint names of the Employer and the contractor, for the full amount of the Contract.

The Contractor shall deposit the policy and receipt for the premiums with the Employer within 7 days from the date of signing of the contract. Incase the Contractor fails to do so, then the Employer can make the required Policy and deduct the amount from the Contractors amount due.

### 6.2 Insurance in respect to damage to persons and property

The contractor shall be responsible for all injury to persons, animals or things and for all structural and decorative damage to property which may arise from the operation or neglect of himself or any other person employed by him.

The clause shall be held to include any damage to buildings whether immediately adjacent or otherwise. The Contractor shall indemnify the Employer and hold him harmless in respect of all and any expenses arising from any such injury or damage to persons or property.

The Contractor shall reinstate all damages of every sort mentioned, due to his contract work to the property of third parties.

The Employer shall be at liberty and is empowered to deduct the amount of any damage or compensation levied on him due to the negligence of the Contractor.

Such insurance will not limit or bar the liability and obligation of the contractor to deliver the works to the Employer complete in all respects as per the contract. Incase of loss or damage, the money payable under any insurance shall be received and retained by the Employer until the works are finally complete and such money shall then be credited to the Contractor in final settlement of accounts.

# <u>LIST OF APPROVED AND NOMINATED MANUFACTURERS / SUPPLIERS OF</u> <u>MATERIALS FOR BARODA GRAMIN BANK AT SHAJHANPUR, UTTAR PRADESH.</u>

S.NO.	MATERIALS	APPROVED BRANDS
1	False Ceiling & Cornices	India Gypsum
2	AluminiumFram	Jindal,Indal
2	Wood Framework: All wood must be well seasoned, free from knots, other defects.	Meranti (seasoned) with two coats of wood preservative
3	Wood skirting /mouldings, Lipping /beading	Steam beech/ Mahogany/ Teak wood
4	BWP Marin Ply wood(IS: 710)	Green ply/Archid/Century
5	Laminate	Century/Archid/Greenlam/Sunmica
6	Veneer	Century/Archid/Greenlam
7	Wood Preservative	STP- Pentaphene pale / Termination Tor(Pidilite)
8	Adhesive	Fevicol SH (Pidilite) / Araldite/SR- 998/Century – SH
9	Door Closer	Dorset/ ozone/opel
10	Floor Spring	Dorma/ozone
11	Door Lock	Ozone /Dorset/golden/Godrej
12	Drawer Lock	Ozone /Dorset/golden /Godrej
13	Hardware	GKW
14	Hinges	Ozone /CIEF/Ebco
15	Screws	GKW/ Nettle fold
16	Carpet	Interface/ Shaw
17	Vertical blinds	MAC decor/Vista levolor
18	Sun Control Film	3M or equivalent
19	Soft Board / Display Board	Jolly board
20	Paints	Berger/ Asian/ Nerolac
21	Texture paint	Spectrum/ Oikos
22	Ceramic Tiles	Orientalbell ,Nitco, , Kajiria
23	Vitrified tiles	Orientalbell ,Nitco, , Kajiria
24	Glass & Mirror	Modi Guard/ Saint gobain, Ashai
25	Handle	Stainless steel finish Neki / Hassely/ Hattich
26	MDF Boards	Greenpanel max/ Archid/Merino
27	Wooden flooring	Green panel max, Archid, Pergo
28	PVC flooring	Armstrong/ Krishna vinyl
29	Sanitary fittings	Toto/ Roca/ Kohler/ Grohe / Jaquar
30		AFC/Monarch/PSL/SPACEWOOD/STEELCASE

The above material list is only indicative and equivalent material may be used. Prior Approval from Bank / Architect to be obtained for any material to be used at site.

# LIST OF APPROVED AND NOMINATED MANUFACTURERS / SUPPLIERS OF MATERIALS FOR BARODA GRAMIN BANK AT SHAJHANPUR.

S.NO.	MATERIALS	APPROVED BRANDS
1	PVC fittings	Polycab/ AKG / Precision
2	Wires – PVC insulated copper	Finolex/ Rallison/Polycab/Skytone
3	Cables (armored)	Gloster / Rallison / Havells
4	A.C Starter, Plug Socket	Crabtree / Northwest/ Legrand
5	Light & Power switch socket	Crabtree / Northwest /Philips
6	Telephone Socket	RJ-11 Crabtree/ Philips/MK
7	DB MCB	Legrand/ Hager/ Standard/ Schneider
8	MCB	Legrand/ Havells/ Hager/ Schneider
9	Telephone cable	0.51 Netco / Delton / National
10	Light fitting	PHILIPS/Wipro/Havells
11	Fuse Switch	L&T / Havell's
12	Telephone Connecter	Corn
13	Ceiling/ Wall fan	Crompton / Orient / Khaitan
14	Exhaust fan	Crompton / Orient / Khaitan
15	P.V.C tape	Steel Greep
16	Call bell	Max
17	Cable Lug	Dowell's
18	Cable gland	Brass heavy type good quality

Distribution board  L&T/ Havells, legrand  Reavy duty with ISI mark 16 SWG  Starter & single phasing preventer  SEIMENS  SPN, TPN, Sheet metal  Havell's / Legrand  SPP, TPN, Sheet metal  M.S Conduit 16 S.W.G  AKG / Polypack/Super/Precision  Pipe PVC (Rigid Conduit)  AKG / Polypack/Super/Precision  PVC Roll Pipe  Super Dalda or equivalent heavy guage  PVC Casing & Casing Fittings  Good quality heavy guage (colour white)  PVC Roll Pipe  Dowells  Terminals  Essen/Elmex  Burglar alarm  Godrej/ Globe detective  Schneider Electric/ Avaya  P.A. System  Bosch/ Ahuja  CCTV camera  Sony/ Bosch  CTV camera wiring  Crompton/ KEI  AC  Blue Star/ Hitachi/ Daikin Only Copper Coil (Minimum 3 Star rated)			
Starter & single phasing preventer  SEIMENS  22 SPN, TPN, Sheet metal Havell's / Legrand  23 Pipe Metal M.S Conduit 16 S.W.G  24 Metal Pipe Fittings Cast iron with thread & inspection cover  25 Pipe PVC (Rigid Conduit) AKG / Polypack/Super/Precision  26 PVC fitting for Rigid -Do-  27 PVC Roll Pipe Super Dalda or equivalent heavy guage  28 PVC Casing & Casing Fittings Good quality heavy guage (colour white)  29 Lugs Dowells  30 Terminals Essen/Elmex  31 Burglar alarm Godrej/ Globe detective  32 E-cat 6 Patch panel Schneider Electric/ Avaya  33 P.A. System Bosch/ Ahuja  34 CCTV camera Sony/ Bosch  35 CCTV camera Sony/ Bosch  36 UPS wiring Crompton/KEI  37 Aluminum ducting sheet Jindal/ SAIL  38 AC Blue Star/ Hitachi/ Daikin Only Copper Coil (Minimum 3 Star rated)	19	Distribution board	L&T/ Havells, legrand
22 SPN, TPN, Sheet metal Havell's / Legrand 23 Pipe Metal M.S Conduit 16 S.W.G 24 Metal Pipe Fittings Cast iron with thread & inspection cover 25 Pipe PVC (Rigid Conduit) AKG / Polypack/Super/Precision 26 PVC fitting for Rigid -Do- 27 PVC Roll Pipe Super Dalda or equivalent heavy guage 28 PVC Casing & Casing Fittings Good quality heavy guage (colour white) 29 Lugs Dowells 30 Terminals Essen/Elmex 31 Burglar alarm Godrej/ Globe detective 32 E-cat 6 Patch panel Schneider Electric/ Avaya 33 P.A. System Bosch/ Ahuja 34 CCTV camera Sony/ Bosch 35 CCTV camera wiring Crompton/KEI 36 UPS wiring Crompton/KEI 37 Aluminum ducting sheet Jindal/ SAIL 38 AC Blue Star/ Hitachi/ Daikin Only Copper Coil (Minimum 3 Star rated)	20	MS conduit	Heavy duty with ISI mark 16 SWG
Pipe Metal M.S Conduit 16 S.W.G  Metal Pipe Fittings Cast iron with thread & inspection cover  Pipe PVC (Rigid Conduit) AKG / Polypack/Super/Precision  PVC fitting for Rigid -Do-  PVC Roll Pipe Super Dalda or equivalent heavy guage  PVC Casing & Casing Fittings Good quality heavy guage (colour white)  PVC Roll Pipe Dowells  Terminals Essen/Elmex  Burglar alarm Godrej/ Globe detective  E-cat 6 Patch panel Schneider Electric/ Avaya  P.A. System Bosch/ Ahuja  P.A. System Sony/ Bosch  CCTV camera Sony/ Bosch  CCTV camera wiring Crompton/KEI  Aluminum ducting sheet Jindal/ SAIL  Blue Star/ Hitachi/ Daikin Only Copper Coil (Minimum 3 Star rated)	21	Starter & single phasing preventer	SEIMENS
Metal Pipe Fittings   Cast iron with thread & inspection cover	22	SPN, TPN, Sheet metal	Havell's / Legrand
25 Pipe PVC (Rigid Conduit) AKG / Polypack/Super/Precision  26 PVC fitting for Rigid -Do-  27 PVC Roll Pipe Super Dalda or equivalent heavy guage  28 PVC Casing & Casing Fittings Good quality heavy guage (colour white)  29 Lugs Dowells  30 Terminals Essen/Elmex  31 Burglar alarm Godrej/ Globe detective  32 E-cat 6 Patch panel Schneider Electric/ Avaya  33 P.A. System Bosch/ Ahuja  34 CCTV camera Sony/ Bosch  35 CCTV camera wiring Crompton/ KEI  36 UPS wiring Crompton/ KEI  37 Aluminum ducting sheet Jindal/ SAIL  38 AC Blue Star/ Hitachi/ Daikin Only Copper Coil (Minimum 3 Star rated)	23	Pipe Metal	M.S Conduit 16 S.W.G
26 PVC fitting for Rigid -Do- 27 PVC Roll Pipe Super Dalda or equivalent heavy guage 28 PVC Casing & Casing Fittings Good quality heavy guage (colour white) 29 Lugs Dowells 30 Terminals Essen/Elmex 31 Burglar alarm Godrej/ Globe detective 32 E-cat 6 Patch panel Schneider Electric/ Avaya 33 P.A. System Bosch/ Ahuja 34 CCTV camera Sony/ Bosch 35 CCTV camera wiring Crompton/ KEI 36 UPS wiring Crompton/ KEI 37 Aluminum ducting sheet Jindal/ SAIL 38 AC Blue Star/ Hitachi/ Daikin Only Copper Coil (Minimum 3 Star rated)	24	Metal Pipe Fittings	Cast iron with thread & inspection cover
27 PVC Roll Pipe Super Dalda or equivalent heavy guage  28 PVC Casing & Casing Fittings Good quality heavy guage (colour white)  29 Lugs Dowells  30 Terminals Essen/Elmex  31 Burglar alarm Godrej/ Globe detective  32 E-cat 6 Patch panel Schneider Electric/ Avaya  33 P.A. System Bosch/ Ahuja  34 CCTV camera Sony/ Bosch  35 CCTV camera wiring Crompton/ KEI  36 UPS wiring Crompton/ KEI  37 Aluminum ducting sheet Jindal/ SAIL  38 AC Blue Star/ Hitachi/ Daikin Only Copper Coil (Minimum 3 Star rated)	25	Pipe PVC (Rigid Conduit)	AKG / Polypack/Super/Precision
28 PVC Casing & Casing Fittings Good quality heavy guage (colour white)  29 Lugs Dowells  30 Terminals Essen/Elmex  31 Burglar alarm Godrej/ Globe detective  32 E-cat 6 Patch panel Schneider Electric/ Avaya  33 P.A. System Bosch/ Ahuja  34 CCTV camera Sony/ Bosch  35 CCTV camera wiring Crompton/ KEI  36 UPS wiring Crompton/ KEI  37 Aluminum ducting sheet Jindal/ SAIL  38 AC Blue Star/ Hitachi/ Daikin Only Copper Coil (Minimum 3 Star rated)	26	PVC fitting for Rigid	-Do-
29 Lugs Dowells  30 Terminals Essen/Elmex  31 Burglar alarm Godrej/ Globe detective  32 E-cat 6 Patch panel Schneider Electric/ Avaya  33 P.A. System Bosch/ Ahuja  34 CCTV camera Sony/ Bosch  35 CCTV camera wiring Crompton/ KEI  36 UPS wiring Crompton/KEI  37 Aluminum ducting sheet Jindal/ SAIL  38 AC Blue Star/ Hitachi/ Daikin Only Copper Coil (Minimum 3 Star rated)	27	PVC Roll Pipe	Super Dalda or equivalent heavy guage
30 Terminals Essen/Elmex  31 Burglar alarm Godrej/ Globe detective  32 E-cat 6 Patch panel Schneider Electric/ Avaya  33 P.A. System Bosch/ Ahuja  34 CCTV camera Sony/ Bosch  35 CCTV camera wiring Crompton/ KEI  36 UPS wiring Crompton/ KEI  37 Aluminum ducting sheet Jindal/ SAIL  38 AC Blue Star/ Hitachi/ Daikin Only Copper Coil (Minimum 3 Star rated)	28	PVC Casing & Casing Fittings	Good quality heavy guage (colour white)
31 Burglar alarm Godrej/ Globe detective  32 E-cat 6 Patch panel Schneider Electric/ Avaya  33 P.A. System Bosch/ Ahuja  34 CCTV camera Sony/ Bosch  35 CCTV camera wiring Crompton/ KEI  36 UPS wiring Crompton/ KEI  37 Aluminum ducting sheet Jindal/ SAIL  38 AC Blue Star/ Hitachi/ Daikin Only Copper Coil (Minimum 3 Star rated)	29	Lugs	Dowells
32 E-cat 6 Patch panel Schneider Electric/ Avaya  33 P.A. System Bosch/ Ahuja  34 CCTV camera Sony/ Bosch  35 CCTV camera wiring Crompton/ KEI  36 UPS wiring Crompton/KEI  37 Aluminum ducting sheet Jindal/ SAIL  38 AC Blue Star/ Hitachi/ Daikin Only Copper Coil (Minimum 3 Star rated)	30	Terminals	Essen/Elmex
33 P.A. System Bosch/ Ahuja  34 CCTV camera Sony/ Bosch  35 CCTV camera wiring Crompton/ KEI  36 UPS wiring Crompton/KEI  37 Aluminum ducting sheet Jindal/ SAIL  38 AC Blue Star/ Hitachi/ Daikin Only Copper Coil (Minimum 3 Star rated)	31	Burglar alarm	Godrej/ Globe detective
34 CCTV camera Sony/ Bosch  35 CCTV camera wiring Crompton/ KEI  36 UPS wiring Crompton/KEI  37 Aluminum ducting sheet Jindal/ SAIL  38 AC Blue Star/ Hitachi/ Daikin Only Copper Coil (Minimum 3 Star rated)	32	E-cat 6 Patch panel	Schneider Electric/ Avaya
35 CCTV camera wiring Crompton/ KEI  36 UPS wiring Crompton/KEI  37 Aluminum ducting sheet Jindal/ SAIL  38 AC Blue Star/ Hitachi/ Daikin Only Copper Coil (Minimum 3 Star rated)	33	P.A. System	Bosch/ Ahuja
36 UPS wiring Crompton/KEI 37 Aluminum ducting sheet Jindal/ SAIL 38 AC Blue Star/ Hitachi/ Daikin Only Copper Coil (Minimum 3 Star rated)	34	CCTV camera	Sony/ Bosch
37 Aluminum ducting sheet Jindal/ SAIL 38 AC Blue Star/ Hitachi/ Daikin Only Copper Coil (Minimum 3 Star rated)	35	CCTV camera wiring	Crompton/ KEI
37 Aluminum ducting sheet Jindal/ SAIL 38 AC Blue Star/ Hitachi/ Daikin Only Copper Coil (Minimum 3 Star rated)	36	UPS wiring	Crompton/KEI
38 AC Blue Star/ Hitachi/ Daikin Only Copper Coil (Minimum 3 Star rated)			1
Only Copper Coil (Minimum 3 Star rated)			
39			
	39		

NOTE:1. In case of unavailability of any material of specific make an equivalent make can be used only after a written approval of the Architect. The preference of make/brand of the material

listed above will be decided by the Architect. The make/brand of any item will be as mentioned in the drawings issued by the Architect.

2. The contractor shall provide samples of all materials mentioned in the list of makes as required by the Architect. A written approval of these samples shall be sought prior to commencement of any work. Architect reserve the right to enquire the genuineness of any material used at site directly from the manufacturer/dealer.

#### **Mohit & Associates.**

Architects,Interiors .Estimators& Designers.

L-2/554-, Vineet Khand, Gomti Nagar,Lucknow.
Phone.9582218092
E-Mail: mohitg.gupta2783@gmail.com

# TENDER SUMMARY FOR INTERIOR REFURNISHING WORK FOR BARODA UP GRAMIN BANK BRANCH AT BISALPUR PILBHIT (UP)

S.NO	DESCRIPTION	AMOUNT (Rs.)
A	SCHEDULE - 'A' (FURNISHING WORK)	
В	SCHEDULE - 'B' ( ELECTRICAL WORK )	
С	SCHEDULE - 'C' ( DATA CABLING )	
	TOTAL SCHEDULE A+B+C=	
	IF ANY DISCOUNT	
	DISCOUNT AMOUNT	
	GRAND TOTAL	
	NOTE :- GST (WCT) TAX WILL BE EXTRA.	
	Contractor Signature & Seal	
	GST No:-	

Mohit & Associates.
Architects,Interiors .Estimators & Designers.
L-2/554-, Vineet Khand, Gomti Nagar,Lucknow.
Phone.9582218092
E-Mail: mohitg.gupta2783@gmail.com

A SCHEDULE -'A' (FURNISHING WORK)  SNO.  DESCRIPTION  UNIT  PARTITIONS WORK  FULL / LOW HEIGHT SOLID PARTITION / DOOR / UPS Full ht. Solid Partition up to ceiling only WITHI LOUVRE Providing and fixing solid partition, the framing shall made out of aluminium hollow section of 65mm x 37mm size 1.5mm thick of [NDAL / INDAL as internal frame structure placed horizontally & vertically at made out of aluminium hollow section of 65mm x 37mm size 1.5mm thick of [NDAL / INDAL as internal frame structure placed horizontally & vertically at max distance of 2-0° x 2-0° center to center. Print 6 mm thick commercial ply on both sides with 1.0mm thick haminate on top of approved in the control of providing at the considered up to two or three color combination. The complete Laminate Should be considered up to two or three color combination. The complete Laminate Should be considered up to two or three color combination. The complete Laminate Should be considered up to two or three color combination. The complete Laminate Should be considered up to two or three color combination. The complete Laminate Should be considered up to two or three color combination. The complete Laminate Should be considered up to two or three color combination. The complete Laminate Should be considered up to two or three color combination. The complete Laminate Should be considered up to two or three color combination. The color it while quoting there rates as measurement up to false ceiling live.  The rate inclusive of providing & fixing of required flush door of 37mm thick approx. With 1.0mm thilaminate both side with sceme beach wood thowkhat of size 75mm s 65mm approx and flue mincludes Heavy-duty Shall be bearing but the scale and the scale of the color of 100 mm and the scale of 100 mm and		B.O.Q OF REFURNISHING WORK BARODA UP GRAMIN BANK BRANCH AT				
1. PARTITIONS WORK 1.1 FULL / LOW HEIGHT SOLID PARTITION / DOOR / UPS Full ht. Solid Partition up to ceiling only WITH LOUVRE: - Providing and fixing solid partition, the framing shall made out of aluminium hollow section of 65mm x 37mm size 1.5mm thick of JINDAL / JINDAL sa internal frame structure placed horizontally & vertically at max distance of 2°0 *x 2°0 center to center. Fixing 6 mm thick commercial ply to not shides with 1.0mm thick laminate on top of approved shade with groove pattern as per instructions of Architect. The rate shall include the cost of providing skriting of 100mm wide lined with 1mm thick laminate and providing & fixing a border at top of 100mm wide lined with 1mm thick laminate complete. Laminate Should be considered up to two or three color combination. The edge beadings with steam beach wood should be finished with melamine polish if required, frame work above false ceiling dome shall not be measured but contractor may factor it while quoting there rates as measurement up to false ceiling lvl.  The rate inclusive of providing & fixing of required flush door of 37mm thick approx. with 1.0mm thi.laminate both side with steem beech wood chowkhat of size 75mm x 65mm approx and Item includes Heavy-duty S ball bearing but thinges 100 x 5.5 mm (4 Nos. per shutter) with screws etc. The shade of laminate finish to be got approved from Bank. All as per the design and instructions Bank.  Note: - For the purpose of payment partition shall be measured including the area of door/door frames up to false ceiling heaight.  Framework shall be regidly secured to floor, bottom of slab & existing walls at 2°0° c/c with dash fasteners.  1.2 **T Height Glazzed partition in Cash cabin**  Same as of Solid lth partition, providing Aluminium grill jall shove 1°0°/ 3°0° & up to 7°0° fixed with steam beech wood duby whenime polished molitors. The design and instruction Bank.  1.3 **4.5**Height Semi Glazzed Partition manager cabin / Counter**  Same as showe but of Low height as per design including 10mm Toughen	A	SCHEDULE - 'A' (FURNISHING WORK)				
Full ht. Solid Partition up to ceiling only WITH LOUVRE: -Providing and fixing solid partition, the framing shall made out of aluminium hollow section of 65mm x 37mm size 1.5mm thick of IRNDAL / INDAL sa internal frame structure placed horizontally & vertically at max distance of 2-0° x 2-0° center to center. Fixing 6 mm thick commercial ply on both sides with 1.0mm thick laminate on top of approved shade with groove pattern as per instructions of Architect. The rate shall include the cost of providing skriting of 100mm wide lined with 1mm thk laminate complete. Laminate Should be considered up to two or frace color combination. The edge beadings with steam beach wood should be finished with melamine polish if required, frame work above false ceiling done shall not be measured but contractor may factor it while quoting there rate as measurment up to false ceiling lvl.  The rate inclusive of providing & fixing of required flush door of 37mm thick approx. with 1.0mm thi.haminate both side with steem beech wood chowkhat of size 75mm x 65mm approx and Item includes Heavy-duty St ball bearing but thinges 100 x 5.5 mm (4 Nos. per shutter) with screws etc. The shade of laminate finish to be got approved from Bank. All as per the design and instructions Bank.  Note: -For the purpose of payment partition shall be measured including the area of door/door frames up to false ceiling heaight.  Framework shall be regidly secured to floor, bottom of slab & existing walls at 2°.0° c/c with dash fasteners.  Same as of Solid the partition, providing Aluminium grill jall above 1°-0° / 3°-0° k up to 7°-0° fixed with steam beech wood beading of finished size 1 1/2° X1° all along the edge. All exposed woodwork to be mealamine polished. All as per the design and instruction Bank.  1.3	S.NO.	DESCRIPTION	UNIT	QTY.	RATE	AMOUNT
Full ht. Solid Partition up to ceiling only WITH LOUVRE: -Providing and fixing solid partition, the framing shall made out of aluminium hollow section of 65mm x 37mm size 1.5mm thick of IRNDAL / INDAL sa internal frame structure placed horizontally & vertically at max distance of 2-0° x 2-0° center to center. Fixing 6 mm thick commercial ply on both sides with 1.0mm thick laminate on top of approved shade with groove pattern as per instructions of Architect. The rate shall include the cost of providing skriting of 100mm wide lined with 1mm thk laminate complete. Laminate Should be considered up to two or frace color combination. The edge beadings with steam beach wood should be finished with melamine polish if required, frame work above false ceiling done shall not be measured but contractor may factor it while quoting there rate as measurment up to false ceiling lvl.  The rate inclusive of providing & fixing of required flush door of 37mm thick approx. with 1.0mm thi.haminate both side with steem beech wood chowkhat of size 75mm x 65mm approx and Item includes Heavy-duty St ball bearing but thinges 100 x 5.5 mm (4 Nos. per shutter) with screws etc. The shade of laminate finish to be got approved from Bank. All as per the design and instructions Bank.  Note: -For the purpose of payment partition shall be measured including the area of door/door frames up to false ceiling heaight.  Framework shall be regidly secured to floor, bottom of slab & existing walls at 2°.0° c/c with dash fasteners.  Same as of Solid the partition, providing Aluminium grill jall above 1°-0° / 3°-0° k up to 7°-0° fixed with steam beech wood beading of finished size 1 1/2° X1° all along the edge. All exposed woodwork to be mealamine polished. All as per the design and instruction Bank.  1.3	1	PARTITIONS WORK				
partition, the framing shall made out of aluminium hollow section of 65mm x 37mm size 1.5mm thick of [INDAJ, INDA] as internal frame structure placed horizontally & vertically at max distance of 2-0° x 2-0° center to center. Fixing 6 mm thick commercial ply on both sides with 1.0mm thick laminate on top of approved shade with groove pattern as per instructions of Architect. The rate shall include the cost of providing skirting of 100mm wide lined with 1mm thik laminate and providing & fixing a border at top of 100mm wide lined with 1mm thik laminate complete. Laminate Should be considered up to two or three color combination. The edge beadings with steam beach wood should be finished with melanine polish if required, frame work above false ceiling done shall not be measured but contractor may factor it while quoting there rates as measurment up to false ceiling lvd.  The rate inclusive of providing & fixing of required flush door of 37mm thick approx. with 1.0mm th.laminate both side with steem beech wood chowkhat of size 75mm x 65mm approx and Item includes Heavy-duty SS ball bearing but hinges 100 x 5.5 mm (4 Nos. per shutter) with screws etc. The shade of laminate finish to be got approved from Bank All as per the design and instructions Bank.  Note: -For the purpose of payment partition shall be measured including the area of door/door frames up to false ceiling heaight.  Framework shall be regidly secured to floor, bottom of slab & existing walls at 2'-0" c/c with dash fasteners.  1.2. 7 Height Glazed partition in Cash cabin  Same as of Solid the partition, providing Aluminium grill jall jabove 1-0" /3'-0" & up to 7'-0" fixed with steam beech wood beading of finished size 1 1/2" X 1" all along the edge. All exposed woodwork to be mealamine polished.  3. 4-5 Height Semi Glazed Partition manager cabin / Counter  Same as a Solid the partition, providing Aluminium grill jall jabove 1-0" / 3'-0" & up to 7'-0" fixed with steam beech wood deading of finished size 1 1/2" X 1" all along the edge. All exposed woo	1.1		Sq.Ft.	65.00		
37mm size 1.5mm thick of [INDAL / INDAL as internal frame structure placed horizontally & vertically at max distance of 2-0" x 2-0" center to center. Fixing 6 mm thick commercial ply on both sides with 1.0mm thick laminate on top of approved shade with growep nattern as per instructions of Architect. The rate shall include the cost of providing skirting of 100mm wide lined with 1mm thk laminate and providing & fixing a border at top of 100mm wide lined with 1mm thk laminate complete. Laminate Should be considered up to two or three color combination. The edge beadings with steam beach wood should be finished with melamine polish if required, frame work above false celling done shall not be measured but contractor may factor it while quoting there rates as measurment up to false celling lvl.  The rate inclusive of providing & fixing of required flush door of 37mm thick approx. with 1.0mm thlaminate both side with steem beech wood chowkhat of size 75mm x 65mm approx and Item includes Heavy-duty Sball bearing but hinges 100 x 5.5 mm (4 Nos. per shutter) with screws etc. The shade of laminate finish to be got approved from Bank. All as per the design and instructions Bank.  Note: - For the purpose of payment partition shall be measured including the area of door/door frames up to false celling healght.  Pramework shall be regidly secured to floor, bottom of slab & existing walls at 2"0" c/c with dash fasteners.  1.2 Prieght Glazad partition in Cash cabin  Same as of Solid ht, partition, providing Aluminium grill jalli above 1"0" / 3"-0" & up to 7"0" fixed with steam beech wood beading of finished size 1 1/2" X" I" all along the edge. All exposed woodwork to be mealamine polished. All as per the design and instruction Bank.  1.3 4.5" Height Semi Glazed Partition manager cabin / Counter  Same as above but of Low height as per design including 10mm Toughened glass with edges polished to be used. All other spees are same as of above, Edges of the partition to be covered with 3" X 1.5" Steam beech wood duly melmine poli		Full ht. Solid Partition up to ceiling only WITH LOUVRE: Providing and fixing solid				
horizontally & vertically at max distance of 2-0" x2-0" center to center. Fixing 6 mm thick commercial ply on both sides with 1.0mm thick laminate on top of approved shade with groove pattern as per instructions of Architect. The rate shall include the cost of providing skirring of 100mm wide lined with 1mm thk laminate and providing & fixing a border at top of 100mm wide lined with 1mm thk laminate complete. Laminate Should be considered up to two or three color combination. The edge beadings with steam beach wood should be finished with melamine polish if required, frame work above false ceiling done shall not be measured but contractor may factor it while quoting there rates as measurment up to false ceiling lot.  The rate inclusive of providing & fixing of required flush door of 37mm thick approx. with 1.0mm thlaminate both side with steem beech wood chowkhat of size 75mm x 65mm approx and Item includes Heavy-duty S ball bearing butt hinges 100 x 5.5 mm (4 Nos. pre shutter) with screws etc. The shade of laminate finish to be got approved from Bank. All as per the design and instructions Bank.  Note: For the purpose of payment partition shall be measured including the area of door/door frames up to false ceiling healght.  Framework shall be regally secured to floor, bottom of slab & existing walls at 2'-0" c/c with dash fasteners.  1.2 "Height Glazed partition in Cash cabin  Same as of Solid kt. partition, providing Aluminium grill jall above 1'-0"/3'-0" & up to 7'-0" fixed with steam beech wood beading of finished size 11/2" X1 all along the edge. All exposed woodwork to be mealamine polished. All as per the design and instruction Bank.  1.3 4.5' Height Semi Glazed Partition manager cabin / Counter  Same as above but of tow height as per design including 10mm Toughened glass with edges polished to be used. All other specs are same as of above. Edges of the partition to be covered with 3" X 1.5" Steam beech wood duly melnine polished moudling. 36mm thick flush door: wicket gate also shall be included for a m		•				
mm thick commercial ply on both sides with 1.0mm thick laminate on top of approved shade with groove pattern as per instructions of Architect. The rate shall include the cost of providing skiring of 100mm wide lined with 1mm thk laminate and providing & fixing a border at top of 100mm wide lined with 1mm thk laminate complete. Laminate Should be considered up to two or three color combination. The edge beadings with steam beach wood should be finished with melamine polish if required, frame work above false celling done shall not be measured but contractor may factor it while quoting there rates as measurment up to false celling lvl.  The rate inclusive of providing & fixing of required flush door of 37mm thick approx. with 1.0mm thlaminate both side with steem beech wood chowkhat of size 75mm x 65mm approx and Item includes Heavy-duty Sb ball bearing but thinges 100 x 5.5 mm (4 Nos. per shutter) with screws etc. The shade of laminate finish to be got approved from Bank. All as per the design and instructions Bank.  Note: -For the purpose of payment partition shall be measured including the area of door/door frames up to false celling healght.  Framework shall be regidly secured to floor, bottom of slab & existing walls at 2'-0" c/c with dash fasteners.  12. 7 Height Glazed partition in Cash cabin  Same as of Solid th, partition, providing aluminium grill jalli above 1'-0' 73':0' & up to 7'-0'' fixed with steam beech wood beading of finished size 1 1/2'' X 1'' all along the edge. All exposed woodvork to be mealamine polished. All as per the design and instruction Bank.  13. 4.5' Height Semi Glazed Partition manager cabin / Counter  Same as above but of Low height as per design including 10mm Toughened glass with edges polished to be used. All other specs are same as of above, Edges of the partition to be covered with 3'' X 1.5'' Steepin beech wood duly melmine polished moulding. 38mm thick flush door: wicket gate also shall be included for a measurement. All as per the design and instruction bank.  Providing &						
approved shade with groove pattern as per instructions of Architect. The rate shall include the cost of providing skirting of 100mm wide lined with 1mm thk laminate and providing & fixing a border at top of 100mm wide lined with 1mm thk laminate complete. Laminate Should be considered up to two or three color combination. The edge beadings with steam beach wood should be finished with melamine polish if required, frame work above false ceiling done shall not be measured but contractor may factor it while quoting there rates as measurment up to false ceiling lvd.  The rate inclusive of providing & fixing of required flush door of 37mm thick approx. with 1.0mm thlaminate both side with steem beech wood chowkhat of size 75mm x 65mm approx and Item includes Heavy-duty Sb ball bearing butt hinges 100 x 5.5 mm (4 Nos. per shutter) with screws etc. The shade of laminate finish to be got approved from Bank. All as per the design and instructions Bank.  Note: - For the purpose of payment partition shall be measured including the area of door/door frames up to false ceiling healght.  Framework shall be regidly secured to floor, bottom of slab & existing walls at 2°-0" c/c with dash fisteners.  1.2 Theight Glazed partition in Cash cabin  Same as of Solid ht. partition, providing Aluminium grill jall iabove 1°-0" / 3°-0" & up to 7°-0" fixed with steam beech wood beading of finished size 11/2" X1" all along the edge. All exposed woodwork to be mealamine polished. All as per the design and instruction Bank.  1.3 4.5' Height Semi Glazed Partition manager cabin / Counter  Same as above but of flow height as per design including 10mm Toughened glass with edges polished to be used. All other specs are same as of above, Edges of the partition to be covered with 3" X 1.5" Steam beech wood duly melmine polished moudling. 30mm thick fush door: wicket gate also shall be included for a measurement. All as per the design and instruction bank.  1.4 Front Glazeling cash cabin  Providing & fixing 10mm thick toughened clear float glass to		, ,				
include the cost of providing skirting of 100mm wide lined with 1mm thk laminate and providing & Rixing a border at top of 100mm wide lined with 1mm thk laminate complete. Laminate Should be considered up to two or three color combination. The edge beadings with steam beach wood should be finished with melamine polish if required, frame work above false ceiling done shall not be measured but contractor may factor it while quoting there rates as measurment up to false ceiling lvl.  The rate inclusive of providing & fixing of required flush door of 37mm thick approx. with 1.0mm th.laminate both side with steem beech wood chowkhat of size 75mm x 65mm approx and Item includes Heavy-duty Shall bearing but thinges 100 x.5.5 mm (4 Nos. per shutter) with screws etc. The shade of Jaminate finish to be got approved from Bank . All as per the design and instructions Bank.  Note :- For the purpose of payment partition shall be measured including the area of door/door frames up to false ceiling healght.  Framework shall be regidly secured to floor, bottom of slab & existing walls at 2'-0" c/c with dash fasteners.  1.2		• •				
and providing & fixing a border at top of 100mm wide lined with 1mm thk laminate complete. Laminate Should be considered up to two or three color combination. The edge beadings with steam beach wood should be finished with melamine polish if required, frame work above false ceiling done shall not be measured but contractor may factor it while quoting there rates as measurement up to false ceiling lvl.  The rate inclusive of providing & fixing of required flush door of 37mm thick approx. with 1.0mm th laminate both side with steem beech wood chowkhat of size 75mm x 65mm approx and Item includes Heavy-duty SS ball bearing butt hinges 100 x 5.5 mm (4 Nos. per shutter) with screws etc. The shade of laminate finish to be got approved from Bank. All as per the design and instructions Bank.  Note: For the purpose of payment partition shall be measured including the area of door/door frames up to false ceiling heaight. Framework shall be regidly secured to floor, bottom of slab & existing walls at 2'-0" c/c with dash fasteners.  2 **Teight Glazed partition in Cash cabin**  Same as of Solid ht. partition, providing Aluminium grill jalli above 1'-0" / 3'-0" & up to 7'-0" fixed with steam beech wood beading of finished size 1 1/2" X 1" all along the edge. All exposed woodwork to be mealamine polished. All as per the design and instruction Bank.  1.3 **4.5" Height Semi Glazed Partition manager cabin / Counter**  Same as above but of Low height as per design including 10mm Toughened glass with edges polished to be used. All other specs are same as of above, Edges of the partition to be covered with 3" X 1.5" Steam beech wood duly melmine polished moulding. 38mm thick flush door: wicket gate also shall be included for a measurement. All as per the design and instruction bank.  Providing & fixing 10mm thick toughened clear float glass to shape for front side of the cash counters including cutting the holes and providing & fixing TW beading polished and tinted to approved shade. (including SWO/Chief Cashier front Glass).  DOOR						
complete. Laminate Should be considered up to two or three color combination. The edge beadings with steam beach wood should be finished with melamine polish if required, frame work above false ceiling done shall not be measured but contractor may factor it while quoting there rates as measurment up to false ceiling lvl.  The rate inclusive of providing & fixing of required flush door of 37mm thick approx. with 1.0mm th.laminate both side with steem beech wood chowkhat of size 75mm x 65mm approx and Item includes Heavy-duty SS ball bearing but hinges 100 x 5.5 mm (4 Nos. per shutter) with screws etc. The shade of laminate finish to be got approved from Bank. All as per the design and instructions Bank.  Note: -For the purpose of payment partition shall be measured including the area of door/door frames up to false ceiling heaight.  Framework shall be regidly secured to floor, bottom of slab & existing walls at 2'-0" c/c with dash fasteners.  1.2 7 Height Clazed partition; providing Aluminium grill jalli above 1'-0" / 3'-0" & up to 7'-0" fixed with steam beech wood beading of finished size 1 1/2" X 1" all along the edge. All exposed woodwork to be mealamine polished. All as per the design and instruction Bank.  1.3 4.5 Height Semi Clazed Partition manager cabin / Counter  Same as above but of Low height as per design including 10mm Toughened glass with edges polished to be used. All other specs are same as of above, Edges of the partition to be covered with 3" X 1.5" Steam beech wood duly melmine polished moulding. 38mm thick flush door: wicket gate also shall be included for a measurement. All as per the design and instruction bank.  1.4 Front Glazeing cash cabin  Providing & fixing 10mm thick toughened clear float glass to shape for front side of the cash counters including cutting the holes and providing & fixing TW beading polished and tinted to approved shade, (including SWO/Chief Cashier front Glass).  1.5 Aluminium grill on the ceiling of Cash cabin  Providing and fixing 10mm thick toughened clear float g						
edge beadings with steam beach wood should be finished with melamine polish if required, frame work above false ceiling done shall not be measured but contractor may factor it while quoting there rates as measurment up to false ceiling lyd.  The rate inclusive of providing & fixing of required flush door of 37mm thick approx. with 1.0mm th.laminate both side with steem beech wood chowkhat of size 75mm x 65mm approx and Item includes Heavy-duty SS ball bearing but thinges 100 x.55 mm (4 Nos per shutter) with screws etc. The shade of laminate finish to be got approved from Bank. All as per the design and instructions Bank.  Note: For the purpose of payment partition shall be measured including the area of door/door frames up to false ceiling heaight.  Framework shall be regidly secured to floor, bottom of slab & existing walls at 2"-0" c/c with dash fasteners.  1. 7 Height Glazed partition in Cash cabin  Same as of Solid ht. partition, providing Aluminium grill jall above 1"-0" / 3"-0" & up to 7"-0" fixed with steam beech wood beading of finished size 1 1/2" X 1" all along the edge. All exposed woodwork to be mealamine polished. All as per the design and instruction Bank.  1.3 4.5" Height Semil Glazed Partition manager cabin / Counter  Same as above but of Low height as per design including 10mm Toughened glass with edges polished to be used. All other specs are same as of above, Edges of the partition to be covered with 3" X 1.5" Steam beech wood duly melmine polished moulding, 38mm thick flush door: wicket gate also shall be included for a measurement. All as per the design and instruction bank.  Providing & fixing 10mm thick toughened clear float glass to shape for front side of the cash counters including cutting the holes and providing & fixing TW beading polished and tinted to approved shade. (including SWO/Chief Cashier front Glass).  1.5 Aluminium grill on the ceiling of Cash cabin  2.000R & ACCESSORIES  2.1 Mon Battrance Door with Fixed Glazing  Providing and fixing aluminium entrance doors with 12mm flo						
required, frame work above false ceiling done shall not be measured but contractor may factor it while quoting there rates as measurment up to false ceiling lvl.  The rate inclusive of providing & fixing of required flush door of 37mm thick approx. with 1.0mm th.laminate both side with steem beech wood chowkhat of size 75mm x 65mm approx and Item includes Heavy-duty Sb hall bearing but thinges 100 x 5.5 mm (4 Mos. per shutter) with screws etc. The shade of laminate finish to be got approved from Bank. All as per the design and instructions Bank.  Note: For the purpose of payment partition shall be measured including the area of door/door frames up to false ceiling healght.  Framework shall be regidly secured to floor, bottom of slab & existing walls at 2'-0' c/e with dash fasteners.  1.2 7' Height Glazed partition in Cash cabin  Same as of Solid ht. partition, providing Aluminium grill jalli above 1'-0" / 3'-0" & up to 7'-0' fixed with steam beech wood beading of finished size 1 1/2" X 1" all along the edge. All exposed woodwork to be mealamine polished. All as per the design and instruction Bank.  1.3 4.5' Height Semi Glazed Partition manager cabin / Counter  Same as above but of Low height as per design including 10mm Toughened glass with edges polished to be used. All other specs are same as of above, Edges of the partition to be covered with 3" X 1.5" Steam beech wood duly melmine polished moulding. 3mm thick flush door: wicket gate also shall be included for a measurement. All as per the design and instruction bank.  Providing & fixing 10mm thick toughened clear float glass to shape for front side of the cash counters including cutting the holes and providing & fixing TW beading polished and tinted to approved shade. (including SWO/Chief Cashier front Glass).  1.5 Aluminium grill on the ceiling of Cash cabin  Providing & fixing 10mm thick toughened clear float glass to shape for front side of the cash counters including cutting the holes and providing & fixing TW beading polished and tinted to approved sha						
may factor it while quoting there rates as measurment up to false ceiling IvI  The rate inclusive of providing & fixing of required flush door of 37mm thick approx. with 1.0mm th.laminate both side with steem beech wood chowkhat of size 75mm x 65mm approx and Item includes Heavy-duty SS ball bearing but thinges 100 x 5.5 mm (4 Nos. per shutter) with screws etc.The shade of laminate finish to be got approved from Bank. All as per the design and instructions Bank.  Note: For the purpose of payment partition shall be measured including the area of door/door frames up to false ceiling heaight. Framework shall be regidly secured to floor, bottom of slab & existing walls at 2'-0" c/c with dash fasteners.  1.2 7' Height Glazed partition in Cash cabin Same as of Solid ht partition, providing Aluminium grill jalli above 1'-0" / 3'-0" & up to 7'-0" fixed with steam beech wood beading of finished size 1 1/2" X 1" all along the edge. All exposed woodwork to be mealamine polished. All as per the design and instruction Bank.  1.3 4.5' Height Semi Glazed Partition manager cabin / Counter Same as above but of Low height as per design including 10mm Toughened glass with edges polished to be used. All other specs are same as of above, Edges of the partition to be covered with 3" X 1.5" Steam beech wood duly melmine polished moulding. 38mm thick flush door: wicket gate also shall be included for a measurement. All as per the design and instruction bank.  1.4 Front Glazeing cash cabin Providing & fixing 10mm thick toughened clear float glass to shape for front side of the cash counters including cutting the holes and providing & fixing TW beading polished and tinted to approved shade. ( including SWO/Chief Cashier front Glass).  1.5 Aluminium grill on the ceiling of Cash cabin DOOR & ACCESSORIES Sun Hair Buttrance Door with Fixed Glazing Providing and fixing aluminium entrance doors with 12mm floatglass (3M frosted sticker) as/design with top & bottom se		• • •				
The rate inclusive of providing & fixing of required flush door of 37mm thick approx. with 1.0mm th.laminate both side with steem beech wood chowkhat of size 75mm x 65mm approx and Item includes Heavy-duty SS ball bearing but thinges 100 x 5.5 mm (4 Nos. per shutter) with screws etc. The shade of laminate finish to be got approved from Bank. All as per the design and instructions Bank.  Note :- For the purpose of payment partition shall be measured including the area of door/door frames up to false celling healght.  Framework shall be regidly secured to floor, bottom of slab & existing walls at 2'-0" c/c with dash fasteners.  1.2 Theight Glazed partition in Cash cabin  Same as of Solid the partition, providing Aluminium grill jalli above 1'-0", 3'-0" & up to 7'-0" fixed with steam beech wood beading of finished size 1 1/2" X 1" all along the edge. All exposed woodwork to be mealamine polished. All as per the design and instruction Bank.  1.3 4.5" Height Genia Glazed Partition manager cabin / Counter  Same as above but of Low height as per design including 10mm Toughened glass with edges polished to be used. All other specs are same as of above. Edges of the partition to be covered with 3" X 1.5" Steam beech wood duly melmine polished moulding. 38mm thick flush door: wicket gate also shall be included for a measurement. All as per the design and instruction bank.  1.4 Front Glazeing cash cabin  Providing & fixing 10mm thick toughened clear float glass to shape for front side of the cash counters including cutting the holes and providing & fixing TW beading polished and tinted to approved shade. ( including SWO/Chief Cashier front Glass).  1.5 Aluminium grill on the celling of Cash cabin  Providing & fixing 10mm thick toughened clear float glass to shape for front side of the cash counters including cutting the holes and providing & fixing TW beading polished and tinted to approved shade. ( including SWO/Chief Cashier front Glass).  2.1 Aluminium grill on the celling of Cash cabin  Providing and fixing 10minium e		•				
approx. with 1.0mm th.laminate both side with steem beech wood chowkhat of size 75mm x 65mm approx and Item includes Heavy-duty SS ball bearing butt hinges 100 x 5.5 mm (4 Nos. per shutter) with screws etc. The shade of laminate finish to be got approved from Bank. All as per the design and instructions Bank.  Note: For the purpose of payment partition shall be measured including the area of door/door frames up to false ceiling heaight. Framework shall be regidly secured to floor, bottom of slab & exisiting walls at 2'-0" c/c with dash fasteners.  1.2 7' Height Glazed partition in Cash cabin Same as of Solid ht. partition, providing Aluminium grill jalli above 1'-0" / 3'-0" & up to 7'-0" fixed with steam beech wood beading of finished size 1 1/2" X 1" all along the edge. All exposed woodwork to be mealamine polished. All as per the design and instruction Bank.  1.3 4.5' Height Semi Glazed Partition manager cabin / Counter Same as above but of Low height as per design including 10mm Toughened glass with edges polished to be used. All other specs are same as of above, Edges of the partition to be covered with 3" X 1.5" Steam beech wood duly melmine polished moulding. 38mm thick flush door: wicket gate also shall be included for a measurement. All as per the design and instruction bank.  1.4 Front Glazeing cash cabin Providing & fixing 10mm thick toughened clear float glass to shape for front side of the cash counters including cutting the holes and providing & fixing TW beading polished and tinted to approved shade. (including SWO/Chief Cashier front Glass).  1.5 Aluminium grill on the ceiling of Cash cabin Providing & fixing 10mm thick toughened clear float glass to shape for front side of the cash counters including cutting the holes and providing & fixing TW beading polished and tinted to approved shade. (including SWO/Chief Cashier front Glass).  2. DOOR & ACCESSORIES  2. Main Entrance Door with Fixed Glazing Providing and fixing aluminium entrance doors with 12mm floatglass (3M frosted sticker) as/design wit		may factor it willie quoting there rates as measurment up to faise centing ivi				
approx. with 1.0mm th.laminate both side with steem beech wood chowkhat of size 75mm x 65mm approx and Item includes Heavy-duty SS ball bearing butt hinges 100 x 5.5 mm (4 Nos. per shutter) with screws etc. The shade of laminate finish to be got approved from Bank. All as per the design and instructions Bank.  Note: For the purpose of payment partition shall be measured including the area of door/door frames up to false ceiling heaight. Framework shall be regidly secured to floor, bottom of slab & exisiting walls at 2'-0" c/c with dash fasteners.  1.2 7' Height Glazed partition in Cash cabin Same as of Solid ht. partition, providing Aluminium grill jalli above 1'-0" / 3'-0" & up to 7'-0" fixed with steam beech wood beading of finished size 1 1/2" X 1" all along the edge. All exposed woodwork to be mealamine polished. All as per the design and instruction Bank.  1.3 4.5' Height Semi Glazed Partition manager cabin / Counter Same as above but of Low height as per design including 10mm Toughened glass with edges polished to be used. All other specs are same as of above, Edges of the partition to be covered with 3" X 1.5" Steam beech wood duly melmine polished moulding. 38mm thick flush door: wicket gate also shall be included for a measurement. All as per the design and instruction bank.  1.4 Front Glazeing cash cabin Providing & fixing 10mm thick toughened clear float glass to shape for front side of the cash counters including cutting the holes and providing & fixing TW beading polished and tinted to approved shade. (including SWO/Chief Cashier front Glass).  1.5 Aluminium grill on the ceiling of Cash cabin Providing & fixing 10mm thick toughened clear float glass to shape for front side of the cash counters including cutting the holes and providing & fixing TW beading polished and tinted to approved shade. (including SWO/Chief Cashier front Glass).  2. DOOR & ACCESSORIES  2. Main Entrance Door with Fixed Glazing Providing and fixing aluminium entrance doors with 12mm floatglass (3M frosted sticker) as/design wit		The rate inclusive of previding 9 fiving of				
75mm x 65mm approx and them includes Heavy-duty SS ball bearing but thinges 100 x 5.5 mm (4 Nos. per shutter) with screws etc.The shade of laminate finish to be got approved from Bank. All as per the design and instructions Bank.  Note: For the purpose of payment partition shall be measured including the area of door/door frames up to false ceiling heaight.  Framework shall be regidly secured to floor, bottom of slab & existing walls at 2'-0" c/c with dash fasteners.  1.2 17 Height Glazed partition in Cash cabin  Same as of Solid ht. partition, providing Aluminium grill jalli above 1'-0" / 3'-0" & up to 7'-0" fixed with steam beech wood beading of finished size 1 1/2" X 1" all along the edge. All exposed woodwork to be mealamine polished. All as per the design and instruction Bank.  1.3 4.5' Height Semi Glazed Partition manager cabin / Counter  Same as above but of Low height as per design including 10mm Toughened glass with edges polished to be used. All other specs are same as of above, Edges of the partition to be covered with 3" X 1.5" Steam beech wood duly melmine polished moulding. 38mm thick flush door: wicket gate also shall be included for a measurement. All as per the design and instruction bank.  1.4 Front Glazeing cash cabin  Providing & fixing 10mm thick toughened clear float glass to shape for front side of the cash counters including cutting the holes and providing & fixing TW beading polished and tinted to approved shade. ( including SWO/Chief Cashier front Glass).  1.5 Aluminium grill on the ceiling of Cash cabin  Providing and fixing aluminium entrance doors with 12mm floatglass (3M frosted sticker) as/design with top & bottom section of 45 by 90mm , 2mm thick section of hindalco/indal anodized in approved colour with 25 micron anodizing along with SS C shaped handles of kitch or equivalent make along with floor spring of hemco/everite make. The item also includes door lock completed to the satisfaction of the architect.  2.2 Supplying and fixing of Dorma/GEZE Dline / Hardwyn/Godrej or approve						
100 x 5.5 mm (4 Nos. per shutter) with screws etc. The shade of laminate finish to be got approved from Bank. All as per the design and instructions Bank.  Note:- For the purpose of payment partition shall be measured including the area of door/door frames up to false ceiling heaight.  Framework shall be regidly secured to floor, bottom of slab & existing walls at 2'-0" c/c with dash fasteners.  2. 7 Height Glazed partition in Cash cabin  Same as of Solid ht, partition, providing Aluminium grill jalli above 1'-0' / 3'-0' & up to 7'-0' fixed with steam beech wood beading of finished size 1 1/2' X 1" all along the edge. All exposed woodwork to be mealamine polished. All as per the design and instruction Bank.  1.3 4.5 Height Semi Glazed Partition manager cabin / Counter  Same as above but of Low height as per design including 10mm Toughened glass with edges polished to be used. All other specs are same as of above, Edges of the partition to be covered with 3" X 1.5' Steam beech wood duly melmine polished moulding. 38mm thick flush door: wicket gate also shall be included for a measurement. All as per the design and instruction bank.  1.4 Front Glazeing cash cabin  Providing & fixing 10mm thick toughened clear float glass to shape for front side of the cash counters including cutting the holes and providing & fixing TW beading polished and tinted to approved shade. (including SWO/Chief Cashier front Glass).  1.5 Aluminium grill on the ceiling of Cash cabin  2 DOOR & ACCESSORIES  2.1 Main Entrance Door with Fixed Glazing  Providing and fixing aluminium entrance doors with 12mm floatglass (3M frosted sticker) as/design with top & bottom section of 45 by 90mm , 2mm thick section of hindalco/indal anodized in approved colour with 25 micron anodizing along with SS C shaped handles of kitch or equivalent make along with floor spring of hemco/everite make. The item also includes door lock completed to the satisfaction of the architect.  2.2 Supplying and fixing of Dorma/GEZE Dline / Hardwyn/Godrej or approved equivalent						
got approved from Bank. All as per the design and instructions Bank.  Note: For the purpose of payment partition shall be measured including the area of door/door frames up to false ceiling heaight.  Framework shall be regidly secured to floor, bottom of slab & exisiting walls at 2*-0" c/c with dash fasteners.  7 Height Glazed partition in Cash cabin  Same as of Solid ht. partition, providing Aluminium grill jalli above 1*-0" / 3*-0" & up to 7*-0" fixed with steam beech wood beading of finished size 1 1/2" X 1" all along the edge. All exposed woodwork to be mealamine polished. All as per the design and instruction Bank.  1.3 4.5' Height Semi Glazed Partition manager cabin / Counter  Same as above but of Low height as per design including 10mm Toughened glass with edges polished to be used. All other specs are same as of above, Edges of the partition to be covered with 3" X 1.5" Steam beech wood duly melmine polished moulding. 38mm thick flush door: wicket gate also shall be included for a measurement. All as per the design and instruction bank.  Providing & fixing 10mm thick toughened clear float glass to shape for front side of the cash counters including cutting the holes and providing & fixing TW beading polished and tinted to approved shade. (including SWO/Chief Cashier front Glass).  1.5 Aluminium grill on the ceiling of Cash cabin  DOOR & ACCESSORIES  2.1 Main Entrance Door with Fixed Glazing  Providing and fixing aluminium entrance doors with 12mm floatglass (3M frosted sticker) as/design with top & bottom section of 45 by 90mm , 2mm thick section of hindaco/indal anodized in approved colour with 25 micron anodizing along with SS C shaped handles of kitch or equivalent make along with floor spring of hemco/everite make. The item also includes door lock completed to the satisfaction of the architect.  2.2 Supplying and fixing of Dorma/GEZE Dline / Hardwyn/Godrej or approved equivalent Door Closer for wooden door for Cashier.  Supplying and fixing of mortice door lock of hardwyn make HML-480 Lock Body 304						
Note: For the purpose of payment partition shall be measured including the area of door/door frames up to false ceiling heaight.  Framework shall be regidly secured to floor, bottom of slab & exisiting walls at 2'-0" c/c with dash fasteners.  1.2 7'Height Glazed partition in Cash cabin  Same as of Solid ht. partition, providing Aluminium grill jalli above 1'-0" / 3'-0" & up to 7'-0" fixed with steam beech wood beading of finished size 1 1/2" X1" all along the edge. All exposed woodwork to be mealamine polished. All as per the design and instruction Bank.  1.3 4.5' Height Semi Glazed Partition manager cabin / Counter  Same as above but of Low height as per design including 10mm Toughened glass with edges polished to be used. All other specs are same as of above, Edges of the partition to be covered with 3" X 1.5" Steam beech wood duly melmine polished moulding. 38mm thick flush door: wicket gate also shall be included for a measurement. All as per the design and instruction bank.  1.4 Front Glazeing cash cabin  Providing & fixing 10mm thick toughened clear float glass to shape for front side of the cash counters including cutting the holes and providing & fixing TW beading polished and tinted to approved shade. ( including SWO/Chief Cashier front Glass).  1.5 Aluminium grill on the ceiling of Cash cabin  DOOR & ACCESSORIES  2.1 Main Entrance Door with Fixed Glazing  Providing and fixing aluminium entrance doors with 12mm floatglass (3M frosted sticker) as/design with top & bottom section of 45 by 90mm , 2mm thick section of hindalco/indal anodized in approved colour with 25 micron anodizing along with SS C shaped handles of kitch or equivalent make along with floor spring of hemco/everite make. The item also includes door lock completed to the satisfaction of the architect.  2.2 Supplying and fixing of Dorma/GEZE Dline / Hardwyn/Godrej or approved equivalent Door Closer for wooden door for Cashier.  Supplying and fixing of mortice door lock of hardwyn make HML-480 Lock Body 304  Stainless Stell. (in BM Cabin , S						
door/door frames up to false ceiling heaight. Framework shall be regidly secured to floor, bottom of slab & exisitng walls at 2'-0" c/c with dash fasteners.  1.2 7' Height Glazed partition in Cash cabin Same as of Solid ht. partition, providing Aluminium grill jalli above 1'-0"/3'-0" & up to 7'-0" fixed with steam beech wood beading of finished size 1 1/2" X1" all along the edge. All exposed woodwork to be mealamine polished. All as per the design and instruction Bank.  1.3 4.5' Height Semi Glazed Partition manager cabin / Counter Same as above but of Low height as per design including 10mm Toughened glass with edges polished to be used. All other specs are same as of above, Edges of the partition to be covered with 3" X1.5" Steam beech wood duly melmine polished moulding. 38mm thick flush door: wicket gate also shall be included for a measurement. All as per the design and insturction bank.  1.4 Front Glazeing cash cabin Providing & fixing 10mm thick toughened clear float glass to shape for front side of the cash counters including cutting the holes and providing & fixing TW beading polished and tinted to approved shade. ( including SWO/Chief Cashier front Glass).  1.5 Aluminium grill on the ceiling of Cash cabin 2 DOOR & ACCESSORIES 2.1 Main Entrance Door with Fixed Glazing Providing and fixing aluminium entrance doors with 12mm floatglass (3M frosted sticker) as/design with top & bottom section of 45 by 90mm , 2mm thick section of hindalco/indal anodized in approved colour with 25 micron anodizing along with SS C shaped handles of kitch or equivalent make along with floor spring of hemco/everite make. The item also includes door lock completed to the satisfaction of the architect.  2.2 Supplying and fixing of mortice door lock of hardwyn make HML-480 Lock Body 304 Stainless Stell. (in BM Cabin , Store room 0. Cash cabin shall be Godrej Night latch.  3 WORKING COUNTER						
Framework shall be regidly secured to floor, bottom of slab & existing walls at 2'-0" c/c with dash fasteners.  7' Height Glazed partition in Cash cabin  Same as of Solid ht, partition, providing Aluminium grill jalli above 1'-0" / 3'-0" & up to 7'-0" fixed with steam beech wood beading of finished size 1 1/2" X 1" all along the edge. All exposed woodwork to be mealamine polished. All as per the design and instruction Bank.  1.3 4.5' Height Semi Glazed Partition manager cabin / Counter  Same as above but of Low height as per design including 10mm Toughened glass with edges polished to be used. All other specs are same as of above, Edges of the partition to be covered with 3" X 1.5" Steam beech wood duly melmine polished moulding. 38mm thick flush door: wicket gate also shall be included for a measurement. All as per the design and instruction bank.  1.4 Front Glazeing cash cabin  Providing & fixing 10mm thick toughened clear float glass to shape for front side of the cash counters including cutting the holes and providing & fixing TW beading polished and tinted to approved shade. (including SWO/Chief Cashier front Glass).  1.5 Aluminium grill on the ceiling of Cash cabin  DOOR & ACCESSORIES  2.1 Main Entrance Door with Fixed Glazing  Providing and fixing aluminium entrance doors with 12mm floatglass (3M frosted sticker) as/design with top & bottom section of 45 by 90mm , 2mm thick section of hindalco/indal anodized in approved colour with 25 micron anodizing along with SS C shaped handles of kitch or equivalent make along with floor spring of hemco/everite make. The item also includes door lock completed to the satisfaction of the architect.  2.2 Supplying and fixing of Dorma/GEZE Dline / Hardwyn/Godrej or approved equivalent Door Closer for wooden door for Cashier.  Supplying and fixing of mortice door lock of hardwyn make HML-480 Lock Body 304 Stainless Stell. (in BM Cabin , Store room 0. Cash cabin shall be Godrej Night latch.  Nos 1.00  3 WORKING COUNTER						
c/c with dash fasteners.  7 'Height Glazed partition in Cash cabin Same as of Solid ht. partition, providing Aluminium grill jalli above 1'-0" / 3'-0" & up to 7'-0" fixed with steam beech wood beading of finished size 1 1/2" X 1" all along the edge. All exposed woodwork to be mealamine polished. All as per the design and instruction Bank.  1.3 4.5' Height Semi Glazed Partition manager cabin / Counter Same as above but of Low height as per design including 10mm Toughened glass with edges polished to be used. All other specs are same as of above, Edges of the partition to be covered with 3" X 1.5" Steam beech wood duly melmine polished moulding. 38mm thick flush door: wicket gate also shall be included for a measurement. All as per the design and instruction bank.  1.4 Front Glazeing cash cabin Providing & fixing 10mm thick toughened clear float glass to shape for front side of the cash counters including cutting the holes and providing & fixing TW beading polished and tinted to approved shade. (including SWO/Chief Cashier front Glass).  1.5 Aluminium grill on the ceiling of Cash cabin DOOR & ACCESSORIES  2.1 Main Entrance Door with Fixed Glazing Providing and fixing aluminium entrance doors with 12mm floatglass (3M frosted sticker) as/design with top & bottom section of 45 by 90mm , 2mm thick section of hindalco/indal anodized in approved colour with 25 micron anodizing along with SS C shaped handles of kitch or equivalent make along with floor spring of hemco/everite make. The item also includes door lock completed to the satisfaction of the architect.  Supplying and fixing of Dorma/GEZE Dline / Hardwyn/Godrej or approved equivalent Door Closer for wooden door for Cashier. Supplying and fixing of mortice door lock of hardwyn make HML-480 Lock Body 304 Stainless Stell. (in BM Cabin , Store room 0. Cash cabin shall be Godrej Night latch.  Nos 1.00  3 WORKING COUNTER		door/door frames up to false ceiling healght.				
Sq. Ft.   So.00   Sq. Ft.   Sq. Ft.   So.00   Sq. Ft.   Sq. Ft						
Same as of Solid ht. partition , providing Aluminium grill jalli above 1'-0" / 3'-0" & up to 7'-0" fixed with steam beech wood beading of finished size 1 1/2" X 1" all along the edge. All exposed woodwork to be mealamine polished. All as per the design and instruction Bank.  1.3 4.5' Height Semi Glazed Partition manager cabin / Counter  Same as above but of Low height as per design including 10mm Toughened glass with edges polished to be used. All other specs are same as of above, Edges of the partition to be covered with 3" X 1.5" Steam beech wood duly melmine polished moulding. 38mm thick flush door: wicket gate also shall be included for a measurement. All as per the design and instruction bank.  1.4 Front Glazeing cash cabin  Providing & fixing 10mm thick toughened clear float glass to shape for front side of the cash counters including cutting the holes and providing & fixing TW beading polished and tinted to approved shade. ( including SWO/Chief Cashier front Glass).  1.5 Aluminium grill on the ceiling of Cash cabin  2 DOOR & ACCESSORIES  2.1 Main Entrance Door with Fixed Glazing  Providing and fixing aluminium entrance doors with 12mm floatglass (3M frosted sticker) as/design with top & bottom section of 45 by 90mm , 2mm thick section of hindalco/indal anodized in approved colour with 25 micron anodizing along with SS C shaped handles of kitch or equivalent make along with floor spring of hemco/everite make. The item also includes door lock completed to the satisfaction of the architect.  Supplying and fixing of Dorma/GEZE Dline / Hardwyn/Godrej or approved equivalent Door Closer for wooden door for Cashier.  Supplying and fixing of mortice door lock of hardwyn make HML-480 Lock Body 304 Stainless Stell. (in BM Cabin , Store room 0. Cash cabin shall be Godrej Night latch.  Nos 1.00  2.4 Supplying and fixing of door stopper SS Grade 304, HESSF-2C hardwyn make.  Nos 2.00	1 2		Ca Et	50.00		
to 7'-0" fixed with steam beech wood beading of finished size 1 1/2" X 1" all along the edge. All exposed woodwork to be mealamine polished. All as per the design and instruction Bank.  1.3 4.5" Height Semi Glazed Partition manager cabin / Counter  Same as above but of Low height as per design including 10mm Toughened glass with edges polished to be used. All other specs are same as of above, Edges of the partition to be covered with 3" X 1.5" Steam beech wood duly melmine polished moulding. 38mm thick flush door: wicket gate also shall be included for a measurement. All as per the design and instruction bank.  1.4 Front Glazeing cash cabin  Providing & fixing 10mm thick toughened clear float glass to shape for front side of the cash counters including cutting the holes and providing & fixing TW beading polished and tinted to approved shade. ( including SWO/Chief Cashier front Glass).  1.5 Aluminium grill on the ceiling of Cash cabin  DOOR & ACCESSORIES  2.1 Main Entrance Door with Fixed Glazing  Providing and fixing aluminium entrance doors with 12mm floatglass (3M frosted sticker) as/design with top & bottom section of 45 by 90mm , 2mm thick section of hindalco/indal anodized in approved colour with 25 micron anodizing along with SS C shaped handles of kitch or equivalent make along with floor spring of hemco/everite make. The item also includes door lock completed to the satisfaction of the architect.  2.2 Supplying and fixing of Dorma/GEZE Dline / Hardwyn/Godrej or approved equivalent Door Closer for wooden door for Cashier.  Supplying and fixing of mortice door lock of hardwyn make HML-480 Lock Body 304  Stainless Stell. (in BM Cabin , Store room 0. Cash cabin shall be Godrej Night latch.  Nos 1.00  2.4 Supplying and fixing of door stopper SS Grade 304, HESSF-2C hardwyn make.  Nos 2.00	1.4			30.00		
the edge. All exposed woodwork to be mealamine polished. All as per the design and instruction Bank.  1.3 4.5' Height Semi Glazed Partition manager cabin / Counter  Same as above but of Low height as per design including 10mm Toughened glass with edges polished to be used. All other specs are same as of above, Edges of the partition to be covered with 3" X 1.5" Steam beech wood duly melmine polished moulding. 38mm thick flush door: wicket gate also shall be included for a measurement. All as per the design and insturction bank.  1.4 Front Glazeing cash cabin  Providing & fixing 10mm thick toughened clear float glass to shape for front side of the cash counters including cutting the holes and providing & fixing TW beading polished and tinted to approved shade. (including SWO/Chief Cashier front Glass).  1.5 Aluminium grill on the ceiling of Cash cabin  2 DOOR & ACCESSORIES  2.1 Main Entrance Door with Fixed Glazing  Providing and fixing aluminium entrance doors with 12mm floatglass (3M frosted sticker) as/design with top & bottom section of 45 by 90mm , 2mm thick section of hindalco/indal anodized in approved colour with 25 micron anodizing along with SS C shaped handles of kitch or equivalent make along with floor spring of hemco/everite make. The item also includes door lock completed to the satisfaction of the architect.  2.2 Supplying and fixing of Dorma/GEZE Dline / Hardwyn/Godrej or approved equivalent Door Closer for wooden door for Cashier.  Supplying and fixing of mortice door lock of hardwyn make HML-480 Lock Body 304  Stainless Stell. (in BM Cabin , Store room 0. Cash cabin shall be Godrej Night latch.  Nos 1.00  3 WORKING COUNTER						
instruction Bank.  4.5' Height Semi Glazed Partition manager cabin / Counter  Same as above but of Low height as per design including 10mm Toughened glass with edges polished to be used. All other specs are same as of above, Edges of the partition to be covered with 3" X 1.5" Steam beech wood duly melmine polished moulding, 38mm thick flush door: wicket gate also shall be included for a measurement. All as per the design and insturction bank.  1.4 Front Glazeing cash cabin  Providing & fixing 10mm thick toughened clear float glass to shape for front side of the cash counters including cutting the holes and providing & fixing TW beading polished and tinted to approved shade. ( including SWO/Chief Cashier front Glass).  1.5 Aluminium grill on the ceiling of Cash cabin  DOOR & ACCESSORIES  2.1 Main Entrance Door with Fixed Glazing  Providing and fixing aluminium entrance doors with 12mm floatglass (3M frosted sticker) as/design with top & bottom section of 45 by 90mm , 2mm thick section of hindalco/indal anodized in approved colour with 25 micron anodizing along with SS C shaped handles of kitch or equivalent make along with floor spring of hemco/everite make. The item also includes door lock completed to the satisfaction of the architect.  2.2 Supplying and fixing of Dorma/GEZE Dline / Hardwyn/Godrej or approved equivalent Door Closer for wooden door for Cashier .  Supplying and fixing of mortice door lock of hardwyn make HML-480 Lock Body 304  Stainless Stell. (in BM Cabin , Store room 0. Cash cabin shall be Godrej Night latch.  Nos 1.00  3 WORKING COUNTER						
1.3 4.5' Height Semi Glazed Partition manager cabin / Counter  Same as above but of Low height as per design including 10mm Toughened glass with edges polished to be used. All other specs are same as of above, Edges of the partition to be covered with 3" X 1.5" Steam beech wood duly melmine polished moulding. 38mm thick flush door: wicket gate also shall be included for a measurement. All as per the design and insturction bank.  1.4 Front Glazeing cash cabin  Providing & fixing 10mm thick toughened clear float glass to shape for front side of the cash counters including cutting the holes and providing & fixing TW beading polished and tinted to approved shade. ( including SWO/Chief Cashier front Glass).  1.5 Aluminium grill on the ceiling of Cash cabin  DOOR & ACCESSORIES  2.1 Main Entrance Door with Fixed Glazing  Providing and fixing aluminium entrance doors with 12mm floatglass (3M frosted sticker) as/design with top & bottom section of 45 by 90mm , 2mm thick section of hindalco/indal anodized in approved colour with 25 micron anodizing along with SS C shaped handles of kitch or equivalent make along with floor spring of hemco/everite make. The item also includes door lock completed to the satisfaction of the architect.  2.2 Supplying and fixing of Dorma/GEZE Dline / Hardwyn/Godrej or approved equivalent Door Closer for wooden door for Cashier .  Supplying and fixing of mortice door lock of hardwyn make HML-480 Lock Body 304 Stainless Stell. (in BM Cabin , Store room 0. Cash cabin shall be Godrej Night latch.  Nos 1.00  3 WORKING COUNTER		9				
with edges polished to be used. All other specs are same as of above, Edges of the partition to be covered with 3" X 1.5" Steam beech wood duly melmine polished moulding. 38mm thick flush door: wicket gate also shall be included for a measurement. All as per the design and insturction bank.  1.4 Front Glazeing cash cabin Providing & fixing 10mm thick toughened clear float glass to shape for front side of the cash counters including cutting the holes and providing & fixing TW beading polished and tinted to approved shade. ( including SWO/Chief Cashier front Glass).  1.5 Aluminium grill on the ceiling of Cash cabin DOOR & ACCESSORIES DOOR & ACCESSORIES Sq.Ft. 35.00 Providing and fixing aluminium entrance doors with 12mm floatglass (3M frosted sticker) as/design with top & bottom section of 45 by 90mm, 2mm thick section of hindalco/indal anodized in approved colour with 25 micron anodizing along with SS C shaped handles of kitch or equivalent make along with floor spring of hemco/everite make. The item also includes door lock completed to the satisfaction of the architect.  2.2 Supplying and fixing of Dorma/GEZE Dline / Hardwyn/Godrej or approved equivalent Door Closer for wooden door for Cashier. Supplying and fixing of mortice door lock of hardwyn make HML-480 Lock Body 304 equivalent Door Closer for wooden door for Cashier .  Supplying and fixing of mortice door lock of hardwyn make HML-480 Lock Body 304 Stainless Stell. (in BM Cabin, Store room 0. Cash cabin shall be Godrej Night latch.  Nos 1.00  3 WORKING COUNTER	1.3		Sq.Ft.	161.00		
partition to be covered with 3" X 1.5" Steam beech wood duly melmine polished moulding. 38mm thick flush door: wicket gate also shall be included for a measurement. All as per the design and insturction bank.  1.4 Front Glazeing cash cabin Providing & fixing 10mm thick toughened clear float glass to shape for front side of the cash counters including cutting the holes and providing & fixing TW beading polished and tinted to approved shade. (including SWO/Chief Cashier front Glass).  1.5 Aluminium grill on the ceiling of Cash cabin DOOR & ACCESSORIES 2.1 Main Entrance Door with Fixed Glazing Providing and fixing aluminium entrance doors with 12mm floatglass (3M frosted sticker) as/design with top & bottom section of 45 by 90mm , 2mm thick section of hindalco/indal anodized in approved colour with 25 micron anodizing along with SS C shaped handles of kitch or equivalent make along with floor spring of hemco/everite make. The item also includes door lock completed to the satisfaction of the architect.  2.2 Supplying and fixing of Dorma/GEZE Dline / Hardwyn/Godrej or approved equivalent Door Closer for wooden door for Cashier.  Supplying and fixing of mortice door lock of hardwyn make HML-480 Lock Body 304 2.3 Stainless Stell. (in BM Cabin , Store room 0. Cash cabin shall be Godrej Night latch.  Nos 1.00  2.4 Supplying and fixing of door stopper SS Grade 304, HESSF-2C hardwyn make.  Nos 2.00  WORKING COUNTER		Same as above but of Low height as per design including 10mm Toughened glass				
moulding. 38mm thick flush door: wicket gate also shall be included for a measurement. All as per the design and insturction bank.  1.4 Front Glazeing cash cabin Providing & fixing 10mm thick toughened clear float glass to shape for front side of the cash counters including cutting the holes and providing & fixing TW beading polished and tinted to approved shade. (including SWO/Chief Cashier front Glass).  1.5 Aluminium grill on the ceiling of Cash cabin DOOR & ACCESSORIES 2.1 Main Entrance Door with Fixed Glazing Providing and fixing aluminium entrance doors with 12mm floatglass (3M frosted sticker) as/design with top & bottom section of 45 by 90mm , 2mm thick section of hindalco/indal anodized in approved colour with 25 micron anodizing along with SS C shaped handles of kitch or equivalent make along with floor spring of hemco/everite make. The item also includes door lock completed to the satisfaction of the architect.  2.2 Supplying and fixing of Dorma/GEZE Dline / Hardwyn/Godrej or approved equivalent Door Closer for wooden door for Cashier.  2.3 Supplying and fixing of mortice door lock of hardwyn make HML-480 Lock Body 304 equivalent Door Closer for wooden door for Cashier.  3. Supplying and fixing of mortice door lock of hardwyn make HML-480 Lock Body 304 Stainless Stell. (in BM Cabin , Store room 0. Cash cabin shall be Godrej Night latch.  Nos 1.00  3. WORKING COUNTER		with edges polished to be used. All other specs are same as of above, Edges of the				
measurement. All as per the design and insturction bank.  1.4 Front Glazeing cash cabin Providing & fixing 10mm thick toughened clear float glass to shape for front side of the cash counters including cutting the holes and providing & fixing TW beading polished and tinted to approved shade. ( including SWO/Chief Cashier front Glass).  1.5 Aluminium grill on the ceiling of Cash cabin DOOR & ACCESSORIES 2.1 Main Entrance Door with Fixed Glazing Providing and fixing aluminium entrance doors with 12mm floatglass (3M frosted sticker) as/design with top & bottom section of 45 by 90mm , 2mm thick section of hindalco/indal anodized in approved colour with 25 micron anodizing along with SS C shaped handles of kitch or equivalent make along with floor spring of hemco/everite make. The item also includes door lock completed to the satisfaction of the architect.  2.2 Supplying and fixing of Dorma/GEZE Dline / Hardwyn/Godrej or approved equivalent Door Closer for wooden door for Cashier. Supplying and fixing of mortice door lock of hardwyn make HML-480 Lock Body 304 Stainless Stell. (in BM Cabin , Store room 0. Cash cabin shall be Godrej Night latch.  3 Supplying and fixing of door stopper SS Grade 304, HESSF-2C hardwyn make.  Nos 2.00  3 WORKING COUNTER		partition to be covered with 3" X 1.5" Steam beech wood duly melmine polished				
1.4 Front Glazeing cash cabin Providing & fixing 10mm thick toughened clear float glass to shape for front side of the cash counters including cutting the holes and providing & fixing TW beading polished and tinted to approved shade. ( including SWO/Chief Cashier front Glass).  1.5 Aluminium grill on the ceiling of Cash cabin DOOR & ACCESSORIES  2.1 Main Entrance Door with Fixed Glazing Providing and fixing aluminium entrance doors with 12mm floatglass (3M frosted sticker) as/design with top & bottom section of 45 by 90mm , 2mm thick section of hindalco/indal anodized in approved colour with 25 micron anodizing along with SS C shaped handles of kitch or equivalent make along with floor spring of hemco/everite make. The item also includes door lock completed to the satisfaction of the architect.  2.2 Supplying and fixing of Dorma/GEZE Dline / Hardwyn/Godrej or approved equivalent Door Closer for wooden door for Cashier.  Supplying and fixing of mortice door lock of hardwyn make HML-480 Lock Body 304 equivalent Door Closer for wooden door lock of hardwyn make HML-480 Lock Body 304 Stainless Stell. (in BM Cabin , Store room 0. Cash cabin shall be Godrej Night latch.  Nos 1.00  2.4 Supplying and fixing of door stopper SS Grade 304, HESSF-2C hardwyn make.  Nos 2.00  WORKING COUNTER						
Providing & fixing 10mm thick toughened clear float glass to shape for front side of the cash counters including cutting the holes and providing & fixing TW beading polished and tinted to approved shade. (including SWO/Chief Cashier front Glass).  1.5 Aluminium grill on the ceiling of Cash cabin  2 DOOR & ACCESSORIES  2.1 Main Entrance Door with Fixed Glazing  Providing and fixing aluminium entrance doors with 12mm floatglass (3M frosted sticker) as/design with top & bottom section of 45 by 90mm, 2mm thick section of hindalco/indal anodized in approved colour with 25 micron anodizing along with SS C shaped handles of kitch or equivalent make along with floor spring of hemco/everite make. The item also includes door lock completed to the satisfaction of the architect.  2.2 Supplying and fixing of Dorma/GEZE Dline / Hardwyn/Godrej or approved equivalent Door Closer for wooden door for Cashier.  Supplying and fixing of mortice door lock of hardwyn make HML-480 Lock Body 304 Stainless Stell. (in BM Cabin, Store room 0. Cash cabin shall be Godrej Night latch.  3 Supplying and fixing of door stopper SS Grade 304, HESSF-2C hardwyn make.  Nos 2.00  WORKING COUNTER						
the cash counters including cutting the holes and providing & fixing TW beading polished and tinted to approved shade. (including SWO/Chief Cashier front Glass).  1.5 Aluminium grill on the ceiling of Cash cabin  2 DOOR & ACCESSORIES  2.1 Main Entrance Door with Fixed Glazing  Providing and fixing aluminium entrance doors with 12mm floatglass (3M frosted sticker) as/design with top & bottom section of 45 by 90mm, 2mm thick section of hindalco/indal anodized in approved colour with 25 micron anodizing along with SS C shaped handles of kitch or equivalent make along with floor spring of hemco/everite make. The item also includes door lock completed to the satisfaction of the architect.  2.2 Supplying and fixing of Dorma/GEZE Dline / Hardwyn/Godrej or approved equivalent Door Closer for wooden door for Cashier.  Supplying and fixing of mortice door lock of hardwyn make HML-480 Lock Body 304 Stainless Stell. (in BM Cabin, Store room 0. Cash cabin shall be Godrej Night latch.  3 Supplying and fixing of door stopper SS Grade 304, HESSF-2C hardwyn make.  Nos 2.00  3 WORKING COUNTER	1.4		Sq.Ft.	23.00		
polished and tinted to approved shade. (including SWO/Chief Cashier front Glass).  1.5 Aluminium grill on the ceiling of Cash cabin 2 DOOR & ACCESSORIES 2.1 Main Entrance Door with Fixed Glazing Providing and fixing aluminium entrance doors with 12mm floatglass (3M frosted sticker) as/design with top & bottom section of 45 by 90mm, 2mm thick section of hindalco/indal anodized in approved colour with 25 micron anodizing along with SS C shaped handles of kitch or equivalent make along with floor spring of hemco/everite make. The item also includes door lock completed to the satisfaction of the architect.  2.2 Supplying and fixing of Dorma/GEZE Dline / Hardwyn/Godrej or approved equivalent Door Closer for wooden door for Cashier.  Supplying and fixing of mortice door lock of hardwyn make HML-480 Lock Body 304 Stainless Stell. (in BM Cabin, Store room 0. Cash cabin shall be Godrej Night latch.  3 Supplying and fixing of door stopper SS Grade 304, HESSF-2C hardwyn make.  Nos 2.00  WORKING COUNTER						
1.5 Aluminium grill on the ceiling of Cash cabin 2 DOOR & ACCESSORIES 2.1 Main Entrance Door with Fixed Glazing  Providing and fixing aluminium entrance doors with 12mm floatglass (3M frosted sticker) as/design with top & bottom section of 45 by 90mm , 2mm thick section of hindalco/indal anodized in approved colour with 25 micron anodizing along with SS C shaped handles of kitch or equivalent make along with floor spring of hemco/everite make. The item also includes door lock completed to the satisfaction of the architect.  Supplying and fixing of Dorma/GEZE Dline / Hardwyn/Godrej or approved equivalent Door Closer for wooden door for Cashier .  Supplying and fixing of mortice door lock of hardwyn make HML-480 Lock Body 304 Stainless Stell. (in BM Cabin , Store room 0. Cash cabin shall be Godrej Night latch.  Nos 1.00  2.4 Supplying and fixing of door stopper SS Grade 304, HESSF-2C hardwyn make.  Nos 2.00  WORKING COUNTER						
2.1 Main Entrance Door with Fixed Glazing  Providing and fixing aluminium entrance doors with 12mm floatglass (3M frosted sticker) as/design with top & bottom section of 45 by 90mm, 2mm thick section of hindalco/indal anodized in approved colour with 25 micron anodizing along with SS C shaped handles of kitch or equivalent make along with floor spring of hemco/everite make. The item also includes door lock completed to the satisfaction of the architect.  2.2 Supplying and fixing of Dorma/GEZE Dline / Hardwyn/Godrej or approved equivalent Door Closer for wooden door for Cashier.  Supplying and fixing of mortice door lock of hardwyn make HML-480 Lock Body 304 Stainless Stell. (in BM Cabin, Store room 0. Cash cabin shall be Godrej Night latch.  3 Supplying and fixing of door stopper SS Grade 304, HESSF-2C hardwyn make.  Nos 2.00  WORKING COUNTER		poilsned and tinted to approved snade. (including SWO/Chief Cashier front Glass).				
2.1 Main Entrance Door with Fixed Glazing Providing and fixing aluminium entrance doors with 12mm floatglass (3M frosted sticker) as/design with top & bottom section of 45 by 90mm, 2mm thick section of hindalco/indal anodized in approved colour with 25 micron anodizing along with SS C shaped handles of kitch or equivalent make along with floor spring of hemco/everite make. The item also includes door lock completed to the satisfaction of the architect.  2.2 Supplying and fixing of Dorma/GEZE Dline / Hardwyn/Godrej or approved equivalent Door Closer for wooden door for Cashier.  Supplying and fixing of mortice door lock of hardwyn make HML-480 Lock Body 304 Stainless Stell. (in BM Cabin, Store room 0. Cash cabin shall be Godrej Night latch.  2.4 Supplying and fixing of door stopper SS Grade 304, HESSF-2C hardwyn make.  Nos 2.00  WORKING COUNTER			Sq.Ft.	35.00		
Providing and fixing aluminium entrance doors with 12mm floatglass (3M frosted sticker) as/design with top & bottom section of 45 by 90mm, 2mm thick section of hindalco/indal anodized in approved colour with 25 micron anodizing along with SS C shaped handles of kitch or equivalent make along with floor spring of hemco/everite make. The item also includes door lock completed to the satisfaction of the architect.  2.2 Supplying and fixing of Dorma/GEZE Dline / Hardwyn/Godrej or approved equivalent Door Closer for wooden door for Cashier.  Supplying and fixing of mortice door lock of hardwyn make HML-480 Lock Body 304 Stainless Stell. (in BM Cabin, Store room 0. Cash cabin shall be Godrej Night latch.  2.4 Supplying and fixing of door stopper SS Grade 304, HESSF-2C hardwyn make.  Nos 2.00  WORKING COUNTER			Cα E+	6E 00	<del>                                     </del>	
sticker) as/design with top & bottom section of 45 by 90mm, 2mm thick section of hindalco/indal anodized in approved colour with 25 micron anodizing along with SS C shaped handles of kitch or equivalent make along with floor spring of hemco/everite make. The item also includes door lock completed to the satisfaction of the architect.  2.2 Supplying and fixing of Dorma/GEZE Dline / Hardwyn/Godrej or approved equivalent Door Closer for wooden door for Cashier.  Supplying and fixing of mortice door lock of hardwyn make HML-480 Lock Body 304 Stainless Stell. (in BM Cabin, Store room 0. Cash cabin shall be Godrej Night latch.  2.4 Supplying and fixing of door stopper SS Grade 304, HESSF-2C hardwyn make.  Nos 2.00  WORKING COUNTER	4.1		эų.rt.	03.00	<del>                                     </del>	
hindalco/indal anodized in approved colour with 25 micron anodizing along with SS C shaped handles of kitch or equivalent make along with floor spring of hemco/everite make. The item also includes door lock completed to the satisfaction of the architect.  Supplying and fixing of Dorma/GEZE Dline / Hardwyn/Godrej or approved equivalent Door Closer for wooden door for Cashier.  Supplying and fixing of mortice door lock of hardwyn make HML-480 Lock Body 304 Stainless Stell. (in BM Cabin , Store room 0. Cash cabin shall be Godrej Night latch.  Nos  1.00  2.4 Supplying and fixing of door stopper SS Grade 304, HESSF-2C hardwyn make.  Nos  3 WORKING COUNTER						
C shaped handles of kitch or equivalent make along with floor spring of hemco/everite make. The item also includes door lock completed to the satisfaction of the architect.  2.2 Supplying and fixing of Dorma/GEZE Dline / Hardwyn/Godrej or approved equivalent Door Closer for wooden door for Cashier.  Supplying and fixing of mortice door lock of hardwyn make HML-480 Lock Body 304 Stainless Stell. (in BM Cabin , Store room 0. Cash cabin shall be Godrej Night latch.  Nos 1.00  2.4 Supplying and fixing of door stopper SS Grade 304, HESSF-2C hardwyn make.  Nos 2.00  WORKING COUNTER						
hemco/everite make. The item also includes door lock completed to the satisfaction of the architect.  2.2 Supplying and fixing of Dorma/GEZE Dline / Hardwyn/Godrej or approved equivalent Door Closer for wooden door for Cashier.  Supplying and fixing of mortice door lock of hardwyn make HML-480 Lock Body 304 Stainless Stell. (in BM Cabin , Store room 0. Cash cabin shall be Godrej Night latch.  Nos 1.00  2.4 Supplying and fixing of door stopper SS Grade 304, HESSF-2C hardwyn make.  Nos 2.00  WORKING COUNTER		,				
of the architect.  2.2 Supplying and fixing of Dorma/GEZE Dline / Hardwyn/Godrej or approved equivalent Door Closer for wooden door for Cashier.  Supplying and fixing of mortice door lock of hardwyn make HML-480 Lock Body 304 Stainless Stell. (in BM Cabin , Store room 0. Cash cabin shall be Godrej Night latch.  Nos 1.00  2.4 Supplying and fixing of door stopper SS Grade 304, HESSF-2C hardwyn make.  Nos 2.00  WORKING COUNTER						
2.2       Supplying and fixing of Dorma/GEZE Dline / Hardwyn/Godrej or approved equivalent Door Closer for wooden door for Cashier.       Nos       1.00         2.3       Supplying and fixing of mortice door lock of hardwyn make HML-480 Lock Body 304 Stainless Stell. (in BM Cabin , Store room 0. Cash cabin shall be Godrej Night latch.       Nos       1.00         2.4       Supplying and fixing of door stopper SS Grade 304, HESSF-2C hardwyn make.       Nos       2.00         3       WORKING COUNTER		of the architect.				
Supplying and fixing of mortice door lock of hardwyn make HML-480 Lock Body 304 Stainless Stell. (in BM Cabin , Store room 0. Cash cabin shall be Godrej Night latch.  2.4 Supplying and fixing of door stopper SS Grade 304, HESSF-2C hardwyn make.  Nos 2.00  WORKING COUNTER	2.2	Supplying and fixing of Dorma/GEZE Dline / Hardwyn/Godrej or approved	Nos	1.00		
2.3       Stainless Stell. (in BM Cabin , Store room 0. Cash cabin shall be Godrej Night latch.       Nos       1.00         2.4       Supplying and fixing of door stopper SS Grade 304, HESSF-2C hardwyn make.       Nos       2.00         3       WORKING COUNTER					<del>                                     </del>	
2.4 Supplying and fixing of door stopper SS Grade 304, HESSF-2C hardwyn make.  Nos 2.00  WORKING COUNTER	2.3			1.00		
3 WORKING COUNTER		, ,	1.00			
	2.4	Supplying and fixing of door stopper SS Grade 304, HESSF-2C hardwyn make.	Nos	2.00		
	3	WORKING COUNTER				

S.NO.	DESCRIPTION	UNIT	QTY.	RATE	AMOUNT
	Providing and fixing Chief Cash Counter in split-levels @ 2'-6" (height 750mm) & 18" (1140mm) with 2'-6" & 15" wide each respectively. Upper levels having shall be finished with 1.0mm thick laminate of approved shade and colour with approved adhesive to 19 mm thick commercial ply top. Edges of 18" wide counter shall be finished with 1.0mm thick laminate of approved shade and colour. Lower tier shall be made of 19 mm thick ply wood finished in 1.5mm thick laminate. Exposed edge having steam beech wood edging of size 1 ½" x 1". Vertical face shall have 19mm thick ply wood over pine wood framework as per requirement of design. All exposed surfaces shall be finished with 1.0mm thick laminate of approved shade and colour.				
	1 no. prefabricated metal computer key board tray including drawer slides 12.5" x 22" tray with 14" telescopic slides including L – brackets for securing to the table top. Chest of drawers (size 1'-4" x 2'-0" x 2'-5") made of 19mm thick commercial ply wood having three drawers finished with 1.0mm thick Laminate on all sides. Each drawer shall have locking system and 6" long S.S. brushed finished handle, drawer slides etc. of approved make. All exposed edges of ply wood sealed with Steam beech wood beading of size ¼" x ¾". All beading and exposed wood shall be melamine polished and non-laminate surface to be enamel painted. Item includes readymade metal powder coated CPU trolley, grommet, footrest for each seat. All complete as per approval and instructions of the Architect / employer.The rate also include providing and fixing painting a foot rest using hard wood 100 x 25mm size 1st class seasoned country frame.				
	Payment will be made only on the centerline measurement. The rate shall include the cost of providing skirting of 100mm wide lined with 1.0mm thk laminate and providing & fixing a border at top of 100mm wide lined with 1.0mm thk laminate comlpete.				
3.2	RUNNING COUNTER  Providing and fixing staff counter/SWO in split-levels @ 2'-6" (750 mm) & 3'1"	Rft.	15.00		
	with 2'-6" (750 mm) & 9" wide each respectively . Upper levels having surfaces shall be finished with 1.0mm thick laminate of approved shade. Lower tier shall be made of 19mm thick ply wood and finished in 1.5mm thick laminate. Working top having steam beech wood edging of size 1 ½" x 1". Vertical face shall have 19 mm thick commercial ply over pine wood framework as per requirement of design. All exposed edges of ply wood sealed with Steam beech wood beading of size $1$ 4" x $1$ 4". All exposed surfaces shall be finished with 1.0mm thick laminate of approved shade.				
	The item includes Chest of drawers (size 1'-4" x 2'-0" x 2'-5") made of 19mm thick commercial ply wood having One drawers at top and a storage cabinet below having shutters of 19mm thick ply wood finished with 1.0mm thick Laminate on all sides. 1 no. prefabricated metal computer key board tray including drawer slides 12.5" x 22" tray with 14" telescopic slides including L – brackets for securing to the table top for each seat. All beading and exposed wood shall be melamine polished and non-laminate surface to be enamel painted. Item includes 1'-3" high 12mm thick toughned glass above upper tier and readymade metal powder coated CPU trolley, grommet, foot rest for each seat. All complete as per approval and instructions of the Architect / employer.The rate also include providing and fixing painting a foot rest using hard wood 100 x 25mm size 1st class seasoned country frame. Payment will be made only on the centerline measurement.				
	The rate shall include the cost of providing skirting of 100mm wide lined with 1.0mm thk laminate and providing & fixing a border at top of 100mm wide lined with 1.0mm thk laminate comlpete.				
4	TABLE & FURNITURE				
4.1	MANAGER TABLE ( Size:- 6'-0" x 2'-6") ht. 2'-6" Providing and fixing tables made out of 19 mm thick commercial ply over hard wood frame work finished with 1.5mm thick laminate of approved shade. Top having steam beech wood edging of size 2" x 1 ¾". 10mm thick clear float glass with beveled edges shall be provided on the finished to 19mm thk Comm.ply wood of approved make cladded with 1mm thk. laminate( color with vertical grain) as per design in all visible areas. All the exposed edges to be covered with wooden steam beech lippings and mouldings duly malamine polish. The drawers to be made out of 19mm thk ply wood with 1.0 mm laminate finish in the front , and bottom to be made out of 6mm plywood and it should play in drawer sliding telescopic channels. The inside of the drawer to be duly paint & Table back side wil be 1mm laminate. A leg rest to be provided duly polished made out of 3"x2" Wooden Section.	Nos	1.00		

	DESCRIPTION	UNIT	QTY.	RATE	AMOUNT
	A shutter to be made by 19mm ply wood cladded with 1.0mm laminate . The				
	necessary locks handles to be provided in each drawers and shutters. 3" x 1/2"				
	wooden skiritng to be provided in all visible areas duly polished. The necessary				
	wire managers(SS) to be provided on the tables and provision for lights to be kept if				
	required in the front of the table. All the exposed areas to be duly malamine polished				
	The work to be completed as per design and approval of the Bank. The table should				
	have key board tray and CPU Trolly to be Modular. All as per the design and				
4.2	instructions Bank.	M	1.00		
4.2	OFFICER TABLE WITHOU ( Size:- 6'-0" x 2'-6") ht. 2'-6" STORAGE & SIDE UNIT	Nos	1.00		
5 5.1	Side and Back Unit	-			
3.1	Providing and fixing Side Unit/ Back unit 400 mm depth made out of 19mm ply				
	wood finished with 1.0mm laminate in all exposed areas and top shall be 1.5 mm				
	thick . The drawers to be made out of 19mm commercial plywood and cladded				
	with 1.0mm laminate and bottom made out of 6mm comm ply duly painted in				
	matching tone and it should play on drawer sliding channels . The shutters to be				
	made out of 19mm commercial ply wood and should play on drawer sliding castors				
	on powder coated channels. The necessary locks , handles, etc to be provided . 3"	NO	2.00		
	x1/2 wooden skirting to be provided duly polished as per matching tone all along	110	2.00		
	the visible areas. Inside of the unit to be enamel painted in matching tone. All the				
	exposed edges of the boards/ply woods to be coverd with woden				
	lippings/mouldings duly polished all complete. The work to be completed as per				
	approval and specification of the Architect.				
	approval and specification of the Architect.				
5.2	2.5 feet height Storage	Sq.Ft.	30.00		
	Providing and fixing Full /Low height Cabiner400mm deep made out of 19mm thk				
	plywood finished with 1.0mm laminate in all exposed areas . The Shutter to be				
	made out of 19mm ply wood in the front cladded with 1.0mm laminate( color,				
	vertical grain) . and bottom made out of 6mm plywood duly painted in matching				
	tone and shelves 19mm thk comm ply wood to fixed inside storage. The shutters to				
	be made out of 19mm ply wood . The necessary locks , handles, etc to be provided .				
	$3" \times 1/2$ wooden skiritng to be provided duly polished as per matching tone all along				
	the visible areas . Inside of the unit to be enamel paint finish . All the exposed edeges				
	of the boards/plywoods to be coverd with wooden lippings/mouldings duly				
	polished all complete. All as per the design and instructions Bank.				
6	OTHER MISCELLANEOUS ITEMS				
6.1	PIN UP / NOTICE BOARD				
	Providing and fixing soft board with necessary framework with 12mm BWR				
	plywood on top 12 jolly board to be fixed finished with fabric @Rs80, with	NO	4.00		
	necessary mouldings duly polished along the periferi. All as per the design and	NO	1.00		
	instructions Bank.				
6.2	WRITING LEDGER & Cheque & sugestion box	NO	1.00		
	Providing and fixing writing ledge as per design minium 5 ft length made out 19mm				
	comm. board with necessary grove patterns with 1.0mm laminate. 10mm thk				
	machine polished glass to be provided on top of the writing ledge. Small boxes to be				
	made out of 12mm comm. ply to be made on top of the writing ledge finished with				
	1.0 mm laminate, inside enamel painted and rate should be included providing				
	fixing of sugestion box & Cheque deposit box as per approval of bank .The work to				
	be completed as per design and approval of the architect.				
6.3					
6.3	be completed as per design and approval of the architect.				
6.3	be completed as per design and approval of the architect.  Main Electrical Panel Cabinet	Sq.Ft.	45.00		
6.3	be completed as per design and approval of the architect.  Main Electrical Panel Cabinet  Providing and fixing of DB Shuttering formed of 12mm thk plywood wood on 12mm thick Gypsum board (fire Proof) with finsih as per Item no 1 for inside and out side shutters finished with laminate on outer surface with SS (4Nos) louvre perforation and necessary	Sq.Ft.	45.00		
	be completed as per design and approval of the architect.  Main Electrical Panel Cabinet  Providing and fixing of DB Shuttering formed of 12mm thk plywood wood on 12mm thick Gypsum board (fire Proof) with finsih as per Item no 1 for inside and out side shutters finished with laminate on outer surface with SS (4Nos) louvre perforation and necessary hardware,hinges etc complete as per details. All as per the design and instructions Bank.	Sq.Ft.	45.00		
6.3	be completed as per design and approval of the architect.  Main Electrical Panel Cabinet  Providing and fixing of DB Shuttering formed of 12mm thk plywood wood on 12mm thick Gypsum board (fire Proof) with finsih as per Item no 1 for inside and out side shutters finished with laminate on outer surface with SS (4Nos) louvre perforation and necessary hardware, hinges etc complete as per details. All as per the design and instructions Bank.  Shutter boxing for ROLLING SHUTTER	Sq.Ft.	45.00		
	be completed as per design and approval of the architect.  Main Electrical Panel Cabinet  Providing and fixing of DB Shuttering formed of 12mm thk plywood wood on 12mm thick Gypsum board (fire Proof) with finsih as per Item no 1 for inside and out side shutters finished with laminate on outer surface with SS (4Nos) louvre perforation and necessary hardware, hinges etc complete as per details. All as per the design and instructions Bank.  Shutter boxing for ROLLING SHUTTER  P & F shutter boxing made of 19 m.m. phenol bonded ply IS 303 grade including hatch fir	Sq.Ft.	45.00		
	be completed as per design and approval of the architect.  Main Electrical Panel Cabinet  Providing and fixing of DB Shuttering formed of 12mm thk plywood wood on 12mm thick Gypsum board (fire Proof) with finsih as per Item no 1 for inside and out side shutters finished with laminate on outer surface with SS (4Nos) louvre perforation and necessary hardware, hinges etc complete as per details. All as per the design and instructions Bank.  Shutter boxing for ROLLING SHUTTER  P & F shutter boxing made of 19 m.m. phenol bonded ply IS 303 grade including hatch fir pulling down & up the rolling shutter. The box to be laminated with aluminium composite	Sq.Ft.	45.00		
	be completed as per design and approval of the architect.  Main Electrical Panel Cabinet  Providing and fixing of DB Shuttering formed of 12mm thk plywood wood on 12mm thick Gypsum board (fire Proof) with finsih as per Item no 1 for inside and out side shutters finished with laminate on outer surface with SS (4Nos) louvre perforation and necessary hardware, hinges etc complete as per details. All as per the design and instructions Bank.  Shutter boxing for ROLLING SHUTTER  P & F shutter boxing made of 19 m.m. phenol bonded ply IS 303 grade including hatch fir pulling down & up the rolling shutter. The box to be laminated with aluminium composite panel of 3.0 m.m. completed to the satisfaction of architect. Front surface will be taken for	•			
	be completed as per design and approval of the architect.  Main Electrical Panel Cabinet  Providing and fixing of DB Shuttering formed of 12mm thk plywood wood on 12mm thick Gypsum board (fire Proof) with finsih as per Item no 1 for inside and out side shutters finished with laminate on outer surface with SS (4Nos) louvre perforation and necessary hardware, hinges etc complete as per details. All as per the design and instructions Bank.  Shutter boxing for ROLLING SHUTTER  P & F shutter boxing made of 19 m.m. phenol bonded ply IS 303 grade including hatch fir pulling down & up the rolling shutter. The box to be laminated with aluminium composite	•			

Mohit & Associates. Architects,Interiors .Estimators& Designers.

L-2/554-, Vineet Khand, Gomti Nagar,Lucknow.
Phone.9582218092
E-Mail: mohitg.gupta2783@gmail.com

	BILL OF QUANTITY FOR ELECTRICAL WORKS FOR REFURNSHING OF BARODA UP GRAMIN BANK BRANCH AT BISALPUR,PILBHIT(UP)						
S.No		Unit	Qty.	Rate	Amount		
1	A - Light, Fan, 16amp/6 amp points  Light, Fan & 6 A switch points: S/F of light, fan & exhaust fan points controlled thru Anchor make Roma type switch(Modular). It shall have 3nos.1.0sq.mm stranded Cu. Wire in 19mm M S conduit pipe heavy duty 16swg concealed in wall/ floor/ panelling/ partitions or above false ceiling as per requirement. The work shall also include for cutting chase for conduits and moulded boxes, if required, in the wall/ floor (Without damaging the building/wall) along with clamping the conduit at every 450mm interval & finally finishing the surface & matching the same with the existing surface. The rate should include the cost of all materials, labour, T&P, taxes & levies, scaffolding, shifting of furniture, carting away the debris and cleaning the floor etc. The job shall be complete & to the entire satisfaction of the Bank.	Point	36				
2	6 A switch & socket points: S/F of 6A switch points with an additional indicator & 6Amp 5 pin socket. Anchor make Roma Type switch & socket(Modular). The connections shall be made with 3nos. 1.0sq.mm stranded Cu. Wire (Phase, Neutral & earth). The rate should include the cost of all materials, labour, T&P, taxes & levies, scaffolding, shifting of furniture, carting away the debris and cleaning the floor etc.The job shall be complete & to the entire satisfaction of the Bank.	Point	4				
3	Circuit Wiring ( Light, fan, 6Amps Switch points): Supply & laying of circuit wiring for light, Fan & 6 Amp. Switch points with 3nos. 1.5sq.mm Cu stranded wires laid in 19mm M S conduit pipe heavy duty 16swg concealed in wall/ floor/ panelling/ partitions or above false ceiling as per requirement. The work shall also include for cutting chase for conduits and moulded boxes, if required, in the wall/ floor (Without damaging the building/wall) along with clamping the conduit at every 450mm interval & finally finishing the surface & matching the same with the existing surface. The rate should include the cost of all materials, labour, T&P, taxes & levies, scaffolding, shifting of furniture, carting away the debris and cleaning the floor etc. The job shall be complete & to the entire satisfaction of the Bank.	m	110				
4	Circuit Wiring (6/16Amps power Points): S/F of circuit wiring for 6/16 Amp. Switch points with 2nos. 3.5sq.mm Cu wire & 1no. 1.5sq.mm earth wire laid in 19mm M S conduit pipe heavy duty 16swg concealed in wall/ floor/ panelling/partitions or above false ceiling as per requirement. The work shall also include for cutting chase for conduits and moulded boxes, if required, in the wall/ floor (Without damaging the building/wall) along with clamping the conduit at every 450mm interval & finally finishing the surface & matching the same with the existing surface. The rate should include the cost of all materials, labour, T&P, taxes & levies, scaffolding, shifting of furniture, carting away the debris and cleaning the floor etc. The job shall be complete & to the entire satisfaction of the Bank. (5ckts -2 clerk counter, 2 officer, 1 cash cabins, 1 water cooler)	m	25				

5	6/16Amp. Switch Sockets: S/Fof 6/16A Anchor (Modular)switch socket for power points. The connection shall be made with 2x.5sq.mm Cu stranded wire (For phase & neutral) and 1x2.0sq.mm Cu stranded wire for earth. The work shall also include for cutting chase for conduits if required, in the wall/ floor (Without damaging the building/wall) & matching the same with the existing surface. The rate should include the cost of all materials, labour, T&P, taxes & levies, scaffolding, shifting of furniture, carting away the debris and cleaning the floor etc. The job shall be complete & to the entire satisfaction of the Bank.	Each	4	
	C - UPS			
1	S/laying of 4 core 10 sq.mm PVC armoured Aluminium conductor cable from main Panel to 4way TPN Db in the UPS room to be laid in 25/32mm heavy duty PVC conduit/ pipe & run on surface or concealed in wall/ floor/ flase ceiling. (Finolex/Skytone/ Cable corpn.)	m	15	
2	Supply & fixing flush type Single door IP20 4way TPN distribution board for regulating UPS supply complete with 63A TP MCB as incomer & 2nos. 32A DP MCB as outgoings (Assumed 2nos. 5Kva UPS - one Hot & one Sb.)	Each	1	
3	Supply & laying of incoming & outgoing wiring to & from UPS with 2x 4.0sq.mm + 1x 1.5sq.mm (earthing) stranded Cu. wire conductor (Finolex/Anchor/Skytone) to be laid in 20/25 mm flexible PVC pipe heavy duty to UPS incoming & from UPS outgoing to DP MCB in 16way SPN Db.	m	8	
4	Supply & fixing of 12way SPN Db flush type single door IP 20 - MDS/ Hagers/ Siemens complete as under	Each	1	
	Incoming - 32A DP MCB - 1Nos.			
<u> </u>	6Nos SP 6/10A MCB of 10ka rating (MDS/ Hagers/ Siemens/ ABB) Supply & fixing of 4nos. 6A switches & sockets (Modular)complete with			
5	computer point circuit wiring with 2x2.5sq.mm + 1x 1sq.mm stranded Cu. Single core Copper conductor (Finolex/Anchor/RPG) to be laid in 19mm M S conduit pipe heavy duty 16swg or 1" PVC casing caping vertical drops heavy duty laid & concealed in wall/ floor/ panelling/ partitions or above false ceiling as per requirement. 2 Nodes per circuit	Per Node	8	
	D - DISTRIBUTION MAINS			
1	S/F of 3 nos. 100Amps Kit kat set link type with heavy duty neutral link and making its connection from electronic meter c/w wooden board etc.	Set	1	
2	Supply & erection of 6way Electric panel made of 16 gauge M.S sheet with double coated painting consisting 3No (4x40)mm copper strips of suitable length for 200 Amp current rating with supply & erection of followings 1) 63Amp TPN switch 1No make HPI/HavelIs/standard with HRC fuses II) 63 Amp D.P change over switch 1No III)63A Rotary switch -1No IV)10 Amp SP MCB-6No v)Three phase indicator NOTE- Cost of conection of 3 Phase energy meter is incluiding in the job & All internal wiring in D.B Should be 10Sq mm wire.	Set	1	
3	Main cabling work from fuse Kit kats to Panel: Supply, laying, testing & commissioning of 4c x 16sq. mm XLPE insulated Alumium conductor armoured cables from 100A link type fuse kit kats to the incoming of the main Panel including effecting proper connections with lugs, The armouring should be connected at both ends properly with Panel body and TPN Db body. The cable should be laid on surface with proper clamps or laid & concealed in wall/ floor/ paneling/ false ceiling complete in all respect. The work also includes cutting chases for conduits in the wall/ floor (Without damaging the building) along with clamping the cable at every 450mm interval & finally finishing the surface & matching the same with the existing surface. The rate should include the cost of all materials, labour, T&P, taxes, levies, scaffolding, shifting of furniture, carting away the debris and cleaning the floor etc. The job shall be complete & to the entire satisfaction of the Bank/Architect.	m	5	
4	S/ laying of XLPE insulated armoured Al. Conductor cable including cost of lugs, cable glands etc.			

	4c x 10sq.mm for 4way TPN Db for PP Db	m	10		I
5	Supply, installtion, testing & commissioning of flush mounted 4way TPN	- '''	10		
Ū	distribution boards double door IP -42 for PP complete in all respects as	Each	1		
	under - Siemens/ MDS/ Hagers				
	Incomer - 63A TP MCB 10 KA Rating - (Siemens/ MDS/ Hagers/ Schnider)				
	neutral to be directly connected to neutral bus				
	Outgoing				
	R - 16/ 16/16A				
	Y - 16/ 16A				
	B - 16/ 16A				
	Blanking Plates - 5nos.				
7	Glow sign Board - Circuit wiring with 2x4sq.mm + 1x 2.5sq.mm stranded Cu. conductor (Finolex/Anchor/Skytone) to be laid in 19mm M S conduit pipe heavy duty 16swg laid & concealed in wall/ floor/ panelling/ partitions or above false ceiling as per requirement. The rates should include the cost of all materials, labour, T&P, taxes & levies, scaffolding, shifting of furniture, carting away the debris and cleaning the floor etc.The job shall be complete & to the entire satisfaction of the Bank.	m	6		
	F- EARTHING				
1	S/burying of 600 x 600 x 3mm Cu. Plate Vertically for earthing, with its top at least 3m below GL complete with 20mm GI pipe & funnel for watering & one earthing lead of 25x3 mm Copper strip (Assumed length of 10m - beyond 10m to be paid extra) in 32mm dia. G.I. Pipe upto switch board/Main Db, 300mm square CI frame with hinged cover, masonary housing, alternate layers of charcoal/coke & salt at least 150mm thick all around complete in all respects with guaranteed earth resistance to be ensured 1 Ohm in all cases. The 25x3mm Copper strip shall be terminated on a separate 6way earthlink for UPS. The connections for Panel earthing & earth bus in the panel should be taken from this earthlink. (1for power system &1 for UPS). The distance between two earthing pits to be 10ft or more.	Job	2		
2	Supplying, laying & fixing of 10 sq mm. copper pvc insulated wire covered with GI pipes from earthing plate to main panel.if required beyond 10m	Per M.	20		
	G - SUPPLY & FIXING ITEMS				
1	S/F 4ft 20w Led Tube light fitting - Phillips ,WIPRO make approved by Bank/ Architect	Each	21		
2	S/F of angle holder for bulbs including cost of 15 w led lamp	Each	1		
3	S/F of wall mounted fan 400mm sweep with switch &socket -Bajaj/ Crompton/ Alsthom	Each	1		
4	Supplying & Fixing 1200mm dia Ceiling Fans usha Model Senator Max colour specified by the bank with all necessary fitting like U hook,Rod for hanging, length as/site required.	Each	12		
5	Supplying & Fixing electronics regulator for Ceiling Fans.	Each	12		
8	Supply & Fixing of Exhaust fresh air fan 300mm - Crompton Greaves/ Usha/ Khaitan/ Bajaj	Each	2		
	Total Cost of works			Rs-	
	* GST EXTRA AS APPLICABLE				
	Note - 1) All electrical items body earthing connections to be made properly & checked throughly.				
	2) All cable connections to be properly terminated thru lugs.				

### **Mohit & Associates.**

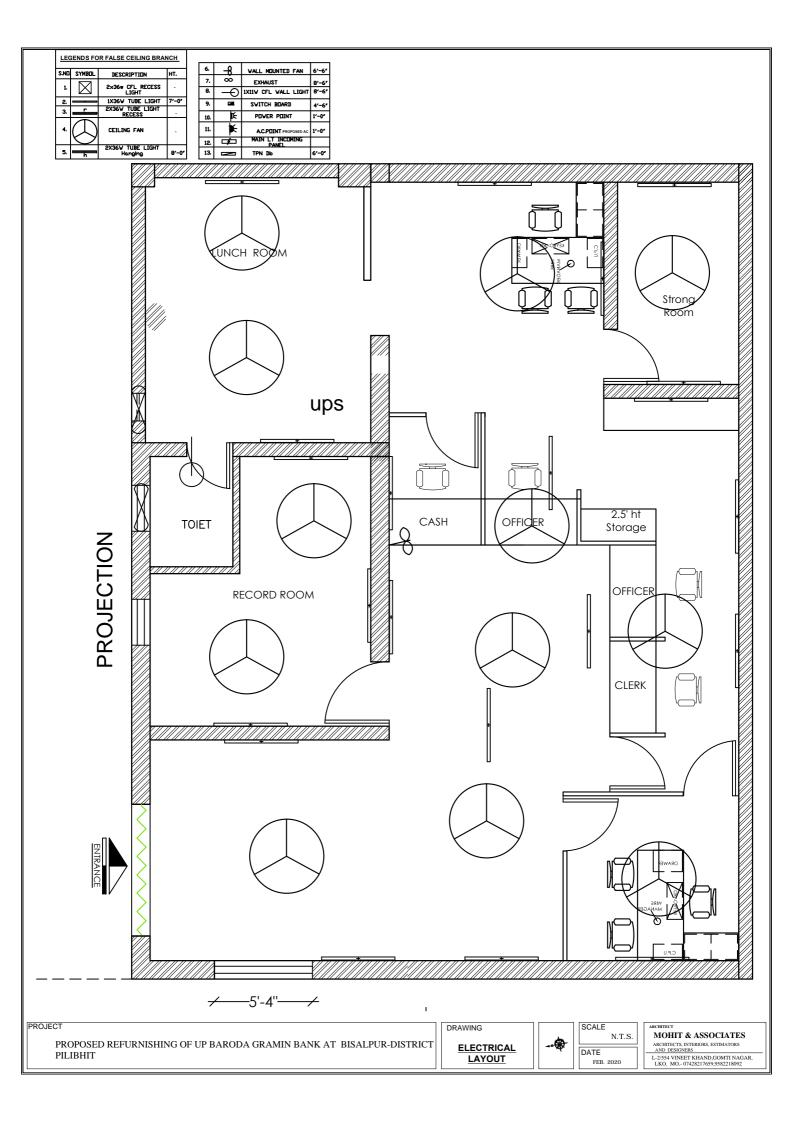
Architects, Interiors . Estimators & Designers.

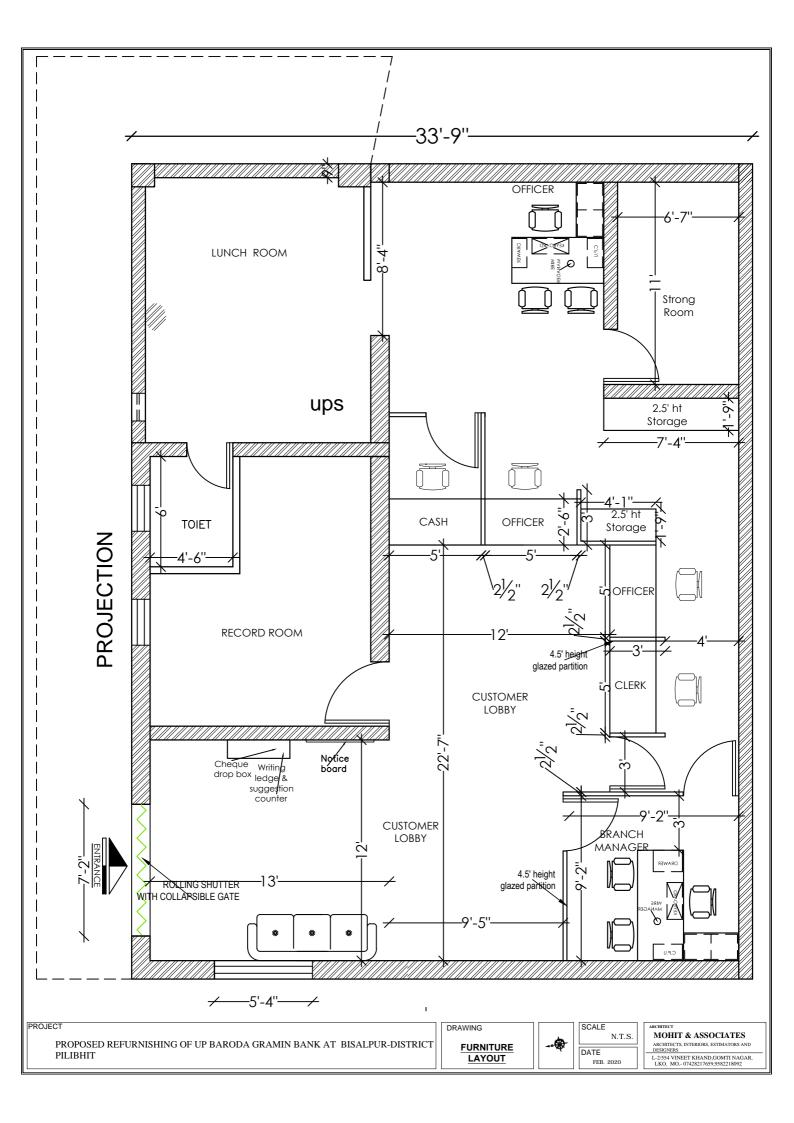
L-2/554-, Vineet Khand, Gomti Nagar, Lucknow. Phone. 9582218092

E-Mail: mohitg.gupta2783@gmail.com

# TENDER OF BARODA UP GRAMIN BANK BRANCH AT BISALPUR, PILBHIT (UP)

A	DATA CABLING WORK				
S.No.	DESCRIPTION	QTY	UNIT	RATE	TOTAL
				(In Rs)	(In Rs)
1	Supply & drawing of CAT-6 UTP 4pair network cable in suitable size heavy duty PVC conduit and conduct accessories (maximum 2runs of cable in 20mm PVC pipe. Maximum 4runs of cable in 25mm PVC pipe)				
1.01	CAT-6 4 Pair cable excluding the cost of pvc pipe	100	Mtr		
2	PVC CONDUIT LAYING Supply & laying of 20/25mm Heavy duty ISI PVC pipe with all necessary pvc accessories excluding the cost of circuit				
2.02	20mm ISI (H)	45	Mtr		
2.02	25mm ISI (H)	50	Mtr		
3	Supply & fixing of single modular I/O Box with face plate and connections	6	Nos		
4	Supply&Installation of 24 Port CAT 6 Switch	1	Nos		
5	Supply & fixing of 24port Patch panel. The rate inclusive of terminations and interconnections.	1	Nos		
6	Supply and fixing 9U rack of (APW or NETRECK) make with 5 power strip. The rack shall have ventilation fans & locking arrangements.	1	Nos		
7	Supply and providing patch chord with CAT 6 UTP 4pair cable min. 1m length.	6	Nos		
8	Supply and providing patch chord with CAT 6 UTP 4pair cable min. 2m length.	6	Nos		
	TOTAL			Rs	





#### **Mohit & Associates.**

Architects, Interiors . Estimators & Designers.

L-2/554-, Vineet Khand, Gomti Nagar,Lucknow.
Phone.9582218092
E-Mail: mohitg.gupta2783@gmail.com

# SUMMARY FOR INTERIOR REFURNISHING WORK FOR BARODA UP GRAMIN BANK BRANCH AT CHURRA SHAKATPUR PILBHIT (UP)

BRANCH AT CHURRA SHAKATPUR,PILBHIT(UP)				
S.NO	DESCRIPTION	AMOUNT (Rs.)		
A	SCHEDULE - 'A' (FURNISHING WORK)			
В	SCHEDULE - 'B' ( ELECTRICAL WORK )			
С	SCHEDULE - 'C' ( DATA CABLING )			
	TOTAL SCHEDULE A+B+C=			
	IF ANY DISCOUNT			
	DISCOUNT AMOUNT			
	GRAND TOTAL			
	NOTE :- GST (WCT) TAX WILL BE EXTRA.			
	Contractor Signature & Seal			
	GST No:-			

Mohit & Associates.
Architects,Interiors .Estimators&

Designers.

L-2/554-, Vineet Khand, Gomti Nagar, Lucknow. Phone. 9582218092 E-Mail: mohitg.gupta 2783@gmail.com

	B.O.Q OF REFURNISHING WORK BARODA UP GRAMIN BANK BRANCH AT CHURRA SHAKATPUR,PILBHIT(UP)						
Δ	A   SCHEDULE - 'A' (FURNISHING WORK)						
S.NO.	DESCRIPTION	UNIT	QTY.	RATE	AMOUNT		
1	PARTITIONS WORK						
1.1	FULL / LOW HEIGHT SOLID PARTITION / DOOR /UPS	Sq.Ft.	65.00				
	Full ht. Solid Partition up to ceiling only WITH LOUVRE :- Providing and fixing solid						
	partition, the framing shall made out of aluminium hollow section of 65mm x						
	37mm size 1.5mm thick of JINDAL / INDAL as internal frame structure placed horizontally & vertically at max distance of 2'-0" x 2'-0" center to center. Fixing 6						
	mm thick commercial ply on both sides with 1.0mm thick laminate on top of						
	approved shade with groove pattern as per instructions of Architect. The rate shall						
	include the cost of providing skirting of 100mm wide lined with 1mm thk laminate						
	and providing & fixing a border at top of 100mm wide lined with 1mm thk laminate						
	complete. Laminate Should be considered up to two or three color combination. The						
	edge beadings with steam beach wood should be finished with melamine polish if						
	required, frame work above false ceiling done shall not be measured but contractor may factor it while quoting there rates as measurment up to false ceiling lvl						
	may factor it willie quoting there rates as measurment up to faise ceiling ivi.						
	The rate inclusive of providing & fixing of required flush door of 37mm thick						
	approx. with 1.0mm th.laminate both side with steem beech wood chowkhat of size						
	75mm x 65mm approx and Item includes Heavy-duty SS ball bearing butt hinges						
	100 x 5.5 mm (4 Nos. per shutter) with screws etc. The shade of laminate finish to be						
	got approved from Bank All as per the design and instructions Bank.						
	Note :- For the purpose of payment partition shall be measured including the area of						
	door/door frames up to false ceiling heaight.						
	Framework shall be regidly secured to floor, bottom of slab & exisiting walls at 2'-0"						
1.2	c/c with dash fasteners. 7' Height Glazed partition in Cash cabin	Sq.Ft.	50.00				
1.2	Same as of Solid ht. partition, providing Aluminium grill jalli above 1'-0" / 3'-0" & up	•	50.00				
	to 7'-0" fixed with steam beech wood beading of finished size 1 1/2" X 1" all along						
	the edge. All exposed woodwork to be mealamine polished. All as per the design and						
4.0	instruction Bank.	C . E	161.00				
1.3	4.5' Height Semi Glazed Partition manager cabin / Counter Same as above but of Low height as per design including 10mm Toughened glass	Sq.Ft.	161.00				
	with edges polished to be used. All other specs are same as of above, Edges of the						
	partition to be covered with 3" X 1.5" Steam beech wood duly melmine polished						
	moulding. 38mm thick flush door: <b>wicket gate</b> also shall be included for a						
	measurement. All as per the design and insturction bank.						
1.4	Front Glazeing cash cabin	Sq.Ft.	23.00				
	Providing & fixing 10mm thick toughened clear float glass to shape for front side of the cash counters including cutting the holes and providing & fixing TW beading						
	polished and tinted to approved shade. ( including SWO/Chief Cashier front Glass).						
	r						
1.5	Aluminium grill on the ceiling of Cash cabin	Sq.Ft.	35.00				
2.1	DOOR & ACCESSORIES  Main Entrance Door with Fixed Glazing	Sq.Ft.	65.00				
2.1	Providing and fixing aluminium entrance doors with 12mm floatglass (3M frosted	oq.r.t.	03.00				
	sticker) as/design with top & bottom section of 45 by 90mm, 2mm thick section of						
	hindalco/indal anodized in approved colour with 25 micron anodizing along with SS						
	C shaped handles of kitch or equivalent make along with floor spring of						
	hemco/everite make. The item also includes door lock completed to the satisfaction						
ļ	of the architect. Supplying and fixing of Dorma/GEZE Dline / Hardwyn/Godrej or approved						
2.2	equivalent Door Closer for wooden door for Cashier.	Nos	1.00				
	Supplying and fixing of mortice door lock of hardwyn make HML-480 Lock Body 304 $$		-				
2.3	Stainless Stell. (in BM Cabin , Store room 0. Cash cabin shall be Godrej Night latch.	Nos	1.00				
2.4	Supplying and fixing of door stopper SS Grade 304, HESSF-2C hardwyn make.	N	2.00				
2.4	oupprying and fixing of door scopper 33 drade 304, HESSF-26 hardwyn hidke.	Nos	2.00				

S.NO.	DESCRIPTION	UNIT	QTY.	RATE	AMOUNT
3	WORKING COUNTER				
	WORKING COUNTER  CASH COUNTERS  Providing and fixing Chief Cash Counter in split-levels @ 2'-6" (height 750mm) & 18" (1140mm) with 2'-6" & 15" wide each respectively. Upper levels having shall be finished with 1.0mm thick laminate of approved shade and colour with approved adhesive to 19 mm thick commercial ply top. Edges of 18" wide counter shall be finished with 1.0mm thick laminate of approved shade and colour. Lower tier shall be made of 19 mm thick ply wood finished in 1.5mm thick laminate. Exposed edge having steam beech wood edging of size 1 ½" x 1". Vertical face shall have 19mm thick ply wood over pine wood framework as per requirement of design. All exposed surfaces shall be finished with 1.0mm thick laminate of approved shade and colour.  1 no. prefabricated metal computer key board tray including drawer slides 12.5" x 22" tray with 14" telescopic slides including L – brackets for securing to the table top. Chest of drawers (size 1'-4" x 2'-0" x 2'-5") made of 19mm thick commercial ply wood having three drawers finished with 1.0mm thick Laminate on all sides. Each drawer shall have locking system and 6" long S.S. brushed finished handle, drawer slides etc. of approved make. All exposed edges of ply wood sealed with Steam beech wood beading of size ¾" x ¾". All beading and exposed wood shall be melamine polished and non-laminate surface to be enamel painted. Item includes readymade metal powder coated CPU trolley, grommet, footrest for each seat. All complete as per approval and instructions of the Architect / employer. The rate also	Rft.	5.00		
	include providing and fixing painting a foot rest using hard wood $100 \times 25 \text{mm}$ size 1st class seasoned country frame. Payment will be made only on the centerline measurement. The rate shall include the cost of providing skirting of $100 \text{mm}$ wide lined with $1.0 \text{mm}$ thk laminate and providing & fixing a border at top of $100 \text{mm}$ wide lined with $1.0 \text{mm}$ thk laminate				
3.2	comlpete. RUNNING COUNTER	Rft.	9.00		
	Providing and fixing staff counter/SWO in split-levels @ 2'-6" (750 mm) & 3'1" with 2'-6" (750 mm) & 9" wide each respectively. Upper levels having surfaces shall be finished with 1.0mm thick laminate of approved shade. Lower tier shall be made of 19mm thick ply wood and finished in 1.5mm thick laminate. Working top having steam beech wood edging of size 1 ½" x 1". Vertical face shall have 19 mm thick commercial ply over pine wood framework as per requirement of design. All exposed edges of ply wood sealed with Steam beech wood beading of size ¼" x ¾". All exposed surfaces shall be finished with 1.0mm thick laminate of approved shade.	- 5.5 65			
	The item includes Chest of drawers (size 1'-4" x 2'-0" x 2'-5") made of 19mm thick commercial ply wood having One drawers at top and a storage cabinet below having shutters of 19mm thick ply wood finished with 1.0mm thick Laminate on all sides. 1 no. prefabricated metal computer key board tray including drawer slides 12.5" x 22" tray with 14" telescopic slides including L – brackets for securing to the table top for each seat. All beading and exposed wood shall be melamine polished and non-laminate surface to be enamel painted. Item includes 1'-3" high 12mm thick toughned glass above upper tier and readymade metal powder coated CPU trolley, grommet, foot rest for each seat. All complete as per approval and instructions of the Architect / employer.The rate also include providing and fixing painting a foot rest using hard wood 100 x 25mm size 1st class seasoned country frame. Payment will be made only on the centerline measurement.				
	The rate shall include the cost of providing skirting of 100mm wide lined with 1.0mm thk laminate and providing & fixing a border at top of 100mm wide lined with 1.0mm thk laminate comlpete.				
4.1	TABLE & FURNITURE  MANAGER TABLE ( Size:- 6'-0" x 2'-6") ht. 2'-6"	Nos	1.00		
	Providing and fixing tables made out of 19 mm thick commercial ply over hard wood frame work finished with 1.5mm thick laminate of approved shade. Top having steam beech wood edging of size 2" x 1 ¾". 10mm thick clear float glass with beveled edges shall be provided on the finished to 19mm thk Comm.ply wood of approved make cladded with 1mm thk. laminate( color with vertical grain) as per design in all visible areas. All the exposed edges to be covered with wooden steam beech lippings and mouldings duly malamine polish. The drawers to be made out of 19mm thk ply wood with 1.0 mm laminate finish in the front, and bottom to be made out of 6mm plywood and it should play in drawer sliding telescopic channels. The inside of the drawer to be duly paint & Table back side wil be 1mm laminate. A leg rest to be provided duly polished made out of 3"x2" Wooden Section.	1103	1.00		

S.NO.	DESCRIPTION	UNIT	QTY.	RATE	AMOUNT
	A shutter to be made by 19mm ply wood cladded with 1.0mm laminate. The necessary locks handles to be provided in each drawers and shutters. 3" x 1/2" wooden skiriting to be provided in all visible areas duly polished. The necessary wire managers (SS) to be provided on the tables and provision for lights to be kept if required in the front of the table. All the exposed areas to be duly malamine polished The work to be completed as per design and approval of the Bank. The table should have key board tray and CPU Trolly to be Modular. All as per the design and instructions Bank.				
5	STORAGE & SIDE UNIT				
5.1	Side and Back Unit				
	Providing and fixing Side Unit/ Back unit 400 mm depth made out of 19mm ply wood finished with 1.0mm laminate in all exposed areas and top shall be 1.5 mm thick . The drawers to be made out of 19mm commercial plywood and cladded with 1.0mm laminate and bottom made out of 6mm comm ply duly painted in matching tone and it should play on drawer sliding channels . The shutters to be made out of 19mm commercial ply wood and should play on drawer sliding castors on powder coated channels. The necessary locks , handles, etc to be provided . 3" x1/2 wooden skirting to be provided duly polished as per matching tone all along the visible areas . Inside of the unit to be enamel painted in matching tone . All the exposed edges of the boards/ply woods to be coverd with woden lippings/mouldings duly polished all complete. The work to be completed as per approval and specification of the Architect.	NO	1.00		
5.2	4.5 feet height Storage	Sq.Ft.	30.00		
	Providing and fixing Full /Low height Cabiner400mm deep made out of 19mm thk plywood finished with 1.0mm laminate in all exposed areas. The Shutter to be made out of 19mm ply wood in the front cladded with 1.0mm laminate( color, vertical grain) . and bottom made out of 6mm plywood duly painted in matching tone and shelves 19mm thk comm ply wood to fixed inside storage. The shutters to be made out of 19mm ply wood . The necessary locks , handles, etc to be provided . $3^{\prime\prime}$ x1/2 wooden skiritng to be provided duly polished as per matching tone all along the visible areas . Inside of the unit to be enamel paint finish . All the exposed edeges of the boards/plywoods to be coverd with wooden lippings/mouldings duly polished all complete.All as per the design and instructions Bank.				
6	OTHER MISCELLANEOUS ITEMS				
6.1	PIN UP / NOTICE BOARD  Providing and fixing soft board with necessary framework with 12mm BWR plywood on top 12 jolly board to be fixed finished with fabric @Rs80 , with necessary mouldings duly polished along the periferi. All as per the design and instructions Bank.	NO	1.00		
6.2	WRITING LEDGER & Cheque & sugestion box	NO	1.00		
	Providing and fixing writing ledge as per design minium 5 ft length made out 19mm comm. board with necessary grove patterns with 1.0mm laminate. 10mm thk machine polished glass to be provided on top of the writing ledge. Small boxes to be made out of 12mm comm. ply to be made on top of the writing ledge finished with 1.0 mm laminate, inside enamel painted and rate should be included providing fixing of sugestion box & Cheque deposit box as per approval of bank. The work to be completed as per design and approval of the architect.				
6.3	Main Electrical Panel Cabinet				
	Providing and fixing of DB Shuttering formed of 12mm thk plywood wood on 12mm thick Gypsum board (fire Proof) with finsih as per Item no 1 for inside and out side shutters finished with laminate on outer surface with SS (4Nos) louvre perforation and necessary hardware,hinges etc complete as per details. All as per the design and instructions Bank.	Sq.Ft.	45.00		
6.4	Shutter boxing for ROLLING SHUTTER  P & F shutter boxing made of 19 m.m. phenol bonded ply IS 303 grade including hatch fir pulling down & up the rolling shutter. The box to be laminated with aluminium composite panel of 3.0 m.m. completed to the satisfaction of architect. Front surface will be taken for measurement only.	Sq.Ft.	50.00		
6.5	7 feet ht column panelling Fabricating and fixing wall/column paneling, the framing shall made out of aluminium hollow section of 65mm x 37mm size 1.5mm thick of JINDAL / INDAL at spacing not exceeding 600mm bothways (horizontal and vertical). Paneling framework to be secured to wall surface/column surface. Paneling framework to be clad on one side with 9mm thick ply finished with 1.0mm thk laminate including skirting of 100mm high & 12mm x 12mm groove at skirting level. All as per the design and instructions Bank.	Sq.Ft.	35.00		
	GRAND TOTAL FOR FURNISHING (A)				
	* GST EXTRA AS APPLICABLE				

## Architects, Interiors . Estimators & Designers.

L-2/554-, Vineet Khand, Gomti Nagar, Lucknow.
Phone. 9582218092
E-Mail: mohitg.gupta2783@gmail.com

BILL OF QUANTITY FOR ELECTRICAL WORKS FOR REFURNSHING OF BARODA UP GRAMIN BANK BRANCH AT CHURRA SHAKATPUR,PILBHIT(UP)								
S.No		Unit	Qty.	Rate	Amount			
1	A - Light, Fan, 16amp/6 amp points Light, Fan & 6 A switch points: S/F of light, fan & exhaust fan points controlled thru Anchor make Roma type switch(Modular). It shall have 3nos.1.0sq.mm stranded Cu. Wire in 19mm M S conduit pipe heavy duty 16swg concealed in wall/ floor/ panelling/ partitions or above false ceiling as per requirement. The work shall also include for cutting chase for conduits and moulded boxes, if required, in the wall/ floor (Without damaging the building/wall) along with clamping the conduit at every 450mm interval & finally finishing the surface & matching the same with the existing surface. The rate should include the cost of all materials, labour, T&P, taxes & levies, scaffolding, shifting of furniture, carting away the debris and cleaning the floor etc. The job shall be complete & to the entire satisfaction of the Bank.	Point	27					
2	6 A switch & socket points: S/F of 6A switch points with an additional indicator & 6Amp 5 pin socket. Anchor make Roma Type switch & socket(Modular). The connections shall be made with 3nos. 1.0sq.mm stranded Cu. Wire (Phase, Neutral & earth). The rate should include the cost of all materials, labour, T&P, taxes & levies, scaffolding, shifting of furniture, carting away the debris and cleaning the floor etc.The job shall be complete & to the entire satisfaction of the Bank.	Point	4					
3	Circuit Wiring ( Light, fan, 6Amps Switch points): Supply & laying of circuit wiring for light, Fan & 6 Amp. Switch points with 3nos. 1.5sq.mm Cu stranded wires laid in 19mm M S conduit pipe heavy duty 16swg concealed in wall/floor/panelling/partitions or above false ceiling as per requirement. The work shall also include for cutting chase for conduits and moulded boxes, if required, in the wall/floor (Without damaging the building/wall) along with clamping the conduit at every 450mm interval & finally finishing the surface & matching the same with the existing surface. The rate should include the cost of all materials, labour, T&P, taxes & levies, scaffolding, shifting of furniture, carting away the debris and cleaning the floor etc. The job shall be complete & to the entire satisfaction of the Bank.	m	110					
4	Circuit Wiring (6/16Amps power Points): S/F of circuit wiring for 6/16 Amp. Switch points with 2nos. 3.5sq.mm Cu wire & 1no. 1.5sq.mm earth wire laid in 19mm M S conduit pipe heavy duty 16swg concealed in wall/ floor/ panelling/ partitions or above false ceiling as per requirement. The work shall also include for cutting chase for conduits and moulded boxes, if required, in the wall/ floor (Without damaging the building/wall) along with clamping the conduit at every 450mm interval & finally finishing the surface & matching the same with the existing surface. The rate should include the cost of all materials, labour, T&P, taxes & levies, scaffolding, shifting of furniture, carting away the debris and cleaning the floor etc. The job shall be complete & to the entire satisfaction of the Bank. (5ckts -2 clerk counter, 2 officer, 1 cash cabins, 1 water cooler)	m	25					

5	6/16Amp. Switch Sockets: S/Fof 6/16A Anchor (Modular)switch socket for power points. The connection shall be made with 2x.5sq.mm Cu stranded wire (For phase & neutral) and 1x2.0sq.mm Cu stranded wire for earth. The work shall also include for cutting chase for conduits if required, in the wall/ floor (Without damaging the building/wall) & matching the same with the existing surface. The rate should include the cost of all materials, labour, T&P, taxes & levies, scaffolding, shifting of furniture, carting away the debris and cleaning the floor etc. The job shall be complete & to the entire satisfaction of the Bank.	Each	4	
	C - UPS			
1	S/laying of 4 core 10 sq.mm PVC armoured Aluminium conductor cable from main Panel to 4way TPN Db in the UPS room to be laid in 25/32mm heavy duty PVC conduit/ pipe & run on surface or concealed in wall/ floor/ flase ceiling. (Finolex/Skytone/ Cable corpn.)	m	15	
2	Supply & fixing flush type Single door IP20 4way TPN distribution board for regulating UPS supply complete with 63A TP MCB as incomer & 2nos. 32A DP MCB as outgoings (Assumed 2nos. 5Kva UPS - one Hot & one Sb.)	Each	1	
3	Supply & laying of incoming & outgoing wiring to & from UPS with 2x 4.0sq.mm + 1x 1.5sq.mm (earthing) stranded Cu. wire conductor (Finolex/Anchor/Skytone) to be laid in 20/25 mm flexible PVC pipe heavy duty to UPS incoming & from UPS outgoing to DP MCB in 16way SPN Db.	m	8	
4	Supply & fixing of 12way SPN Db flush type single door IP 20 - MDS/ Hagers/ Siemens complete as under	Each	1	
<u> </u>	Incoming - 32A DP MCB - 1Nos. 6Nos SP 6/10A MCB of 10ka rating (MDS/ Hagers/ Siemens/ ABB)			
5	Supply & fixing of 4nos. 6A switches & sockets (Modular)complete with computer point circuit wiring with 2x2.5sq.mm + 1x 1sq.mm stranded Cu. Single core Copper conductor (Finolex/Anchor/RPG) to be laid in 19mm M S conduit pipe heavy duty 16swg or 1" PVC casing caping vertical drops heavy duty laid & concealed in wall/ floor/ panelling/ partitions or above false ceiling as per requirement. 2 Nodes per circuit	Per Node	6	
	D - DISTRIBUTION MAINS			
1	S/F of 3 nos. 100Amps Kit kat set link type with heavy duty neutral link and making its connection from electronic meter c/w wooden board etc.	Set	1	
2	Supply & erection of 6way Electric panel made of 16 gauge M.S sheet with double coated painting consisting 3No (4x40)mm copper strips of suitable length for 200 Amp current rating with supply & erection of followings 1) 63Amp TPN switch 1No make HPI/Havells/standard with HRC fuses II) 63 Amp D.P change over switch 1No III)63A Rotary switch -1No IV)10 Amp SP MCB-6No v)Three phase indicator NOTE- Cost of conection of 3 Phase energy meter is incluiding in the job & All internal wiring in D.B Should be 10Sq mm wire.	Set	1	
3	Main cabling work from fuse Kit kats to Panel: Supply, laying, testing & commissioning of 4c x 16sq. mm XLPE insulated Alumium conductor armoured cables from 100A link type fuse kit kats to the incoming of the main Panel including effecting proper connections with lugs, The armouring should be connected at both ends properly with Panel body and TPN Db body. The cable should be laid on surface with proper clamps or laid & concealed in wall/ floor/ paneling/ false ceiling complete in all respect. The work also includes cutting chases for conduits in the wall/ floor (Without damaging the building) along with clamping the cable at every 450mm interval & finally finishing the surface & matching the same with the existing surface. The rate should include the cost of all materials, labour, T&P, taxes, levies, scaffolding, shifting of furniture, carting away the debris and cleaning the floor etc. The job shall be complete & to the entire satisfaction of the Bank/Architect.	m	5	
4	S/ laying of XLPE insulated armoured Al. Conductor cable including cost of lugs, cable glands etc.			

	2) All cable connections to be properly terminated thru lugs.			l	1
	checked throughly.				
	Note - 1) All electrical items body earthing connections to be made properly &				
	* GST EXTRA AS APPLICABLE			KS-	-
	Total Cost of works			Rs-	-
	chase cutting, mending good etc. as required complete with Supply & laying of 2pair 0.61mm dia. PVC insulated telephone cables through 19mm dia rigid PVC conduit of suitable diameter as directed by the consultant from telephone junction box to telephone socket outlet including interconnection mending good etc. as required complete in all respects.	Each	2		
9	Supply & fixing on wall/ furniture/ partition recessed type non modular telephone socket outlet (RJ-11) with mounting box & front plate complete with				
8	Supply & Fixing of Exhaust fresh air fan 300mm - Crompton Greaves/ Usha/ Khaitan/ Bajaj	Each	2		
5	Supplying & Fixing electronics regulator for Ceiling Fans.	Each	8		
4	Supplying & Fixing 1200mm dia Ceiling Fans usha Model Senator Max colour specified by the bank with all necessary fitting like U hook,Rod for hanging, length as/site required.	Each	8		
3	S/F of wall mounted fan 400mm sweep with switch &socket -Bajaj/ Crompton/Alsthom	Each	1		
2	S/F of angle holder for bulbs including cost of 15 w led lamp	Each	1		
1	G - SUPPLY & FIXING ITEMS  S/F 4ft 20w Led Tube light fitting - Phillips ,WIPRO make approved by Bank/ Architect	Each	19		
2	Supplying, laying & fixing of 10 sq mm. copper pvc insulated wire covered with GI pipes from earthing plate to main panel.if required beyond 10m	Per M.	20		
2	to be paid extra) in 32mm dia. G.I. Pipe upto switch board/Main Db, 300mm square CI frame with hinged cover, masonary housing, alternate layers of charcoal/coke & salt at least 150mm thick all around complete in all respects with guaranteed earth resistance to be ensured 1 Ohm in all cases. The 25x3mm Copper strip shall be terminated on a separate 6way earthlink for UPS. The connections for Panel earthing & earth bus in the panel should be taken from this earthlink. (1for power system &1 for UPS). The distance between two earthing pits to be 10ft or more.	Job	2		
1	F- EARTHING  S/burying of 600 x 600 x 3mm Cu. Plate Vertically for earthing, with its top at least 3m below GL complete with 20mm GI pipe & funnel for watering & one earthing lead of 25x3 mm Copper strip (Assumed length of 10m - beyond 10m				
,	conductor (Finolex/Anchor/Skytone) to be laid in 19mm M S conduit pipe heavy duty 16swg laid & concealed in wall/ floor/ panelling/ partitions or above false ceiling as per requirement. The rates should include the cost of all materials, labour, T&P, taxes & levies, scaffolding, shifting of furniture, carting away the debris and cleaning the floor etc. The job shall be complete & to the entire satisfaction of the Bank.	m	6		
7	Blanking Plates - 5nos.  Glow sign Board - Circuit wiring with 2x4sq.mm + 1x 2.5sq.mm stranded Cu.				
	B - 16/ 16A				
	Y - 16/ 16A				
	R - 16/16A				
	neutral to be directly connected to neutral bus  Outgoing				
	under - Siemens/ MDS/ Hagers Incomer - 63A TP MCB 10 KA Rating - (Siemens/ MDS/ Hagers/ Schnider)				
5	Supply, installtion, testing & commissioning of flush mounted 4way TPN distribution boards double door IP -42 for PP complete in all respects as	Each	1		

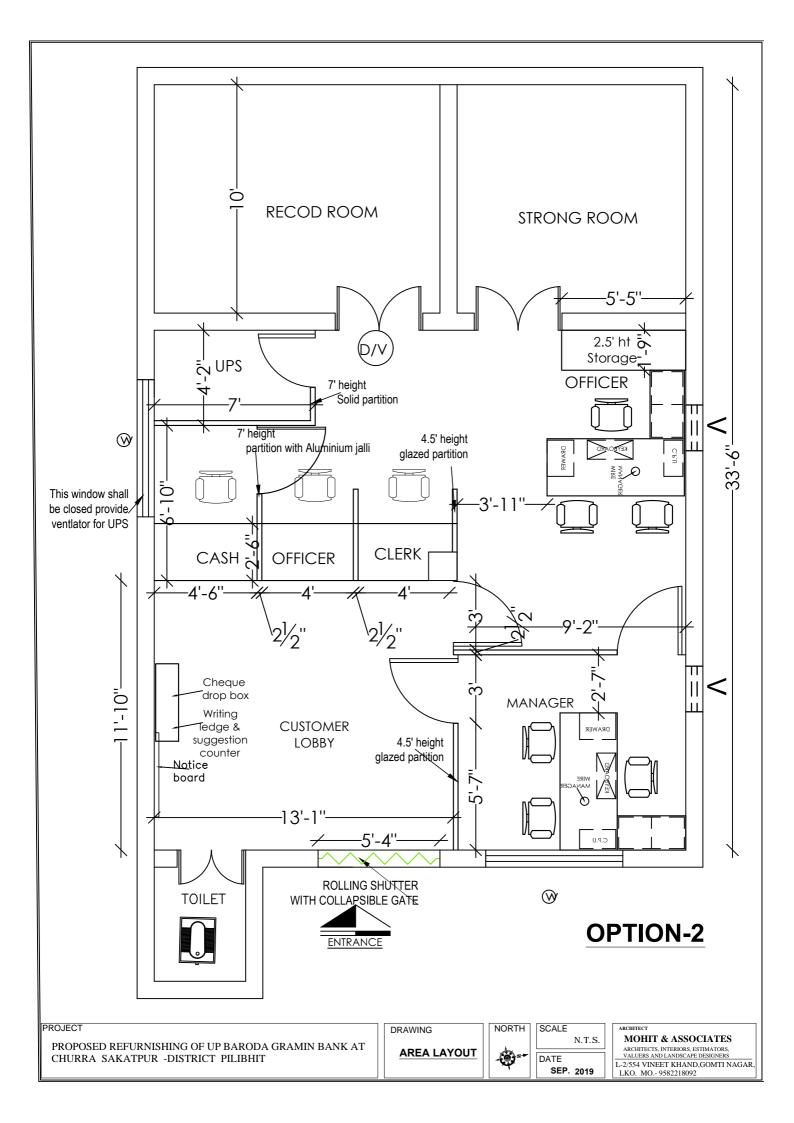
Architects, Interiors . Estimators & Designers.

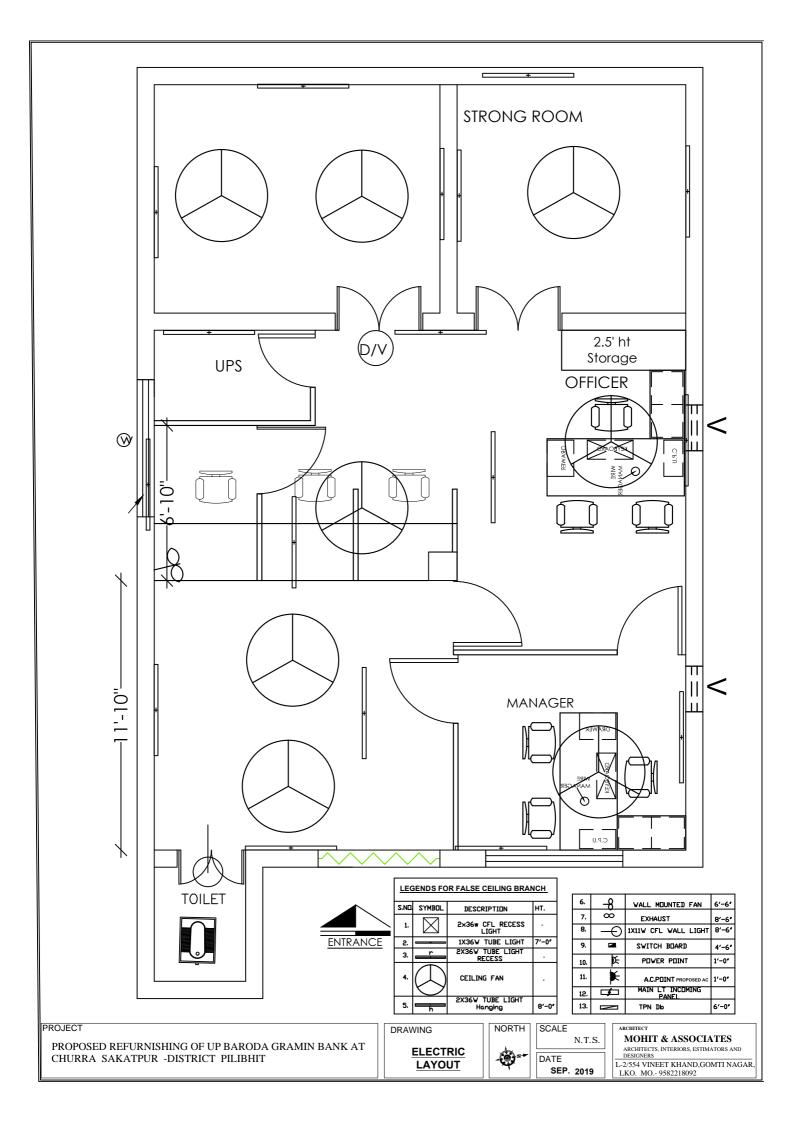
L-2/554-, Vineet Khand, Gomti Nagar, Lucknow. Phone. 9582218092

E-Mail: mohitg.gupta2783@gmail.com

# DETAILED SPECIFICATIONS & ESTIMATE OF BARODA UP GRAMIN BANK BRANCH AT CHURRA SHAKATPUR, PILBHIT (UP)

A	DATA CABLING WORK				
S.No.	DESCRIPTION	QTY	UNIT	RATE	TOTAL
		Ī		(In Rs)	(In Rs)
1	Supply & drawing of CAT-6 UTP 4pair network cable in suitable size heavy duty PVC conduit and conduct accessories (maximum 2runs of cable in 20mm PVC pipe. Maximum 4runs of cable in 25mm PVC pipe)				
1.01	CAT-6 4 Pair cable excluding the cost of pvc pipe	100	Mtr		
2	PVC CONDUIT LAYING Supply & laying of 20/25mm Heavy duty ISI PVC pipe with all necessary pvc accessories excluding the cost of circuit				
2.02	20mm ISI (H)	45	Mtr		
2.02	25mm ISI (H)	50	Mtr		
3	Supply & fixing of single modular I/O Box with face plate and connections	6	Nos		
4	Supply&Installation of 24 Port CAT 6 Switch	1	Nos		
5	Supply & fixing of 24port Patch panel. The rate inclusive of terminations and interconnections.	1	Nos		
6	Supply and fixing 9U rack of (APW or NETRECK) make with 5 power strip. The rack shall have ventilation fans & locking arrangements.	1	Nos		
7	Supply and providing patch chord with CAT 6 UTP 4pair cable min. 1m length.	6	Nos		
8	Supply and providing patch chord with CAT 6 UTP 4pair cable min. 2m length.	6	Nos		
	TOTAL			Rs	





Architects,Interiors .Estimators& Designers.

L-2/554-, Vineet Khand, Gomti Nagar,Lucknow.
Phone.9582218092
E-Mail: mohitg.gupta2783@gmail.com

#### SUMMARY FOR INTERIOR REFURNISHING WORK FOR BARODA UP GRAMIN BANK BRANCH AT VILL-KURRIYA.PILBHIT(UP)

S.NO	DESCRIPTION	AMOUNT (Rs.)
A	SCHEDULE - 'A' (FURNISHING WORK)	
В	SCHEDULE - 'B' ( ELECTRICAL WORK )	
С	SCHEDULE - 'C' ( DATA CABLING )	
	TOTAL SCHEDULE A+B+C=	
	IF ANY DISCOUNT	
	DISCOUNT AMOUNT	
	GRAND TOTAL	
	NOTE :- GST (WCT) TAX WILL BE EXTRA.	
	Contractor Signature & Seal	
	GST No:-	

	B.O.Q OF REFURNISHING WORK BARODA UP GRAMIN BANK BRANCH AT VI	LL-KUF	RRIYA,PIL	BHIT(UP	")
A	SCHEDULE - 'A' (FURNISHING WORK)				
S.NO.	DESCRIPTION	UNIT	QTY.	RATE	AMOUNT
1	PARTITIONS WORK				
1.1	FULL/ LOW HEIGHT SOLID PARTITION / DOOR /UPS Full ht. Solid Partition up to ceiling only WITH LOUVRE: Providing and fixing solid	Sq.Ft.	70.00		
	partition, the framing shall made out of aluminium hollow section of 65mm x				
	37mm size 1.5mm thick of JINDAL / INDAL as internal frame structure placed				
	horizontally & vertically at max distance of 2'-0" x 2'-0" center to center. Fixing 6				
	mm thick commercial ply on both sides with 1.0mm thick laminate on top of				
	approved shade with groove pattern as per instructions of Architect. The rate shall				
	include the cost of providing skirting of 100mm wide lined with 1mm thk laminate				
	and providing & fixing a border at top of 100mm wide lined with 1mm thk laminate				
	complete. Laminate Should be considered up to two or three color combination. The				
	edge beadings with steam beach wood should be finished with melamine polish if required, frame work above false ceiling done shall not be measured but contractor				
	may factor it while quoting there rates as measurment up to false ceiling lyl				
	may factor it while quoting there rates as measurment up to faise tening ivi				
	The rate inclusive of providing & fixing of required flush door of 37mm thick				
	approx. with 1.0mm th.laminate both side with steem beech wood chowkhat of size				
	75mm x 65mm approx and Item includes Heavy-duty SS ball bearing butt hinges				
	100 x 5.5 mm (4 Nos. per shutter) with screws etc. The shade of laminate finish to be				
	got approved from Bank All as per the design and instructions Bank.				
	Note :- For the purpose of payment partition shall be measured including the area of				
	door/door frames up to false ceiling heaight.				
	Framework shall be regidly secured to floor, bottom of slab & exisitng walls at 2'-0"				
4.0	c/c with dash fasteners.	0 Pt	00.00		
1.2	7' Height Glazed partition in Cash cabin Same as of Solid ht. partition, providing Aluminium grill jalli above 1'-0" / 3'-0" & up	Sq.Ft.	92.00		
	to 7'-0" fixed with steam beech wood beading of finished size 1 1/2" X 1" all along				
	the edge. All exposed woodwork to be mealamine polished. All as per the design and				
	instruction Bank.				
1.3	4.5' Height Semi Glazed Partition manager cabin / Counter	Sq.Ft.	120.00		
	Same as above but of Low height as per design including 10mm Toughened glass				
	with edges polished to be used. All other specs are same as of above, Edges of the				
	partition to be covered with 3" X 1.5" Steam beech wood duly melmine polished				
	moulding. 38mm thick flush door: wicket gate also shall be included for a measurement. All as per the design and insturction bank.				
1.4	Front Glazeing cash cabin	Sq.Ft.	23.00		
	Providing & fixing 10mm thick toughened clear float glass to shape for front side of				
	the cash counters including cutting the holes and providing & fixing TW beading				
	polished and tinted to approved shade. (including SWO/Chief Cashier front Glass).				
1.5	Aluminium grill on the ceiling of Cash cabin	Sq.Ft.	42.00		
2	DOOR & ACCESSORIES	0 -	04.00		
2.1	Main Entrance Door with Fixed Glazing  Droviding and fiving aluminium entrance doors with 12mm floatgless (2M frosted	Sq.Ft.	84.00		
	Providing and fixing aluminium entrance doors with 12mm floatglass (3M frosted sticker) as/design with top & bottom section of 45 by 90mm, 2mm thick section of				
	hindalco/indal anodized in approved colour with 25 micron anodizing along with SS				
	C shaped handles of kitch or equivalent make along with floor spring of				
	hemco/everite make. The item also includes door lock completed to the satisfaction				
	of the architect.				
	Supplying and fixing of Dorma/GEZE Dline / Hardwyn/Godrej or approved				
2.2	equivalent Door Closer for wooden door for Cashier .	Nos	1.00		
	Supplying and fixing of mortice door lock of hardwyn make HML-480 Lock Body 304				
2.3	Stainless Stell. (in BM Cabin , Store room 0. Cash cabin shall be Godrej Night latch.	Nos	1.00		
2.4	Supplying and fixing of door stopper SS Grade 304, HESSF-2C hardwyn make.	Nos	2.00		
3	WORKING COUNTER				
3.1	CASH COUNTERS	Rft.	6.00		

S.NO.	DESCRIPTION	UNIT	QTY.	RATE	AMOUNT
	Providing and fixing Chief Cash Counter in split-levels @ 2'-6" (height 750mm) & 18" (1140mm) with 2'-6" & 15" wide each respectively. Upper levels having shall be finished with 1.0mm thick laminate of approved shade and colour with approved adhesive to 19 mm thick commercial ply top. Edges of 18" wide counter shall be finished with 1.0mm thick laminate of approved shade and colour. Lower tier shall be made of 19 mm thick ply wood finished in 1.5mm thick laminate. Exposed edge having steam beech wood edging of size 1 ½" x 1". Vertical face shall have 19mm thick ply wood over pine wood framework as per requirement of design. All exposed surfaces shall be finished with 1.0mm thick laminate of approved shade and colour.				
	1 no. prefabricated metal computer key board tray including drawer slides $12.5^{\circ}$ x $22^{\circ}$ tray with $14^{\circ}$ telescopic slides including L – brackets for securing to the table top. Chest of drawers (size $1'.4''$ x $2'.0''$ x $2'.5''$ ) made of 19mm thick commercial ply wood having three drawers finished with 1.0mm thick Laminate on all sides. Each drawer shall have locking system and $6''$ long S.S. brushed finished handle, drawer slides etc. of approved make. All exposed edges of ply wood sealed with Steam beech wood beading of size $\frac{1}{4}''$ x $\frac{3}{4}''$ . All beading and exposed wood shall be melamine polished and non-laminate surface to be enamel painted. Item includes readymade metal powder coated CPU trolley, grommet, footrest for each seat. All complete as per approval and instructions of the Architect / employer. The rate also include providing and fixing painting a foot rest using hard wood $100$ x $25$ mm size 1st class seasoned country frame.				
	Payment will be made only on the centerline measurement. The rate shall include the cost of providing skirting of 100mm wide lined with 1.0mm thk laminate and providing & fixing a border at top of 100mm wide lined with 1.0mm thk laminate comlpete.				
3.2	RUNNING COUNTER	Rft.	9.80		
	Providing and fixing staff counter/SWO in split-levels @ 2'-6" (750 mm) & 3'1" with 2'-6" (750 mm) & 9" wide each respectively. Upper levels having surfaces shall be finished with 1.0mm thick laminate of approved shade. Lower tier shall be made of 19mm thick ply wood and finished in 1.5mm thick laminate. Working top having steam beech wood edging of size 1 ½" x 1". Vertical face shall have 19 mm thick commercial ply over pine wood framework as per requirement of design. All exposed edges of ply wood sealed with Steam beech wood beading of size ½" x ¾". All exposed surfaces shall be finished with 1.0mm thick laminate of approved shade.				
	The item includes Chest of drawers (size 1'-4" x 2'-0" x 2'-5") made of 19mm thick commercial ply wood having One drawers at top and a storage cabinet below having shutters of 19mm thick ply wood finished with 1.0mm thick Laminate on all sides. 1 no. prefabricated metal computer key board tray including drawer slides 12.5" x 22" tray with 14" telescopic slides including L – brackets for securing to the table top for each seat. All beading and exposed wood shall be melamine polished and non-laminate surface to be enamel painted. Item includes 1'-3" high 12mm thick toughned glass above upper tier and readymade metal powder coated CPU trolley, grommet, foot rest for each seat. All complete as per approval and instructions of the Architect / employer.The rate also include providing and fixing painting a foot rest using hard wood 100 x 25mm size 1st class seasoned country frame. Payment will be made only on the centerline measurement.				
	The rate shall include the cost of providing skirting of 100mm wide lined with 1.0mm thk laminate and providing & fixing a border at top of 100mm wide lined with 1.0mm thk laminate comlpete.				
4.1	TABLE & FURNITURE  MANAGER TABLE ( Size:- 6'-0" x 2'-6") ht. 2'-6"	Nos	1.00		
4.1	Providing and fixing tables made out of 19 mm thick commercial ply over hard wood frame work finished with 1.5mm thick laminate of approved shade. Top having steam beech wood edging of size 2" x 1 ¾". 10mm thick clear float glass with beveled edges shall be provided on the finished to 19mm thk Comm.ply wood of approved make cladded with 1mm thk. laminate( color with vertical grain) as per design in all visible areas. All the exposed edges to be covered with wooden steam beech lippings and mouldings duly malamine polish. The drawers to be made out of 19mm thk ply wood with 1.0 mm laminate finish in the front, and bottom to be made out of 6mm plywood and it should play in drawer sliding telescopic channels. The inside of the drawer to be duly paint & Table back side wil be 1mm laminate. A leg rest to be provided duly polished made out of 3"x2" Wooden Section.	INOS	1.00		

S.NO.	DESCRIPTION	UNIT	QTY.	RATE	AMOUNT
	A shutter to be made by 19mm ply wood cladded with 1.0mm laminate . The necessary locks handles to be provided in each drawers and shutters. 3" x 1/2" wooden skiritng to be provided in all visible areas duly polished. The necessary wire managers (SS) to be provided on the tables and provision for lights to be kept if required in the front of the table. All the exposed areas to be duly malamine polished The work to be completed as per design and approval of the Bank. The table should have key board tray and CPU Trolly to be Modular. All as per the design and instructions Bank.				
4.2	Officer TABLE ( Size:- 6'-0" x 2'-6") ht. 2'-6" without glass top	Nos	1.00		
5 5.1	STORAGE & SIDE UNIT Side and Back Unit				
5.1	Providing and fixing Side Unit/ Back unit 400 mm depth made out of 19mm ply wood finished with 1.0mm laminate in all exposed areas and top shall be 1.5 mm thick . The drawers to be made out of 19mm commercial plywood and cladded with 1.0mm laminate and bottom made out of 6mm comm ply duly painted in matching tone and it should play on drawer sliding channels . The shutters to be made out of 19mm commercial ply wood and should play on drawer sliding castors on powder coated channels. The necessary locks , handles, etc to be provided . 3" x1/2 wooden skirting to be provided duly polished as per matching tone all along the visible areas . Inside of the unit to be enamel painted in matching tone . All the exposed edges of the boards/ply woods to be coverd with woden lippings/mouldings duly polished all complete. The work to be completed as per approval and specification of the Architect.	NO	2.00		
5.2	7 feet height Storage Providing and fixing Full /Low height Cabiner400mm deep made out of 19mm thk	Sq.Ft.	112.00		
	plywood finished with 1.0mm laminate in all exposed areas. The Shutter to be made out of 19mm ply wood in the front cladded with 1.0mm laminate( color, vertical grain) . and bottom made out of 6mm plywood duly painted in matching tone and shelves 19mm thk comm ply wood to fixed inside storage. The shutters to be made out of 19mm ply wood . The necessary locks, handles, etc to be provided . 3" x1/2 wooden skiriting to be provided duly polished as per matching tone all along the visible areas . Inside of the unit to be enamel paint finish . All the exposed edeges of the boards/plywoods to be coverd with wooden lippings/mouldings duly polished all complete. All as per the design and instructions Bank.				
6	OTHER MISCELLANEOUS ITEMS				
6.1	PIN UP / NOTICE BOARD  Providing and fixing soft board with necessary framework with 12mm BWR plywood on top 12 jolly board to be fixed finished with fabric @Rs80, with necessary mouldings duly polished along the periferi. All as per the design and instructions Bank.	NO	1.00		
6.2	WRITING LEDGER & Cheque & sugestion box	NO	1.00		
	Providing and fixing writing ledge as per design minium 5 ft length made out 19mm comm. board with necessary grove patterns with 1.0mm laminate. 10mm thk machine polished glass to be provided on top of the writing ledge. Small boxes to be made out of 12mm comm. ply to be made on top of the writing ledge finished with 1.0 mm laminate, inside enamel painted and rate should be included providing fixing of sugestion box & Cheque deposit box as per approval of bank .The work to be completed as per design and approval of the architect.				
6.3	Main Electrical Panel Cabinet				
	Providing and fixing of DB Shuttering formed of 12mm thk plywood wood on 12mm thick Gypsum board (fire Proof) with finsih as per Item no 1 for inside and out side shutters finished with laminate on outer surface with SS (4Nos) louvre perforation and necessary hardware,hinges etc complete as per details. All as per the design and instructions Bank.	Sq.Ft.	45.00		
6.4	Shutter boxing for ROLLING SHUTTER  P & F shutter boxing made of 19 m.m. phenol bonded ply IS 303 grade including hatch fir pulling down & up the rolling shutter. The box to be laminated with aluminium composite panel of 3.0 m.m. completed to the satisfaction of architect. Front surface will be taken for measurement only.	Sq.Ft.	50.00		
	GRAND TOTAL FOR FURNISHING  * GST EXTRA AS APPLICABLE				
	GOT PUTTING UP UT I PROUDER				

 ${\bf Architects,} {\bf Interiors}. {\bf Estimators} \&$ Designers.

L-2/554-, Vineet Khand, Gomti Nagar, Lucknow.
Phone. 9582218092
E-Mail: mohitg.gupta2783@gmail.com

## BILL OF QUANTITY FOR ELECTRICAL WORKS FOR REFURNSHING OF BARODA UP GRAMIN BANK BRANCH AT VILL-KURRIYA PILBHIT(UP)

<u> </u>	FOR REFURNSHING OF BARODA UP GRAMIN BANK BRANCH AT VILL-KURRIYA,PILBHIT(UP)								
S.No		Unit	Qty.	Rate	Amount				
1	A - Light, Fan, 16amp/6 amp points Light, Fan & 6 A switch points: S/F of light, fan & exhaust fan points controlled thru Anchor make Roma type switch(Modular). It shall have 3nos.1.0sq.mm stranded Cu. Wire in 19mm M S conduit pipe heavy duty 16swg concealed in wall/ floor/ panelling/ partitions or above false ceiling as per requirement. The work shall also include for cutting chase for conduits and moulded boxes, if required, in the wall/ floor (Without damaging the building/wall) along with clamping the conduit at every 450mm interval & finally finishing the surface & matching the same with the existing surface. The rate should include the cost of all materials, labour, T&P, taxes & levies, scaffolding, shifting of furniture, carting away the debris and cleaning the floor etc. The job shall be complete & to the entire satisfaction of the Bank.	Point	24						
2	6 A switch & socket points: S/F of 6A switch points with an additional indicator & 6Amp 5 pin socket. Anchor make Roma Type switch & socket(Modular). The connections shall be made with 3nos. 1.0sq.mm stranded Cu. Wire (Phase, Neutral & earth). The rate should include the cost of all materials, labour, T&P, taxes & levies, scaffolding, shifting of furniture, carting away the debris and cleaning the floor etc.The job shall be complete & to the entire satisfaction of the Bank.	Point	4						
3	Circuit Wiring ( Light, fan, 6Amps Switch points): Supply & laying of circuit wiring for light, Fan & 6 Amp. Switch points with 3nos. 1.5sq.mm Cu stranded wires laid in 19mm M S conduit pipe heavy duty 16swg concealed in wall/floor/panelling/partitions or above false ceiling as per requirement. The work shall also include for cutting chase for conduits and moulded boxes, if required, in the wall/floor (Without damaging the building/wall) along with clamping the conduit at every 450mm interval & finally finishing the surface & matching the same with the existing surface. The rate should include the cost of all materials, labour, T&P, taxes & levies, scaffolding, shifting of furniture, carting away the debris and cleaning the floor etc. The job shall be complete & to the entire satisfaction of the Bank.	m	110						
4	Circuit Wiring (6/16Amps power Points): S/F of circuit wiring for 6/16 Amp. Switch points with 2nos. 3.5sq.mm Cu wire & 1no. 1.5sq.mm earth wire laid in 19mm M S conduit pipe heavy duty 16swg concealed in wall/ floor/ panelling/ partitions or above false ceiling as per requirement. The work shall also include for cutting chase for conduits and moulded boxes, if required, in the wall/ floor (Without damaging the building/wall) along with clamping the conduit at every 450mm interval & finally finishing the surface & matching the same with the existing surface. The rate should include the cost of all materials, labour, T&P, taxes & levies, scaffolding, shifting of furniture, carting away the debris and cleaning the floor etc. The job shall be complete & to the entire satisfaction of the Bank. (5ckts -2 clerk counter, 2 officer, 1 cash cabins, 1 water cooler)	m	25						

5	6/16Amp. Switch Sockets: S/Fof 6/16A Anchor (Modular)switch socket for power points. The connection shall be made with 2x.5sq.mm Cu stranded wire (For phase & neutral) and 1x2.0sq.mm Cu stranded wire for earth. The work shall also include for cutting chase for conduits if required, in the wall/ floor (Without damaging the building/wall) & matching the same with the existing surface. The rate should include the cost of all materials, labour, T&P, taxes & levies, scaffolding, shifting of furniture, carting away the debris and cleaning the floor etc. The job shall be complete & to the entire satisfaction of the Bank.	Each	4	
	C - UPS			
1	S/laying of 4 core 10 sq.mm PVC armoured Aluminium conductor cable from main Panel to 4way TPN Db in the UPS room to be laid in 25/32mm heavy duty PVC conduit/ pipe & run on surface or concealed in wall/ floor/ flase ceiling. (Finolex/Skytone/ Cable corpn.)	m	15	
2	Supply & fixing flush type Single door IP20 4way TPN distribution board for regulating UPS supply complete with 63A TP MCB as incomer & 2nos. 32A DP MCB as outgoings (Assumed 2nos. 5Kva UPS - one Hot & one Sb.)	Each	1	
3	Supply & laying of incoming & outgoing wiring to & from UPS with 2x 4.0sq.mm + 1x 1.5sq.mm (earthing) stranded Cu. wire conductor (Finolex/Anchor/Skytone) to be laid in 20/25 mm flexible PVC pipe heavy duty to UPS incoming & from UPS outgoing to DP MCB in 16way SPN Db.	m	8	
4	Supply & fixing of 12way SPN Db flush type single door IP 20 - MDS/ Hagers/ Siemens complete as under	Each	1	
<u> </u>	Incoming - 32A DP MCB - 1Nos.  6Nos SP 6/10A MCB of 10kg rating (MDS/ Hagars/ Sigmans/ ABB)			
5	6Nos SP 6/10A MCB of 10ka rating (MDS/ Hagers/ Siemens/ ABB) Supply & fixing of 4nos. 6A switches & sockets (Modular)complete with			
3	computer point circuit wiring with 2x2.5sq.mm + 1x 1sq.mm stranded Cu. Single core Copper conductor (Finolex/Anchor/RPG) to be laid in 19mm M S conduit pipe heavy duty 16swg or 1" PVC casing caping vertical drops heavy duty laid & concealed in wall/ floor/ panelling/ partitions or above false ceiling as per requirement. 2 Nodes per circuit	Per Node	7	
	D - DISTRIBUTION MAINS			
1	S/F of 3 nos. 100Amps Kit kat set link type with heavy duty neutral link and making its connection from electronic meter c/w wooden board etc.	Set	1	
2	Supply & erection of 6way Electric panel made of 16 gauge M.S sheet with double coated painting consisting 3No (4x40)mm copper strips of suitable length for 200 Amp current rating with supply & erection of followings 1) 63Amp TPN switch 1No make HPI/Havells/standard with HRC fuses II) 63 Amp D.P change over switch 1No III)63A Rotary switch -1No IV)10 Amp SP MCB-6No v)Three phase indicator NOTE- Cost of conection of 3 Phase energy meter is incluiding in the job & All internal wiring in D.B Should be 10Sq mm wire.	Set	1	
3	Main cabling work from fuse Kit kats to Panel: Supply, laying, testing & commissioning of 4c x 16sq. mm XLPE insulated Alumium conductor armoured cables from 100A link type fuse kit kats to the incoming of the main Panel including effecting proper connections with lugs, The armouring should be connected at both ends properly with Panel body and TPN Db body. The cable should be laid on surface with proper clamps or laid & concealed in wall/ floor/ paneling/ false ceiling complete in all respect. The work also includes cutting chases for conduits in the wall/ floor (Without damaging the building) along with clamping the cable at every 450mm interval & finally finishing the surface & matching the same with the existing surface. The rate should include the cost of all materials, labour, T&P, taxes, levies, scaffolding, shifting of furniture, carting away the debris and cleaning the floor etc.The job shall be complete & to the entire satisfaction of the Bank/Architect.	m	5	
4	S/ laying of XLPE insulated armoured Al. Conductor cable including cost of lugs, cable glands etc.			

	4c x 10sq.mm for 4way TPN Db for PP Db	m	10		
5	Supply, installtion, testing & commissioning of flush mounted 4way TPN distribution boards double door IP -42 for PP complete in all respects as	Each	1		
	under - Siemens/ MDS/ Hagers				
	Incomer - 63A TP MCB 10 KA Rating - (Siemens/ MDS/ Hagers/ Schnider)				
	neutral to be directly connected to neutral bus				
	Outgoing				
	R - 16/ 16/16A				
	Y - 16/ 16A				
	B - 16/ 16A				
	Blanking Plates - 5nos.				
7	Glow sign Board - Circuit wiring with 2x4sq.mm + 1x 2.5sq.mm stranded Cu. conductor (Finolex/Anchor/Skytone) to be laid in 19mm M S conduit pipe heavy duty 16swg laid & concealed in wall/ floor/ panelling/ partitions or above false ceiling as per requirement. The rates should include the cost of all materials, labour, T&P, taxes & levies, scaffolding, shifting of furniture, carting away the debris and cleaning the floor etc.The job shall be complete & to the entire satisfaction of the Bank.	m	6		
	F- EARTHING				
1	S/burying of 600 x 600 x 3mm Cu. Plate Vertically for earthing, with its top at least 3m below GL complete with 20mm GI pipe & funnel for watering & one earthing lead of 25x3 mm Copper strip (Assumed length of 10m - beyond 10m to be paid extra) in 32mm dia. G.I. Pipe upto switch board/Main Db, 300mm square CI frame with hinged cover, masonary housing, alternate layers of charcoal/coke & salt at least 150mm thick all around complete in all respects with guaranteed earth resistance to be ensured 1 Ohm in all cases. The 25x3mm Copper strip shall be terminated on a separate 6way earthlink for UPS. The connections for Panel earthing & earth bus in the panel should be taken from this earthlink. (1for power system &1 for UPS). The distance between two earthing pits to be 10ft or more.	Job	1		
2	Supplying, laying & fixing of 10 sq mm. copper pvc insulated wire covered with GI pipes from earthing plate to main panel.if required beyond 10m	Per M.	20		
	G - SUPPLY & FIXING ITEMS				
1	S/F 4ft 20w Led Tube light fitting - Phillips ,WIPRO make approved by Bank/	Each	16		
_	Architect				
2	S/F of angle holder for bulbs including cost of 15 w led lamp	Each	0		-
3	S/F of wall mounted fan 400mm sweep with switch &socket -Bajaj/ Crompton/ Alsthom	Each	1		
4	Supplying & Fixing 1200mm dia Ceiling Fans usha Model Senator Max colour specified by the bank with all necessary fitting like U hook,Rod for hanging, length as/site required.	Each	8		
5	Supplying & Fixing electronics regulator for Ceiling Fans.	Each	8		
8	Supply & Fixing of Exhaust fresh air fan 300mm - Crompton Greaves/ Usha/ Khaitan/ Bajaj	Each	1		
	Total Cost of works			Rs-	-
	* GST EXTRA AS APPLICABLE				
	Note - 1) All electrical items body earthing connections to be made properly & checked throughly.				
	All cable connections to be properly terminated thru lugs.				

Architects, Interiors . Estimators & Designers.

L-2/554-, Vineet Khand, Gomti Nagar, Lucknow. Phone. 9582218092

E-Mail: mohitg.gupta2783@gmail.com

### TENDER OF BARODA UP GRAMIN BANK BRANCH AT VILL-KURRIYA, PILBHIT (UP)

A	DATA CABLING WORK				
S.No.	DESCRIPTION	QTY	UNIT	RATE	TOTAL
				(In Rs)	(In Rs)
1	Supply & drawing of CAT-6 UTP 4pair network cable in suitable size heavy duty PVC conduit and conduct accessories (maximum 2runs of cable in 20mm PVC pipe. Maximum 4runs of cable in 25mm PVC pipe)				
1.01	CAT-6 4 Pair cable excluding the cost of pvc pipe	100	Mtr		
2	PVC CONDUIT LAYING Supply & laying of 20/25mm Heavy duty ISI PVC pipe with all necessary pvc accessories excluding the cost of circuit				
2.02	20mm ISI (H)	45	Mtr		
2.02	25mm ISI (H)	50	Mtr		
3	Supply & fixing of single modular I/O Box with face plate and connections	7	Nos		
4	Supply&Installation of 24 Port CAT 6 Switch	1	Nos		
5	Supply & fixing of 24port Patch panel. The rate inclusive of terminations and interconnections.	1	Nos		
6	Supply and fixing 9U rack of (APW or NETRECK) make with 5 power strip. The rack shall have ventilation fans & locking arrangements.	1	Nos		
7	Supply and providing patch chord with CAT 6 UTP 4pair cable min. 1m length.	7	Nos		
8	Supply and providing patch chord with CAT 6 UTP 4pair cable min. 2m length.	7	Nos		
	TOTAL			Rs	

